

METHODOLOGY REPORT

Texas School Survey of Drug and Alcohol Use Methodology Report 2016

For the Texas Health and Human Services Commission (formerly, Texas Department of State Health Services)

Prepared by Miner P. Marchbanks III Shannon Peairson Colin Baker Stacy Rhodes

Public Policy Research Institute Texas A&M University College Station, TX 77843-4476

Table of Contents

INTRODUCTION	1
SURVEY INSTRUMENT	2
SURVEY CONTENT	3
SURVEY SAMPLE	4
SELECTION OF CAMPUSES Soliciting Campus Participation Selection of Classrooms within Campuses	5
SURVEY ADMINISTRATION PROCEDURES	7
DATA ENTRY AND ANALYSES	8
Exaggerated Responses Unreported Grade Levels	
QUALITY CONTROL MEASURES 1	.0
WEIGHTS, STANDARD ERRORS, AND CONFIDENCE INTERVALS 1	1
CONCLUSION 1	2
APPENDIX A - SURVEY INSTRUMENTS A-	-1
APPENDIX B - CLASSROOM SELECTION GUIDELINES B-	·1
APPENDIX C - SCHOOL SURVEY ADMINISTRATION C-	-1
APPENDIX D - COMPUTATION OF SAMPLE WEIGHTS D-	-1

Introduction

The Public Policy Research Institute (PPRI), in conjunction with the Texas Health and Human Services Commission (HHSC) conducted the fifteenth statewide survey of drug and alcohol use among Texas public school students in the spring of 2016. Originally implemented in 1988 as a component of a larger survey assessing substance use among the state's general population, the school survey has since become an ongoing, independent project. District surveys are offered every year with a statewide survey conducted every two years. The 2016 effort provides follow-up data reflecting changes over the past twenty-six years in grades seven through twelve.

The *Texas School Survey* project has two primary objectives. First, it serves to inform state and local policy-makers about the extent and nature of youth substance use in Texas public schools. Second, the statewide survey provides a standard of comparison for districts conducting local assessments of drug and alcohol use.

The purpose of this document is to describe the methodology used to administer the 2016 Texas School Survey of Drug and Alcohol Use. Following a brief introduction to the survey instrument itself, attention is focused on sample selection and survey administration procedures. Next, methods for data processing and quality control are described and the report concludes with a review of standard error estimates.

Survey Instrument

Since its inception in 1988, the *Texas School Survey of Drug and Alcohol Use* has received slight revisions throughout the years for purposes of incorporating new drugs or other relevant topics to measure alcohol and drug use trends among youth. However, major revisions rarely occur and typically result from the need to reduce survey administration time in schools. The last major revision occurred in 1998 where similar questions assessing substance use prevalence rates were grouped together in a matrix format to reduce survey administration time. Again, in the fall of 2012, PPRI and DSHS proposed several changes to improve the quality of survey results while maintaining compatibility with previous survey data.

Up until the 2014 survey administration year, two versions of the *Texas School Survey of Drug and Alcohol Use* were administered. The elementary version of the survey was a simplified three-page instrument created for students in grades four through six. Elementary students were asked about only four types of substances including tobacco (cigarettes, snuff, and chewing tobacco), alcohol (beer, wine, wine coolers, and liquor), inhalants, and marijuana. The secondary instrument was a six-page questionnaire designed for students in grades seven through twelve. Secondary students were asked about the same substances as elementary students, as well as a broader range of illicit drugs including powdered cocaine, crack, hallucinogens, steroids, ecstasy, Rohypnol, DXM, methamphetamine, and heroin. Other sets of questions on both the elementary and secondary instruments were designed to assess behavioral correlates of substance use and students' perceptions of support available to help them cope with substance-related problems. Rather than maintain these two separate forms, PPRI developed one survey form for grades 6 through 12. The decision to migrate to one form was made based on increased concerns from parents and school districts about surveying students as young as 4th and 5th grade as well as the need to streamline administration procedures for schools.

In 2016, PPRI and HHSC made the decision to eliminate grade 6 from the survey population. Many school districts have been restructuring to having grades 5 and 6 together on one campus and 7 and 8 on another campus. Eliminating grade 6 would reduce the number of campuses in the sample. Further, feedback from focus groups conducted across the state indicated that many districts believed that students in grade 6 were not mature enough for the survey materials. For these reasons, the decision was made to conduct the survey with grades 7-12.

The list of significant revisions for the 2014 administration included:

(1) Changing how students are asked about their ethnic background from a single question about their race, to a two-part question about both their race and whether or not they are Hispanic or Latino;

(2) Adding a question about the highest level of education completed by a student's parents or guardians;

(3) Adding electronic vapor products to questions concerning recency of use and views on how dangerous a substance is;

(4) Replacing Rohypnol with synthetic cathinones on the recency of use question;

(5) Changing the name of the fake drug from Damaxil to Blamaril;

(6) Changing the lists of substances covered by each prescription drug recency of use question except for Codeine cough syrup;

(7) Replacing Hydrocodone with any prescription drug not prescribed to the student for the question concerning views on how dangerous a substance is;

(8) Removing all questions about age of first use of substances;

(9) Removing questions about how many times a student had been criticized by someone they were dating due to their drinking or drug use;

(10) Adding school nurses as distinct categories for questions on where students would turn if they needed help for a substance problem, and on where students have received information on drugs and alcohol in school;

(11) Removing questions asking about drug testing at school.

Survey Content

Over time, PPRI has administered a paper-pencil version of the *Texas School Survey of Drug and Alcohol Use*. Since 2012, schools have had the option of choosing between a web-based version of the survey or the traditional paper-pencil version. The web survey is programmed in LimeSurvey, a widely used software application for internet surveys, and hosted on a secure server at Texas A&M University. The paper-pencil questionnaire is in a format that can be scanned optically, similar to that used for standardized testing. Both versions are designed for anonymous self-administration by students with the aid of a staff member to pass out the survey or web survey tokens, read a common set of instructions, monitor the class during survey administration, and collect the instruments or web survey tokens after the survey is completed. The survey instrument is included in Appendix A.

Survey Sample

In recent years, recruiting school districts has become increasingly challenging where greater numbers of school districts, particularly large school districts, refuse to participate in the survey. Decreases in participation rates can significantly impact the ability to generalize survey results to the Texas youth population. To address these concerns and attempt to improve participation rates, PPRI implemented a new sampling strategy for the 2014 statewide administration. The new strategy was successful and used again in 2016.

Selection of Campuses

The sample of students for the 2016 survey was designed to be a stratified, weighted, random sample of all public school students between the seventh and twelfth grades in the state. In order to make administration practical, students were selected using a multi-stage stratified sampling procedure. This involved sampling schools, and then classrooms within schools.

Schools were the primary sampling units (PSU) and were sampled with probability of selection proportionate to size¹. This means that a school with 200 students is twice as likely to be sampled as a school with 100 students. The probabilities of selection were increased for areas that required larger samples given reporting needs. For instance, border schools are oversampled to provide sufficient numbers of schools in the border area to allow for separate Border/Non-Border reports. Other oversampled areas included schools in rural areas, and middle school or junior high campuses. For each grade level in a sample school, six classrooms were randomly selected. In schools with fewer than six classrooms in a grade, all classrooms were surveyed. All students in a sampled classroom were asked to participate in the survey.

A total of 600 schools were sampled. This number was selected to provide an estimated sample size to report with statistical confidence on the drug and alcohol related behavior of youth in the public schools statewide. It was large enough to report separately for subgroups defined by characteristics such as gender and ethnicity In addition, it was designed to be large enough to provide reliable estimates for subgroups for the eleven designated Public Health Regions in Texas.. It also provided enough oversampling to compensate for the expectation that some schools would not participate.

As detailed in the section "Weights, Standard Errors, and Confidence Intervals" below, the sample of completed surveys was weighted for the probability of selection as well as the populations of the grades and regions. The weighted sample can be considered a representative sample of public school students in Texas between the 7th and 12th grades.

As described above, this sampling methodology is a change from what the Texas School Survey has used in the past. Previously the PSUs were the districts and not the campuses. The representativeness of the sample is dependent on selected school districts agreeing to participate in the survey, thus district refusals can significantly impact the ability to generalize results to the Texas youth population. The current sampling procedure is more similar to that used the in the Youth Risk Behavior Survey (YRBS) and other surveys of students in high schools.

¹ For discussion of weighting with probability proportionate to size see William Cochran, *Sampling Techniques*, Third Edition. New York: John Wiley and Sons, pp 250-258.

The new survey form, sampling design, and recruitment strategies should make the data more representative than data collected in the past. It should be noted that one must interpret apparent trends in the data with caution.²

Soliciting Campus Participation

In preparation for recruiting schools, PPRI survey coordinator, Shannon Peairson reviewed the list of sampled schools to determine whether PPRI had a contact at the district level from previous survey administration years. If PPRI worked with the school district in the past, they were contacted directly to explain the changes in sample design. In schools where no previous contacts had been established, survey coordinators initiated contact with the district superintendent first. After this initial contact attempt, PPRI then attempted subsequent contact with district testing coordinator, health specialist, or any other individual that seemed like they would be involved with student health/substance use surveys. Applications were submitted to districts requiring approval from their Research and Accountability Boards.

PPRI started calling each randomly selected school in September after the initial letters were sent to discuss survey administration procedures and answer any questions. PPRI completed a minimum of three calls to each school. For non-responsive campuses, PPRI contacted the superintendent or other district staff to request approval for conducting the survey at a particular campus. Schools interested in participating in the 2016 survey were instructed to complete a basic participation form via the project's website (<u>http://texasschoolsurvey.org</u>). One hundred and eighty-seven of the original 600 selected campuses signed up to participate in the study. After accounting for dropouts, a total of 140 campuses participated in the study and returned completed survey materials. Most campuses declined due to the lack of time and resources involved in survey administration.

Recruitment methods for the state survey were similar to past survey administration years where school contacts were sent a packet of information including a recruitment letter, letter of support from DSHS, copy of the survey instrument, and frequently asked question guide. When sending the initial recruitment letters, PPRI offered a \$500 monetary incentive to the state sampled campuses as an incentive to increase participation rates and reduce the burden of survey administration on schools. The purpose of payment was to help schools defray costs associated with implementing this survey, such as costs associated with the distribution of parental notification forms and other administrative costs. A new incentive added for 2016 was the offer of a Campus Level Report at no additional cost. Schools were informed that if they wanted the Campus Report, it may necessitate the sampling of additional classrooms in order to create a reliable report.

District level reports were offered to both districts with state sampled campuses as well as districts with no state sampled campuses for an additional cost. When districts requested this, additional data were collected for district level reports. Those with state sampled campuses received the additional surveys and district level report at a discounted rate. Additional data collected from non-state campuses to produce the district level reports were not included in the state data analysis.

Selection of Classrooms within Campuses

The selection of classrooms was performed by campus personnel based on a set of guidelines provided by PPRI (illustrated in Appendix B). Members of campus staff were asked to make a list

² Fulton, Janet E. and Susan A. Carlson. 2012. "Surveillance of Physical Activity" in Ainsworth, Barbara E. and Caroline A. Macera, eds. *Physical Health and Public Practice*. Boca Raton, Florida: CRC Press, p 231.

by grade (according to teacher's last name or some other convenient method) of all classes held during a selected class period or subject area. PPRI randomly selected classes from this list until the target numbers per grade level were reached.

	Total Non- Blank Surveys	Usable Surveys	Number rejected	Percent rejected
Total	50,143	49,070	1,073*	2.1%

TABLE 1. Number of Surveys Included in State Sample

*Surveys were rejected because the responses indicated exaggeration or the survey could not be matched to a sampled school and grade.

Grade	Number of Usable Surveys	Percentage
Grade 7	9,710	19.8%
Grade 8	9,048	18.4%
Grade 9	8,277	16.9%
Grade 10	8,014	16.3%
Grade 11	7,440	15.2%
Grade 12	6,581	13.4%
Total	49,070	100%

 TABLE 2. Survey Distribution by Grade

Survey Administration Procedures

Each participating school had the ability to administer either an online version of the survey via a secure website, or the traditional paper-pencil administration. Schools selected which method of administration they preferred when signing up for the survey. Out of the 140 participating state schools, 53 administered the online version of the survey and 87 administered the paper-pencil version.

An Information Sheet regarding the survey was provided for required dissemination to parents/guardians a minimum of two weeks prior to survey administration. The Information Sheet explained the voluntary nature of the survey and that students may choose to opt out of participation at any time. It also provided a mechanism for parents to let the school know if they did not want their child to participate. This form also emphasized that participation is completely anonymous.

Relevant personnel in the selected campuses were provided with complete instructions and materials necessary to administer the survey (see Appendix C). Classrooms were selected randomly by PPRI based on information from an Excel spreadsheet from the campus. Teachers in selected classrooms were given a script to read so that all students would receive a standardized set of instructions. The scripts were provided to the campuses at least a week before survey administration in order to allow teachers sufficient time to familiarize themselves with the survey procedures. Teachers were also asked to complete a Classroom Identification Form that provided data on the number of students that are currently enrolled in the class. This information was useful for computing error estimates.

Survey administration for the paper-pencil version followed standard *Texas School Survey* procedures. Students received a computer-scannable questionnaire booklet to record their answers to survey questions by filling in corresponding ovals with a number two pencil. Students were instructed to place the questionnaire in a large manila envelope once the survey was completed. Teachers were instructed to place any blank or unused surveys back in the manila envelope to be returned to PPRI.

Survey administration for the web version followed the standard *Texas School Survey* procedures with slight modifications due to the variation in mode. Students completed the web survey either in their regular classroom using portable laptop computers, or by taking the survey in the school computer lab. Instead of receiving paper copies of the survey instrument, students in sampled classrooms were provided with unique, randomly generated six digit alpha-numeric codes, referred to as survey tokens. These survey tokens could only be used once and provided access to the online survey via a secure website. To ensure only sampled classrooms completed the online survey, all unused and used survey tokens were collected by the survey administrator when surveys were completed. Additionally, PPRI limited access to the online survey during the district's scheduled survey administration period.

The envelopes containing either the survey tokens or survey instruments from all participating classrooms were collected and returned to PPRI.

Data Entry and Analyses

As noted earlier, the format of the paper-pencil survey instruments enabled them to be scanned optically. Upon receipt at PPRI, the paper-pencil surveys were logged in, coded and scanned by staff or trained personnel.

Exaggerated Responses

Because the *Texas School Survey* data is based entirely upon respondents' description of their own behavior, it is inevitable that some students will under- or over-report their use of drugs or alcohol, and to the extent possible PPRI attempted to identify and eliminate data from those respondents. Two checks were incorporated into the data analysis program to identify exaggerators. First, students were asked about their use of a false drug called "Blamaril". Data from students claiming to have used this substance were considered suspect and dropped from the analyses.

Second, checks were run to identify any students claiming dubiously high rates of use of the following hard drugs – cocaine, crack, ecstasy, heroin, methamphetamine, and synthetic marijuana. Students were defined as exaggerators if they reported using three or of any of those substances daily or if they reported using four or more of them eleven or more times in the past month. As in those cases where students reported using the fake drug "Blamaril," data from students reporting exaggerated use were also dropped from the analyses.

Unreported Grade Levels

When students failed to report their grade level, it was impossible to determine unequivocally in which grade these students' data should be analyzed. When a grade level was missing, an estimate of the grade was made based on the students' age and the data were retained. Table 3 identifies the range of students' ages and the corresponding grade levels that were assigned. If both grade and age were missing, the data were dropped from the analyses.

Age	Grade
12 or younger	7 th Grade
13	8 th Grade
14	9 th Grade
15	10 th Grade
16	11 th Grade
17 or older	12 th Grade

TABLE 3. Age-Based Grade Assignments.

Prevalence and Recency Values

Prior to 2016, the reported values for prevalence and recency of use were based solely on students' answers to the questions that directly asked how recently, if ever, they had used each substance (Q14-18 on the current survey). Beginning in 2016, the students' answers to other questions on the survey are also taken into account, such that if they indicated more recent usage for a substance on any other question, their reported prevalence and recency of use values for that substance are updated to reflect the most recent usage. For example, if a student responded on Q16a that the most recently they had used marijuana was "since school began in the fall", but also reported on Q19d that they had used marijuana "1-2 times" in the past 30 days, in prevalence and recency tables they would be classified as having used marijuana in the past month. Only tables found in the first two sections of the reports will be affected, as the margin tables, found at the end of the reports, retain

the original responses for all questions on the survey – including those for Q14-18. These changes, along with the introduction of electronic vapor propducts as a form of tobacco in this years' survey, may lead to increases in the reported prevalence and recency of use for numerous substances over what had been reported in previous years. These changes provide a more accurate representation of substancs use among students convered by this report; however, they also limit the direct comparabiolity of prevalence and recency values found in the 2016 reports to those from previous years.

Quality Control Measures

To ensure the quality of the statewide survey data, a number of internal checks were put into place to guide survey processing. First, a quality control analyst oversaw the implementation of all preand post-analysis quality control procedures. As the following paragraphs describe, many aspects of PPRI's plan for quality control were embedded in automated procedures. However, there is no replacement for human oversight. The quality control analyst monitored and tracked the processing of each campus' surveys from the initial mailing through the production of the final state report. Responsibilities included ensuring that surveys were properly coded and scanned and checking for anomalies in the final table of results.

In addition to the safeguards resulting from careful project oversight, there were also a number of procedural checks against error. For example, there was a possibility, however remote, that after the bindings of a set of survey instruments were cut, the instruments could be dropped or otherwise placed out of order. If this occurred, it is conceivable that some pages of data could have been read into the incorrect computer record. To resolve this problem, each instrument used in the 2016 survey was printed with a five-digit "litho-code" number. With this coding process, every page of a given instrument is printed with the same scannable number, but a unique number is assigned to every instrument. By using the litho-code, when each page of an instrument is scanned it will automatically be read into the correct computer record. In this way, even if the pages from different instruments were shuffled together and read randomly, all data derived from the same instrument would automatically be read to the same data record. Additional quality control measures were conducted on approximately ten percent of the surveys processed and included counting the number of surveys in a stack after it was read by the optical scanner to make sure the number of surveys inserted corresponded to the number of surveys read by the scanner and comparing the physical survey responses to the output generated by the scanner software.

Programming checks were also incorporated into the data analysis program by cross-analysis. That is, the same data was run in several different ways using existing programs, and program outputs were then compared for consistency. Confidence is high that these quality control features will ensure valid and reliable survey findings.

Weights, Standard Errors, and Confidence Intervals

Weights were applied to each case based on the region, district, campus, grade and race/ethnicity. The weights were applied so that the aggregation of students in each region campus, district, grade and race/ethnicity reflected their proportions in the actual district, campus, and region populations. The formula used to determine these weights are presented in Appendix D. The factors used in weighting included grade, region, and ethnicity.

Even when random sampling is performed, responses do not perfectly match the population. This can occur for a variety of reasons including random oversampling of one region or non-response. Weighting allows for the data that are collected to be adjusted to better approximate the true population paramaters by reducing the weight given to those "oversampled" and increasing the weight given to those "undersampled."

Standard errors and confidence intervals for past month and lifetime usage of all substances were estimated for each grade wihin the major subgroups identified in the state report. These values can be found in the separate "Confidence Interval & Standard Error Report" document, which also contains a more detailed discussion of the techniques used for variance estimation that account for the survey's multistage clustered sample design.

Conclusion

As discussed earlier, the sample design was changed in response to the problem of non-participation from school districts. For a variety of reasons, willingness to participate has been declining. The results were better than 2014, but not as good as we had hoped. Schools have indicated a reluctance to give up class time due to perceived pressures regarding required standardized testing. Further, many individuals have reported that they are "surveyed-out" due to the increased requests by researchers to collect data in their schools. Many have made the decision to not allow further surveys.

Moving forward, exploring new options to improve participation is crucial. We have already made the survey available online, offered flexible implementation dates, provided monetary incentives, offered Campus Level Reports, and targeted the schools directly. Still, there are likely other avenues that would pay dividends. PPRI is exploring the option of compensating the survey administrators for their time. Implementing the survey is not a trivial task for the school administrator; perhaps a token of appreciation would help. There is precedence in other states for a state mandate for schools to participate in the survey. This option is outside of our control; however, it would likely lead to a dramatic increase in participation. Finally, PPRI is in ongoing communication with individuals across the state including school personnel as well as HHSC staff to explore avenues to increase participation. While the new approach did not yield high response rates, the research team is confidents that in the absence of the changes the response rate would have been lower.

The *Texas School Survey* has become a valuable policy tool for both state and local educators and policy-makers. The survey, administered every two years, provides timely and relevant information about current drug and alcohol use patterns among young people enrolled in Texas' public schools. Various regional breakdowns including border, non-border and regional analyses provide the ability to compare various diverse areas of Texas with the state as a whole. These results can yield important information on the unique needs of different regions in Texas, thus informing policy makers for purposes of program design and resource allocation for substance abuse prevention among youth in Texas. Furthermore, longitudinal analysis can provide insight into changes in drug and alcohol prevalence over time. As was noted in the introduction, every state survey culminates in a Texas Health and Human Services Commission (formerly, Texas Department of State Health Services) publication providing an overview of findings to date.

Appendix A Survey Instrument

USE ONLY

000000

000000

33333 44444 4

55555

00000

000000 88888

999999

TEXAS SCHOOL SURVEY OF SUBSTANCE USE SURVEY INSTRUMENT 2016 VERSION

INTRODUCTION

Before answering the survey questions in this booklet, please read the following:

- I am aware that the survey questions I am answering are designed to measure drug and alcohol use, that I will be asked questions about student attitudes and behaviors that relate to substance abuse issues, and that over 200,000 students all over Texas will be taking this survey;
- I know that I do not have to take this survey and that I can skip any question that I do not choose to answer for any reason without any consequences;
- I know that there is no way for anyone to find out which survey that I answered, that the numbers on the questionnaire books are used only to identify which pages go together after the booklets are cut and cannot be used to tell who answered the questions; and
- > I am voluntarily participating in the Texas School Survey of Drug and Alcohol Use.

We will do everything we can to keep others from knowing about your participation in this study and how you answered the survey. The researchers will use a Certificate of Confidentiality to prevent anyone from finding out which survey students answered. The Certificate does not keep you or your family members from deciding to release information about yourself, or your participation in this study.

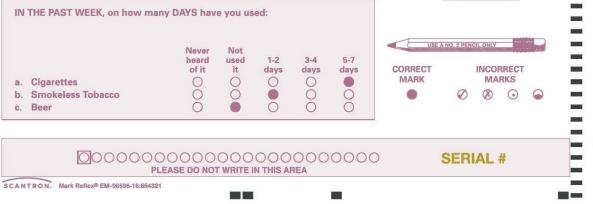
If you feel you need to talk with someone about problems with tobacco, inhalants, alcohol or drugs, please call, toll free, 1-877-9 NO-DRUG (1-877-966-3784) for immediate and confidential help, 24 hours a day, seven days a week.

	et approved by the Institutional Review Board Human Subjects in Research, ed questions regarding subjects' rights, the Institutional Review Board may be
contacted at (979) 458-4067 or irb@tamu.	

DIRECTIONS

- DO NOT write your name anywhere on this booklet.
- Use a NUMBER 2 PENCIL only.
- Fill in only ONE BUBBLE for each part of a question.
- Be sure to read each question carefully.

EXAMPLE QUESTION



	Are you: Male Female O O	6. On average, what grades do you get? (DARKEN ONE BUBBLE ONLY) Mostly Mostly Mostly Mostly Mostly A's B's C's D's F's
2.	What grade are you in?	0 0 0 0 0
3.	7 8 9 10 11 12 0 0 0 0 0 0	7. Do you have a job? Yes No
	Yes No O O	8. During the current school year, do you qualify for a free or reduced price school lunch?
4.	How old are you? 11 or younger 12 13 14 15 16 17 18 19+	 ○ Yes ○ No ○ Don't Know
5a.	Are you Hispanic or Latino?	9. Do you regularly participate in any of the following extra-curricular activities? (DARKEN ONE BUBBLE FOR EACH LINE: a-i.)
5b.	Yes No O O What is your race? (DARKEN ONE BUBBLE ONLY O American Indian or Alaska Native O Asian O Black or African American O Native Hawaiian or Other Pacific Islander	 A. O School-athletics (UIL, Varsity, Junior Varsity) School band/orchestra School choir Drill team or cheerleading squad Student government, newspaper, or yearbook A. Cademic clubs, societies, or competition groups (UIL, Language Club, Math Club, etc.)
	O White O Some other race O More than one race	g. Other school clubs or student groups h. Athletic teams OUTSIDE of school i. Other clubs or groups OUTSIDE of school
10.	How safe do you feel when you are: (DARKEN ONE BUBBLE FOR EACH LINE: a-c.) Very Safe	Somewhat Not Very Not Safe Don't Safe Safe At All Know
	a. in your home? O b. out in your neighborhood? O c. at school? O	
	e next two questions ask about your parents. If you were neone else - please answer for those who have been the	
11.	What is the highest level of schooling completed by Completed grade school or EACH LINE: a-b.) Completed by	Graduate or Don't professional know or gh Completed Some Completed school after doesn't I high school college college college apply
	ayour FATHER?	
	byour MOTHER?	0 0 0 0

A-3

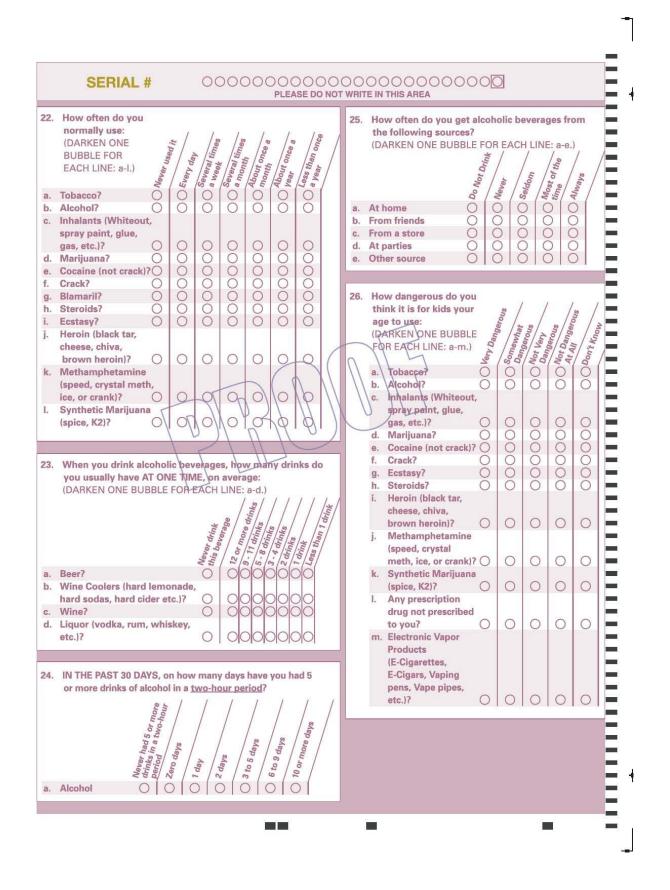
3.	Ho	ow many of your FF	IENDS	would y	ou say:	(DARKE	NON	NE B	UBBLE FOR E	ACH LINE:	a-e.)			
							None		A Few	Some		Most		All
	a.	Feel close to their	parent	:s?			0		0	0		0		0
	b.	Care about makin	g good	grades	2		Õ		0	Õ		Ó		0
		Wish they could d	and the second second	and the second se			Õ		Õ	Õ		Õ		Õ
		Sometimes carry	The second second			gun?	Õ		Õ	Õ		Õ		Õ
		Belong to a gang	and the second second			and the second s								-
		a gang member?					0		0	0		0		0
		is a list of things so ow recently, if ever,									or "kic	ks" or to a	net "hig	h":
		ARKEN ONE BUBB							Never heard of/Never used it	Used a least on in the Past Mor	t :e S	Used at least once Since Schoo Began in the Fall	U: ol leas In	sed at st once Your letime
	a.	Spray paint to get	high?						0	0		0		0
		Whiteout, correct	-	d, magic	markers	to get	hiah?		ŏ	ŏ		ŏ		ŏ
		Computer dusting				to get			ŏ	- 0		ő		0
		Helium, butane, p		-	-	us oxide	e).		/	70		0		0
	-	refrigerants/Freor					- 17	1	0	20		0		0
	e.	Glue to get high?	0.10 15	9-11-9	50 D		-	1	0 dl	40		ŏ		ŏ
	f.	Toluene/tolly, pair	nt thin	ner, othe	r solvent	s to get	high	2	11ŏ11	10		ŏ		ŏ
									INSII	1 O		õ		õ
	а.			carpur				shy						
		Gasoline, octane			a second and a second	P	1	11	1011	10		0		0
5.	h. Ho TC	Other aerosols/sp room spray, etc.) ow recently, if ever, DBACCO, ALCOHOL, he time: (DARKEN O	have y	eodorar nigh? ou used HALANT	the follo	Pam, ha	in spr	11	How recently DRUGS ever FOR EACH LIN	n one time			JBBLE	
5.	h. Ho TC	Other aerosols/sp room spray, etc.) www.recently, if ever, DBACCO, ALCOHOL, the time: (DARKEN O	have y , and IN	eodoran high? ou used HALANT BBLE FOR	the follo product	wing seven INE: a-h.)	ay,	DRUGS ever	n one time E: a-k.)	: (DARI	ou used the	JBBLE	ving
5.	h. Ho TC	Other aerosols/sp room spray, etc.) www.recently, if ever, DBACCO, ALCOHOL, the time: (DARKEN O	have y , and IN	eodoran high? ou used HALANT BBLE FOR	the follo product	wing seven INE: a-h.)	16.	DRUGS ever FOR EACH LIN	n one time E: a-k.)	Never heard of/	ti Der ti Der	JBBLE	Used at fease In You at lease
	h. Ho TC on	Other aerosols/sp room spray, etc.) ow recently, if ever, DBACCO, ALCOHOL, ne time: (DARKEN O	have y and IN NE B	eeodorar high? HALANT BBLE FOR Jacob Jacob	the follo product	wing the set of the se)	a.	DRUGS ever FOR EACH LIN	n one time E: a-k.)	O Never heard of US	bu used the ken one by the base of the bas	O Since School onth Begare School once	oun in the Fall
1.	h. Ho TC on	Other aerosols/sp room spray, etc.) ow recently, if ever, DBACCO, ALCOHOL, ne time: (DARKEN O	have y and IN NE B	Leadorar iight HALANTI BBLE FOR Used	the follo product EACH L (1000) (100)	wing the system of the system)	a. b.	DRUGS ever FOR EACH LIN Marijuana? Cocaine (not	n one time E: a-k.)	OO Never heard of Devel use of the state of	bu used the state of the state	OO Since School once	O In Vinite Fail Base
ı.).	h. Ho TC on Cig Sm	Other aerosols/sp room spray, etc.) ow recently, if ever, DBACCO, ALCOHOL, ne time: (DARKEN O	have y and IN NE B	eeodorar high? HALANT BBLE FOR Jacob Jacob	the follo product	wing the set of the se)	a. b. c.	DRUGS ever FOR EACH LIN Marijuana? Cocaine (not Crack?	n one time E: a-k.)	OOO Never heard of	bu used the ken one by the base of the bas	ABBLE Used at least once	o o o the fall of the fall
ł.).	h. Ho TC on Cig Sm Bee	Other aerosols/sp room spray, etc.) ow recently, if ever, DBACCO, ALCOHOL, ne time: (DARKEN O	have y and IN NE B	Leadorar iight iight HALANT BBLE FOR setup to particular setup to	the follo product EACH L	wing wing INE: a-h.)	a, 16. a. b. c. d.	DRUGS ever FOR EACH LIN Marijuana? Cocaine (not Crack? Blamaril?	n one time E: a-k.) crack)?	OO Never heard of Devel use of the state of	bu used the state of the state	OO Since School once	O In Vinite Fail
ь Э.	h. Ho TC on Cig Sm Bee Wir	Other aerosols/sp room spray, etc.) ow recently, if ever, DBACCO, ALCOHOL, the time: (DARKEN O parettes? nokeless Tobacco? er?	have y and IN NE B	Leadorar iight iight HALANT BBLE FOR setup to particular setup to	the follo product EACH L	wing wing INE: a-h.)	a. b. c.	DRUGS ever FOR EACH LIN Marijuana? Cocaine (not Crack? Blamaril? Hallucinogen	n one time E: a-k.) crack)? s (LSD,	OOO Never heard of	bu used the state of the state	ABBLE Used at least once	ving light up to the set of the fail of th
i.). i.	h. Ho TC on Cig Sm Bee Wir (ha	Other aerosols/sp room spray, etc.) ow recently, if ever, DBACCO, ALCOHOL, the time: (DARKEN O parettes? tokeless Tobacco? er? ne Coolers	have y and IN NE B	Leadorar iight iight HALANT BBLE FOR setup to particular setup to	the follo product EACH L	wing wing INE: a-h.)	av, 16. b. c. d. e.	DRUGS ever FOR EACH LIN Marijuana? Cocaine (not Crack? Blamaril?	crack)? s (LSD, http://	(DAR Never heard of Never last of the second	bu used the KEN ONE BI	All and a least last last last last last last last l	o o o the fall of the fall
i.). i.	h. Ho TC on Cig Sm Bee Wir (ha	Other aerosols/sp room spray, etc.) ow recently, if ever, DBACCO, ALCOHOL, the time: (DARKEN O parettes? tokeless Tobacco? er? ne Coolers and lemonade,	have y and IN NE B (10 000 000 000 000 000 000 000 000 000	Leadorar high? HALANT BBLE FOR $\frac{326}{42}$ $\frac{126}{4$	the follo product EACH L	wing wing INE: a-h.)	av, 16. b. c. d. e.	DRUGS ever FOR EACH LIN Marijuana? Cocaine (not Crack? Blamaril? Hallucinogen Mushrooms, e Synthetic Cat	n one time E: a-k.) crack)? s (LSD, ptc.)? thinones	(DAR) Mever heard of (DAR)	bu used the KEN ONE BI		ving
1.). ;.	h. Ho TC on Cig Sm Bee Wir (ha	Other aerosols/sp room spray, etc.) ow recently, if ever, DBACCO, ALCOHOL, the time: (DARKEN O DARKEN O ALCOHOL, the time: (DARKEN O COMPANY obseless Tobacco? er? ne Coolers and lemonade, rd sodas, rd cider, etc.)?	have y and IN NE B	Leadorar iight iight HALANT BBLE FOR setup to particular setup to	the follo product EACH L	wing wing INE: a-h.)	a, 16. b. c. d. e. f.	DRUGS ever FOR EACH LIN Marijuana? Cocaine (not Crack? Blamaril? Hallucinogen Mushrooms, e	n one time E: a-k.) crack)? s (LSD, ptc.)? thinones	(DAR) Mever heard of (DAR)	ti be-		ving
ь. Э.	h. Ho TC on Cig Sm Bee Wir (ha har har Wir	Other aerosols/sp room spray, etc.) ow recently, if ever, DBACCO, ALCOHOL, the time: (DARKEN O DARKEN O ALCOHOL, the time: (DARKEN O COMPANY obseless Tobacco? er? ne Coolers and lemonade, rd sodas, rd cider, etc.)?	have y and IN NE B (10 000 000 000 000 000 000 000 000 000	Leadorar high? HALANT BBLE FOR Lagor La	the follo product EACH L	wing wing INE: a-h. I ^{IE2} ^{alt} ^a)	a, 16. b. c. d. e. f.	DRUGS ever FOR EACH LIN Marijuana? Cocaine (not Crack? Blamaril? Hallucinogen Mushrooms, e Synthetic Cai (Bath Salts, M Steroids?	n one time E: a-k.) crack)? s (LSD, ptc.)? thinones	(DARI I I I I I I I I I I I I I I I I I I	bu used the KEN ONE BI		ving
	h. Ho TC on Cig Sm Bee Wir (ha har Wir Liq	Other aerosols/sp room spray, etc.) ow recently, if ever, DBACCO, ALCOHOL, ne time: (DARKEN O parettes? nokeless Tobacco? er? ne Coolers and lemonade, rd sodas, rd cider, etc.)? ne?	have y and IN NE B (10 000 000 000 000 000 000 000 000 000	Leadorar high? HALANT BBLE FOR Lagor La	the follo product EACH L	wing wing INE: a-h. I ^{IE2} ^{alt} ^a)	av, 16. a. b. c. d. e. f. g. h.	DRUGS ever FOR EACH LIN Marijuana? Cocaine (not Crack? Blamaril? Hallucinogen Mushrooms, e Synthetic Cai (Bath Salts, M Steroids?	crack)? s (LSD, ttc.)? thinones	(DAR) Vever heard of (Vever he	ti be-		ving
	h. Ho TC on Cig Sm Bee Wir (ha har har Wir Liq wh	Other aerosols/sp room spray, etc.) ov recently, if ever, DBACCO, ALCOHOL, the time: (DARKEN O DARKEN O ALCOHOL, the time: (DARKEN O ALCOHOL, ALCOHOL, the time: (DARKEN O ALCOHOL, ALCOHOL, ALCOHOL, the time: (DARKEN, ALCOHOL, ALCOHOL, the time: (DARKEN, ALCOHOL, ALCOHOL, ALCOHOL, the time: (DARKEN, ALCOHOL, A	have y and IN NE BUILD IN A CONTRACT OF CO	Leadorar high? HALANT BBLE FOR Lagrand Lagran	the follo	wing aven INE: a-h.)	av, 16. a. b. c. d. e. f. g. h.	DRUGS ever FOR EACH LIN Marijuana? Cocaine (not Crack? Blamaril? Hallucinogen Mushrooms, e Synthetic Cai (Bath Salts, M Steroids? Ecstasy?	crack)? crack)? s (LSD, htc.)? htinones IDPV, etc.	(DARI I I I I I I I I I I I I I I I I I I	ti be-		ving
	h. Ho TC on Cig Sm Bee Wir (ha har Wir Liq wh Inh	Other aerosols/sp room spray, etc.) ov recently, if ever, DBACCO, ALCOHOL, the time: (DARKEN O DARKEN	have y and IN NE B (10 000 000 000 000 000 000 000 000 000	Leadorar high? HALANT BBLE FOR Lagrand Lagran	the follo	wing aven INE: a-h.)	av, 16. a. b. c. d. e. f. g. h.	DRUGS ever FOR EACH LIN Marijuana? Cocaine (not Crack? Blamaril? Hallucinogen Mushrooms, e Synthetic Cai (Bath Salts, M Steroids? Ecstasy? Heroin (black	crack)? crack)? s (LSD, htc.)? htinones IDPV, etc.	OOO OOOOOOOOOOOOOOOOOOOOOOOOOOOOOOOOOO	ti be-		ving $l_{I_{\alpha}}^{p} = l_{\alpha}^{p} l_{$
a.). ;. J.	h. Ho TC on Cig Sm Bee Wir (ha har har Wir Liq wh Inh spr	Other aerosols/sp room spray, etc.) ow recently, if ever, DBACCO, ALCOHOL, the time: (DARKEN O DBACCO, ALCOHOL, the time: (DARKEN O DARKEN	have y and IN NE B (10 000 000 000 000 000 000 000 000 000	Leadorar high? HALANT BBLE FOR Lagrand Lagran	the follo	wing eaven INE: a-h.)	av, 16. a. b. c. d. e. f. g. h.	DRUGS ever FOR EACH LIN Marijuana? Cocaine (not Crack? Blamaril? Hallucinogen Mushrooms, e Synthetic Cat (Bath Salts, M Steroids? Ecstasy? Heroin (black cheese, chiva	crack)? crack)? s (LSD, etc.)? thinones IDPV, etc.) ; tar, a, brown	(DARI I I I I I I I I I I I I I I I I I I	ti be-		ving
a. 5. 3. 3.	h. Ho TC on Cig Sme Bee Wir (ha har har Wir Liq wh Inh spr etc.	Other aerosols/sp room spray, etc.) ow recently, if ever, DBACCO, ALCOHOL, the time: (DARKEN O DBACCO, ALCOHOL, the time: (DARKEN O DARKEN	have y and IN NE B (10 000 000 000 000 000 000 000 000 000	An of the second	the follo product EACH L (100003) 48000 (100003) 48000 (10003) 48000 (10003) 48000 (10003) 48000 (10003) 48000 (10003) 480000 (10003) 480000 (10003) 48000000000000000000000000000000000000	wing aven INE: a-h.)	a. b. c. d. e. f. g. h. i.	DRUGS ever FOR EACH LIN Marijuana? Cocaine (not Crack? Blamaril? Hallucinogen Mushrooms, e Synthetic Cat (Bath Salts, M Steroids? Ecstasy? Heroin (black cheese, chiva heroin)? Methamphet	crack)? crack)? s (LSD, otc.)? thinones IDPV, etc.) s tar, b brown amine	OOO OOOOOOOOOOOOOOOOOOOOOOOOOOOOOOOOOO	ti be-		ving $l_{I_{\alpha}}^{p} = l_{\alpha}^{p} l_{$
a. 5. 5. 5. 9.	h. Ho TC on Cig Sm Bee Wir (ha har Vir Liq wh Inh spr etc. Elec	Other aerosols/sp room spray, etc.) ow recently, if ever, DBACCO, ALCOHOL, the time: (DARKEN O DBACCO, ALCOHOL, the time:	have y and IN NE B <i>1</i> ^j <i>j j j j j j j j j j</i>	An of the second	the follo product EACH L (100003) 48000 (100003) 48000 (10003) 48000 (10003) 48000 (10003) 48000 (10003) 48000 (10003) 480000 (10003) 480000 (10003) 48000000000000000000000000000000000000	wing eaven INE: a-h.)	a. b. c. d. e. f. g. h. i.	DRUGS ever FOR EACH LIN Marijuana? Cocaine (not Crack? Blamaril? Hallucinogen Mushrooms, e Synthetic Cat (Bath Salts, M Steroids? Ecstasy? Heroin (black cheese, chiva heroin)? Methamphet (speed, crysta	crack)? crack)? s (LSD, etc.)? thinones /IDPV, etc.] tar, b, brown amine al meth,		bu used the ken one at the state of the stat		
a. b. c. d. e. f. g.	h. Ho TC on Cigg Sm Bee Wir (ha har Vir Liq wh Inh spr etc. Elec Pro	Other aerosols/sp room spray, etc.) ow recently, if ever, DBACCO, ALCOHOL, the time: (DARKEN O DBACCO, ALCOHOL, the time: (DARKEN O DARKEN	have y and IN NE B <i>1</i> ^j <i>j j j j j j j j j j</i>	An of the second	the follo product EACH L (100003) 48000 (100003) 48000 (10003) 48000 (10003) 48000 (10003) 48000 (10003) 48000 (10003) 480000 (10003) 480000 (10003) 48000000000000000000000000000000000000	wing eaven INE: a-h.)	a. b. c. d. e. f. g. h. i. j.	DRUGS ever FOR EACH LIN Marijuana? Cocaine (not Crack? Blamaril? Hallucinogen Mushrooms, e Synthetic Cat (Bath Salts, M Steroids? Ecstasy? Heroin (black cheese, chiva heroin)? Methamphet	crack)? crack)? s (LSD, ttc.)? thinones MDPV, etc.) tar, b, brown amine al meth, ?	OOO OOOOOOOOOOOOOOOOOOOOOOOOOOOOOOOOOO	ti be-		ving $l_{I_{\alpha}}^{p} = l_{\alpha}^{p} l_{$

-		
18		
		1
		1.00
	- 3	
		3
		5
		-
	-	
	-	
	_	
	-	
	_	
		-

ŀ

SE	I		11
the second second	-		- 32
		1	_ TT

17.	How recently, if ever, have you taken the following PRESCRIPTIO DRUGS not prescribed to you or only for the experience or feeling it caused even one time: (DARKEN ONE BUBBLE FOR EACH LINE: a-e.)	N Never heard of/Never used it	Used at least once in the Past Month	Used at least once Since School Began in the Fall	Used at least once In Your Lifetime
	 a. Codeine cough syrup (Leans, Nods, AC/DC)? b. OxyContin, Percodan, Percocet, Oxycodone, Vicodin, Lortab, Lorcet, or Hydrocodone? c. Valium, Diazepam, Xanax, or other benzodiazepines? d. Adderall, Ritalin, Dexedrine, Concerta, or Focalin? e. Any other prescription drug not listed above? 	0000	0000	0000	0000
18.	How recently, if ever, have you taken the following OVER- THE-COUNTER DRUGS only for the experience or feeling it caused even one time: a. DXM, Triple C's, Skittles, or Coricidin?	Never heard of/Never used it	Used at least once in the Past Month	Used at least once Since School Began in the Fall	Used at least once In Your Lifetime
a b c	IN THE PAST 30 DAYS, how many times, if any, have you used: (DARKEN ONE BUBBLE FOR EACH LINE: a-f.) Tobacco? Alcohol? Inhalants (Whiteout, spray paint, glue, gas, etc.) to get high? Cocaine (not crack)?		iteout,		a-1-1- Somewhat assy what assy back assy back assy back assy back assy back assy back assy back assy
a b c	About how many of your close friends use: 100 pt set of the set	Cocaine (not of Crack? Blamaril? Steroids? Ecstasy? Heroin (black cheese, chiva, heroin)? Methampheta (speed, crysta ice, or crank)? Synthetic Man (spice, K2)?	o tar, brown I meth, iiuana		




	(DARKEN ONE BUBBLE FOR EACH LINE: a-e.)		None	1-3 days	4-9 days		10 Jay
	a. missed a whole day of school because you "skipped" or "cut"	??	0	0	0		C
1	b. missed a whole day of school because you were ill?		0	0	0		C
	c. missed a whole day of school for some other reason?		0	0	0		C
	d. been sent by a teacher to someone like the Principal, Dean, or	Guidance	-	-			
	Counselor because of your conduct or attitude?		0	0	0		C
	e. had someone from your home be called to school because of y or attitude?	your conduc	O	0	0		C
28.	DURING THE PAST 12 MONTHS, how many TIMES (if any) have y (DARKEN ONE BUBBLE FOR EACH LINE: a-d.)	/ou		1-3	4-9		10
	a. gotten into difficulties of any kind with your friends because of	of your	None	times	times	T	im
	drinking?		0	0	Ő		6
	b. driven a car when you've had a good bit to drink?		0	0	0		0
	 gotten into difficulties of any kind with your friends because o use? 	or your drug	0	0	0		C
	d. driven a car when you've felt high from drugs?		0	0	ő		0
29.	SINCE SCHOOL BEGAN IN THE FALL, on how many DAYS (if any)	have you a	ttended	at least on	e class wi	hile "hi	g
	"drunk" or "stoned" on	1	1	0	10		
	(DARKEN ONE BUBBLE FOR EACH LINE: a-d.)	None	1	-3 avs	4-9 days		10 Ja
	a. beer, wine coolers (hard lemonade, hard sodas, hard cider),	11 1		7.			
	wine, or hard liquor?	10 1	1 10	C	0		C
	b. marijuana?	1 9 1	11 1	5	0		0
	c. inhalants?	6	110	<u>e</u>	0		C
	d. some other drug(s)?	0	(5	0		(
	a. how often was alcohol used?	alf Mos time the	time	Always	Don't Know	Didn't a any par O	
	b. how often were marijuana and/or other drugs used?	~ ~ ~					
	and/or other drugs used?	5 ()	0	0	0	
31.	SINCE SCHOOL BEGAN IN THE FALL, have you sought help, other or friends, for problems in any way connected with your use (if ar marijuana, or other drugs?	r than from	family	0	0	Ves	
	SINCE SCHOOL BEGAN IN THE FALL, have you sought help, other or friends, for problems in any way connected with your use (if ar marijuana, or other drugs?	r than from	family ol,			Yes	01
	SINCE SCHOOL BEGAN IN THE FALL, have you sought help, other or friends, for problems in any way connected with your use (if ar marijuana, or other drugs? If you had a drug or alcohol problem and needed help, who would you go to?	r than from ny) of alcoho SINCE SC gotten an	family bl, HOOL B y inform	EGAN IN T	HE FALL, rugs or al	Yes O have y	
	SINCE SCHOOL BEGAN IN THE FALL, have you sought help, other or friends, for problems in any way connected with your use (if ar marijuana, or other drugs? If you had a drug or alcohol problem and needed help, who would you go to? 33. (DARKEN ONE BUBBLE FOR EACH LINE: a-i.)	r than from ny) of alcoho SINCE SC gotten an the follow	family bl, HOOL B y inform ring SCI-	EGAN IN Thation on d	HE FALL, rugs or al ces?	Yes O have y	ro
	SINCE SCHOOL BEGAN IN THE FALL, have you sought help, other or friends, for problems in any way connected with your use (if ar marijuana, or other drugs? If you had a drug or alcohol problem and needed help, who would you go to? 33. (DARKEN ONE BUBBLE FOR EACH LINE: a-i.) Yes No	r than from ny) of alcoho SINCE SC gotten an the follow	family bl, HOOL B y inform ring SCI-	EGAN IN T	HE FALL, rugs or al ces?	Yes O have y	ro
	SINCE SCHOOL BEGAN IN THE FALL, have you sought help, other or friends, for problems in any way connected with your use (if ar marijuana, or other drugs? If you had a drug or alcohol problem and needed help, who would you go to? (DARKEN ONE BUBBLE FOR EACH LINE: a-i.) Yes No a. A counselor or program in school?	r than from ny) of alcoho SINCE SC gotten an the follow	family bl, HOOL B y inform ring SCI-	EGAN IN Thation on d	HE FALL, rugs or al ces?	Yes have your set of the set of	ro
32.	SINCE SCHOOL BEGAN IN THE FALL, have you sought help, other or friends, for problems in any way connected with your use (if ar marijuana, or other drugs? If you had a drug or alcohol problem and needed help, who would you go to? 33. (DARKEN ONE BUBBLE FOR EACH LINE: a-i.) Yes No a. A counselor or program in school? O O b. A school nurse? O O	r than from ny) of alcoho SINCE SC gotten an the follow (DARKEN	family bl, HOOL B y inform ring SCH ONE BU	EGAN IN T nation on d IOOL sourc JBBLE FOR	HE FALL, rugs or al ces?	Yes O have y cohol f JE: a-h. Yes	ro
32.	SINCE SCHOOL BEGAN IN THE FALL, have you sought help, other or friends, for problems in any way connected with your use (if ar marijuana, or other drugs? If you had a drug or alcohol problem and needed help, who would you go to? 33. (DARKEN ONE BUBBLE FOR EACH LINE: a-i.) Yes No a. A counselor or program in school? O b. A school nurse? O c. Another adult in school (such as a teacher	r than from ny) of alcoho SINCE SC gotten an the follow (DARKEN a. A scho	family bl, HOOL B y inform ring SCH ONE BU ONE BU	EGAN IN T nation on d IOOL sourc IBBLE FOR th class?	HE FALL, rugs or al ces? EACH LIN	Yes have ye cohol f JE: a-h. Yes	ro
32.	SINCE SCHOOL BEGAN IN THE FALL, have you sought help, other or friends, for problems in any way connected with your use (if ar marijuana, or other drugs? If you had a drug or alcohol problem and needed help, who would you go to? (DARKEN ONE BUBBLE FOR EACH LINE: a-i.) Yes No a. A counselor or program in school? b. A school nurse? c. Another adult in school (such as a teacher or coach)?	r than from ny) of alcoho SINCE SC gotten an the follow (DARKEN a. A scho b. An ass	family bl, HOOL B y inform ring SCH ONE BU ONE BU sool healt	EGAN IN TI hation on di IOOL source JBBLE FOR th class? program at	HE FALL, rugs or al æs? EACH LIN school?	Yes have y cohol f NE: a-h. Yes O	ro
32.	SINCE SCHOOL BEGAN IN THE FALL, have you sought help, other or friends, for problems in any way connected with your use (if ar marijuana, or other drugs? If you had a drug or alcohol problem and needed help, who would you go to? (DARKEN ONE BUBBLE FOR EACH LINE: a-i.) Yes No a. A counselor or program in school? b. A school nurse? c. Another adult in school (such as a teacher or coach)?	r than from ny) of alcoho SINCE SC gotten an the follow (DARKEN a. A scho b. An ass	family bl, HOOL B y inform ring SCH ONE BU ONE BU pol healt sembly p pol guida	EGAN IN T nation on d IOOL sourc JBBLE FOR th class? program at ance counse	HE FALL, rugs or al æs? EACH LIN school?	Yes have y cohol f NE: a-h. Yes O O	ro
32.	SINCE SCHOOL BEGAN IN THE FALL, have you sought help, other or friends, for problems in any way connected with your use (if ar marijuana, or other drugs? If you had a drug or alcohol problem and needed help, who would you go to? 33. (DARKEN ONE BUBBLE FOR EACH LINE: a-i.) Yes No a. A counselor or program in school? O O b. A school nurse? O O c. Another adult in school (such as a teacher or coach)? O O d. Your parents? O O	r than from ny) of alcoho SINCE SC gotten an the follow (DARKEN a. A scho b. An ass c. A scho d. A scho	family bl, HOOL B y inform ring SCH ONE BU ONE BU pol healt sembly p pol guida pol guida	EGAN IN T nation on d IOOL sourc JBBLE FOR th class? program at ance counse	HE FALL, rugs or al æs? EACH LIN school? elor?	Yes have y cohol f NE: a-h. Yes O	ro
32.	SINCE SCHOOL BEGAN IN THE FALL, have you sought help, other or friends, for problems in any way connected with your use (if ar marijuana, or other drugs? If you had a drug or alcohol problem and needed help, who would you go to? 33. If you had a drug or alcohol problem and needed help, who would you go to? 33. (DARKEN ONE BUBBLE FOR EACH LINE: a-i.) Yes No a. A counselor or program in school? O O b. A school nurse? O O c. Another adult in school (such as a teacher or coach)? O O d. Your parents? O O e. A medical doctor? O O	r than from ny) of alcoho SINCE SC gotten an the follow (DARKEN a. A scho b. An ass c. A scho d. A scho e. A scie	family bl, HOOL B y inform ring SCH ONE BU bool healt sembly p bool guida bool nurse nce or se	EGAN IN TI nation on d IOOL source JBBLE FOR th class? program at ance counse a?	HE FALL, rugs or al ces? EACH LIN school? elor? elor?	Yes have y cohol f JE: a-h. Yes O O O	ro
32.	SINCE SCHOOL BEGAN IN THE FALL, have you sought help, other or friends, for problems in any way connected with your use (if ar marijuana, or other drugs? If you had a drug or alcohol problem and needed help, who would you go to? 33. If you had a drug or alcohol problem and needed help, who would you go to? 33. (DARKEN ONE BUBBLE FOR EACH LINE: a-i.) Yes No a. A counselor or program in school? O O b. A school nurse? O O c. Another adult in school (such as a teacher or coach)? O O d. Your parents? O O g. Amedical doctor? O O g. Another adult (such as a relative, clergyman, or other family friend)? O O	r than from ny) of alcoho SINCE SC gotten an the follow (DARKEN a. A scho b. An ass c. A scho d. A scho e. A scie f. A stud at sch	family bl, HOOL B y inform ring SCH ONE BU DOI healt sembly p bol guids ool nurss nce or se lent grou bol?	EGAN IN TI nation on d HOOL source JBBLE FOR th class? program at ance couns a? occial studie up or club r	HE FALL, rugs or al ces? EACH LIN school? elor? es class? meeting	Yes have yr cohol f JE: a-h. Yes O O O O O	ro
32.	SINCE SCHOOL BEGAN IN THE FALL, have you sought help, other or friends, for problems in any way connected with your use (if ar marijuana, or other drugs? If you had a drug or alcohol problem and needed help, who would you go to? 33. If you had a drug or alcohol problem and needed help, who would you go to? 33. (DARKEN ONE BUBBLE FOR EACH LINE: a-i.) Yes No a. A counselor or program in school? O O b. A school nurse? O O c. Another adult in school (such as a teacher or coach)? O O d. Your parents? O O e. A medical doctor? O O f. Your friends? O O g. Another adult (such as a relative, O O	r than from ny) of alcoho SINCE SC gotten an the follow (DARKEN a. A scho b. An ass c. A scho d. A scho e. A scie f. A stud at schu g. An inv	family bl, HOOL B y inform ring SCH ONE BU Dol healt sembly p bol guida bol nurss nce or se lent grou bol? ited sch	EGAN IN TI nation on di IOOL source JBBLE FOR th class? program at ance couns a? occial studie	HE FALL, rugs or al æs? EACH LIN school? elor? es class? meeting	Yes have y cohol f JE: a-h. Yes O O O O	ro

He	ow do your parents f	eel about kids y	our age (D/	ARKEN ONE BUBBL	E FOR EACH LIN	NE: a-c.)	
		Strongly Disapprove	Mildly Disapprove	Neither Approve nor Disapprove	Mildly	Strongly Approve	Don't Know
a.	using tobacco?	0	0	0	0	0	0
b.	drinking alcohol?	0	0	0	0	0	0
C.	using marijuana?	0	Ó	Ó	0	0	0

ł

D D 7

.



Appendix B Classroom Selection Guidelines

Texas School Survey of Drug and Alcohol Use Sampling Guide for Survey Administration

For the Texas School Survey to be administered in your school/district, PPRI will need to randomly select classes for participation in the study. The random selection process will allow us to generate survey results that are representative of the student population within your school/district. Detailed instructions for completing this master list are noted below.

- **If you are surveying students at an <u>individual school only</u>, you will need to provide a master list of classes for the specific grade levels contained at your school (only grades 7-12 are eligible to participate).
- **If you are surveying students at the **district level**, you will need to provide a master list of classes at each district campus with grades 7-12.

Instructions:

The Survey Coordinator will receive this guide (*Sampling Guide for Survey Administration*) and a Microsoft Excel spreadsheet titled *Sampling Template*. Please use this guide (*Sampling Guide for Survey Administration*) when completing the *Sampling Template*.

- For schools conducting the survey via paper pencil, choose *either* a **class period** (i.e. 1st, 3rd) in which <u>all</u> students are present <u>or</u> a **subject** (i.e. English, Science) in which all students must be enrolled;
- For schools conducting the survey online, choose only a subject (i.e. English, Science) in which all students must be enrolled).

The Excel spreadsheet titled *Sampling Template*, has column and row titles to indicate where to insert the necessary information. Using the Excel spreadsheet, please complete the following steps:

- 1. List <u>all</u> teachers for that class period or that subject in the first column;
- 2. List the class period, regardless of whether class period or subject was selected.
- 3. List the number of students *per grade level* in each of those classes.

<u>Please submit the Excel spreadsheet electronically to: texasschoolsurvey@dshs.state.tx.us</u>. PPRI will randomly pick entire classes until we reach the target numbers per grade level for the sample. Then, we'll send you the Master List of those classes randomly selected to be surveyed in order for the Parental Notification Letters to be sent home to the parents of students in the selected classes.

Appendix C School Survey Administration Survey Coordinator's Responsibilities Campus Coordinators' Responsibilities Teachers' Guide

Survey Coordinator's Responsibilities

1. Distribution of the Survey Administration Guide (one week before administration)

The *Survey Administration Guide* enclosed in this mailing is designed to instruct the individuals who will administer the survey. Please distribute the Guide to all survey administrators (i.e. teachers). Check for understanding and make sure all questions are answered.

2. Distribution of Survey Instruments and Classroom Envelopes

If the materials are <u>not</u> pre-packaged:

- a) Count out a set of surveys for the appropriate number of students in each participating class;
- b) Place each set of surveys in a classroom envelope;
- c) Label each classroom envelope to indicate which class it is along with **the campus name**. Do **not** seal the envelopes.
- d) Ensure each classroom envelope contains a copy of the *Survey Administration Guide*.

On day of survey administration:

Distribute envelopes filled with the correct number of surveys and a copy of the *Survey Administration Guide* to each survey administrator.

3. Packaging the Completed Surveys for Delivery to PPRI

After the survey has been administered, teachers will be instructed to seal the completed survey forms in the envelopes. Unused blank forms should be kept together **outside the envelope**. Teachers should not leave the room with the sealed envelopes. Rather, someone who did not participate in the actual survey administration should collect the envelopes.

As the Survey Coordinator, you should clearly designate a central location where the envelopes and surveys should be sent. Completed surveys should remain in the sealed envelopes, and the envelopes should be grouped together and **clearly labeled** with the campus name. **Blank surveys should be returned** to PPRI along with the classroom envelopes. All survey materials should be boxed, and the boxes should be labeled sequentially (i.e., one of three, two of three, etc.). Please email PPRI at txschoolreturns@ppri.tamu.edu when you are ready to ship your materials. Materials should be sent in a single mailing. Ship to:

Texas School Survey PPRI / Texas A&M University 3833 Texas Avenue South, Suite 130 Bryan, TX 77802

Survey Coordinator's Responsibilities

1. Distribution of the Survey Administration Guide (one week before administration)

The *Survey Administration Guide* enclosed in this mailing is designed to instruct the individuals who will administer the survey. Please distribute the Guide to all survey administrators (i.e. teachers). Check for understanding and make sure all questions are answered.

2. Distribution of Survey Instruments and Classroom Envelopes

If the materials are <u>not</u> pre-packaged:

- a) Count out a set of surveys for the appropriate number of students in each participating class;
- b) Place each set of surveys in a classroom envelope;
- c) Label each classroom envelope to indicate which class it is along with **the campus name**. Do **not** seal the envelopes.
- d) Ensure each classroom envelope contains a copy of the *Survey Administration Guide*.

On day of survey administration:

Distribute envelopes filled with the correct number of surveys and a copy of the *Survey Administration Guide* to each survey administrator.

3. Packaging the Completed Surveys for Delivery to PPRI

After the survey has been administered, teachers will be instructed to seal the completed survey forms in the envelopes. Unused blank forms should be kept together **outside the envelope**. Teachers should not leave the room with the sealed envelopes. Rather, someone who did not participate in the actual survey administration should collect the envelopes.

As the Survey Coordinator, you should clearly designate a central location where the envelopes and surveys should be sent. Completed surveys should remain in the sealed envelopes, and the envelopes should be grouped together and **clearly labeled** with the campus name. **Blank surveys should be returned** to PPRI along with the classroom envelopes. All survey materials should be boxed, and the boxes should be labeled sequentially (i.e., one of three, two of three, etc.). Please email PPRI at txschoolreturns@ppri.tamu.edu when you are ready to ship your materials. Materials should be sent in a single mailing. Ship to:

Texas School Survey PPRI / Texas A&M University 3833 Texas Avenue South, Suite 130 Bryan, TX 77802

Online Survey Coordinator's Responsibilities

1. Distribution of the Survey Administration Guide (*one week before administration*)

The *Online Survey Administration Guide* enclosed in this mailing is designed to instruct the individuals who will administer the survey. Please distribute the Guide to all survey administrators (i.e. teachers). Check for understanding and make sure all questions are answered.

2. Distribution of Online Survey Tokens and Classroom Envelopes

If the materials are <u>not</u> pre-packaged:

- a) Count out a set of online survey tokens for the appropriate number of students in each participating class;
- b) Place each set of online survey tokens in a classroom envelope;
- c) Label each classroom envelope to indicate which class it is along with **the campus name**. Do **not** seal the envelopes;
- d) Ensure each classroom envelope contains a copy of the *Online Survey Administration Guide*.

On day of survey administration:

Distribute envelopes filled with the correct number of online survey tokens and a copy of the *Online Survey Administration Guide* to each survey administrator.

3. Packaging the Materials for Delivery to PPRI

After the survey has been administered, teachers will be instructed to seal the completed survey forms in the envelopes. Unused online survey tokens should be kept together **outside the envelope**. Teachers should not leave the room with the sealed envelopes. Rather, someone who did not participate in the actual survey administration should collect the envelopes.

As the Survey Coordinator, you should clearly designate a central location where the envelopes and online survey tokens should be sent. Completed online survey tokens should remain in the sealed envelopes, and the envelopes should be grouped together and **clearly labeled** with the campus name. **Unused online survey tokens should be returned** to PPRI along with the classroom envelopes. All materials should be boxed, and the boxes should be labeled sequentially (i.e., one of three, two of three, etc.). Please email PPRI at <u>txschoolreturns@ppri.tamu.edu</u> when you are ready to ship your materials. Materials should be sent in a single mailing. Ship to:

Texas School Survey PPRI / Texas A&M University 3833 Texas Avenue South, Suite 130 Bryan, TX 77802

Survey Administration Guide

Your school has elected to participate in the *Texas School Survey of Drug and Alcohol Use*. The survey is sponsored and designed by the Texas Department of State Health Services (DSHS) and is facilitated by the Public Policy Research Institute (PPRI) at Texas A&M University. You will be administering the survey in one or more classrooms at your campus. PPRI has prepared this Survey Administration Guide to provide information and instructions for conducting the survey.

• Each classroom envelope should have a sufficient number of surveys to accommodate survey administration in the designated classes. If necessary, additional surveys should be requested from the survey coordinator at your campus. Please only administer the survey to the class listed on the label; as these are the classes that received parental notification.

• Please review the Classroom Identification label on the front of your envelope. It is very important that you write the **campus name** (if it is not already written on the label), **the number of students enrolled in your class, and the number of students absent on the day of the survey** on this label.

• Please read all instructions carefully before administering the survey. It is important that these procedures are followed so that administration of the survey is uniform throughout each school. Please stress to the students that their responses are **entirely anonymous**.

• Your attitude towards this survey is extremely important. If students sense the importance of this information, they will take the survey more seriously.

• In addition, your physical position in the classroom may influence the way students answer questions. While students are taking the survey, do not walk around the room. Please sit or stand in a part of the room away from students.

• Try to keep students as quiet as possible throughout survey administration. If students are allowed to talk about the contents of the survey or their own experiences, peer influence could cause students to either inflate or under-report their own drug and alcohol habits.

• The survey should take approximately 30-45 minutes to administer.

• To maintain student confidentiality, do not view completed survey instruments.

• Students must use a #2 pencil. Be prepared to provide pencils to students who may not have one. Surveys completed in pen or marker cannot be processed.

Survey Administration Procedure

1.) Before handing out surveys, please tell students the following:

"This survey is for the Texas Department of State Health Services. Survey results will be used for evaluating and planning substance abuse programs for students in grades 7 through 12. No student is required to participate in this survey. This survey will ask questions about your experiences with drugs and alcohol. Do not turn the pages or begin answering questions until we have gone over the survey instructions."

2.) Make sure all students have a #2 pencil to complete the survey. Hand out the surveys and please tell students the following:

"I cannot answer questions about specific substances or tell you what questions mean. If you are not familiar with a substance listed on the survey, mark the category 'Never heard of it.""

3.) Go over the instructions listed on the front of the survey booklet. Be sure to read aloud the **Introduction**, **Directions**, and **Example Question**.

4.) Please emphasize the following points to the students:

- This survey is completely voluntary.
- No one will know how individual students answer questions.
- If you do not feel comfortable answering a question or feel you cannot answer a question honestly, leave it blank.
- A drink means a can or bottle of beer or wine cooler, a 4 ounce glass of wine, a shot of liquor, or a mixed drink.

5.) If students refuse to take the survey, have them work quietly at their seat or send them to an area designated by the Survey Coordinator at your campus/district.

6.) Collect all completed surveys and place in the envelope. Please do not view completed surveys. PLEASE DO NOT PUT UNUSED SURVEYS IN THE ENVELOPE.

7.) <u>Please verify the completion of the Classroom Identification label</u> on the front of your classroom envelope. It is very important that the **campus name**, **number of students enrolled in your class, and number of students absent** is written on this label.

8.) Return classroom envelope and unused surveys as instructed by the Survey Coordinator at your campus/district.

Texas School Survey of Drug and Alcohol Use

Online Survey Administration Guide

Your school has elected to participate in the *Texas School Survey of Drug and Alcohol Use*. The survey is sponsored and designed by the Texas Department of State Health Services (DSHS) and is facilitated by the Public Policy Research Institute (PPRI) at Texas A&M University. You will be administering the survey in one or more classrooms at your campus. PPRI has prepared this Survey Administration Guide to provide information and instructions for conducting the survey.

• Each classroom envelope should contain a small piece of paper for each student with a number, which is an online survey token. If necessary, additional online survey tokens should be requested from the survey coordinator at your campus. Please only administer the survey to the class listed on the label; as these are the classes that received parental notification.

• Please review the Classroom Identification label on the front of your envelope. It is very important that you write the **campus name** (if it is not already written on the label), **the number of students enrolled in your class, and the number of students absent on the day of the survey** on this label.

• Please read all instructions carefully before administering the survey. It is important that these procedures are followed so that administration of the survey is uniform throughout each school. Please stress to the students that their responses are **entirely anonymous**. The tokens are completely random and there is no way to know which student responded to a particular survey.

• Your attitude towards this survey is extremely important. If students sense the importance of this information, they will take the survey more seriously.

• Survey responses must be kept private; therefore students should be reminded to not look at the computer screens of other students.

• In addition, your physical position in the room may influence the way students answer questions. While students are taking the survey, do not walk around the room. Please sit or stand in a part of the room away from students.

• Try to keep students as quiet as possible throughout survey administration. If students are allowed to talk about the contents of the survey or their own experiences, peer influence could cause students to either inflate or under-report their own substance use habits.

• The survey should take approximately 45 minutes to administer.

Texas School Survey of Drug and Alcohol Use

Online Survey Administration Procedure

1.) Have all participating students enter the following address into their web browser: http://txss.tamu.edu

(After this step is complete, students need to click the button on the center of the web page to be directed to the main survey page)

- 2.) Before handing out the online survey tokens, please tell students the following: "This survey is for the Texas Department of State Health Services. Survey results will be used for evaluating and planning substance abuse programs for students in grades 7 through 12. No student is required to participate in this survey. This survey will ask questions about your experiences with drugs and alcohol. Please do not begin answering questions until we have gone over the survey instructions."
- 3.) Hand out the online survey tokens and please tell students the following:
 - This is a survey that measures tobacco, drug, and alcohol use and other information relating to tobacco, alcohol, inhalant, and drug use;
 - This survey is being given to as many as 200,000 students in the state of Texas;
 - There is no way for anyone to know how you respond to the questions;
 - You can skip any questions or not take the survey at all if you do not want to. There is no penalty if you skip questions or leave the survey blank;
 - On the survey, a drink means a can or bottle of beer or wine cooler, a 4 ounce glass of wine, a shot of liquor, or a mixed drink;
 - I cannot answer questions about specific substances or tell you what questions mean;
 - If you are not familiar with a substance listed, mark the category "Never heard of it."
 - At the end of the survey, please make sure you click the 'Submit' button

If you feel you need to talk with someone about problems with tobacco, inhalants, alcohol, or drugs, please call, toll free,: 1-877-9-NO-DRUG (1-877-966-3784) for immediate and confidential help, 24 hours a day, seven days a week. This study has been reviewed and approved by the Institutional Review Board - Human Subjects in Research, Texas A&M University. For research-related questions regarding subjects' rights, the Institutional Review Board may be contacted at (979) 458-4067 or irb@tamu.edu.

6.) Tell the students to type the number on their paper in the token box and click 'ENTER'. The students will then need to read the instructions and click 'NEXT' to proceed to survey questions.

7.) If students refuse to take the survey, have them work quietly at their seat or send them to an area designated by your campus coordinator.

8.) Collect all papers with the online survey tokens and place in envelope. <u>Please verify the completion of the</u> <u>Classroom Identification label</u> on the front of your classroom envelope. It is very important that the campus name, number of students <u>enrolled</u> in your class, and number of students absent is written on this label.

9.) Return classroom envelope and unused online survey tokens as instructed by the Survey Coordinator at your campus/district.

Appendix D Computation of Sample Weights

Weighting the Texas School Survey of Drug and Alcohol Use

The weights for the state sample of the Texas Schools Survey of Drug and Alcohol Use are calculated in a multistage process. The steps below describe this process and are executed individually for each HHSC region. Once all of the region weights are produced using the steps below, the individual R# weights are appended together into the final weight variable used for statewide analysis - wt2.

- Campus Weight
 - Probability of each school being sampled
 - A=Total number of "adjusted" students in school (over/under-sampled)³
 - B=total "adjusted" population in region
 - D=total number of schools sampled
 - School's probability X=(A*D)/B
 - Raw weight
 - H= 1/X
- Student Weight
 - Probability of each Student sampled in school
 - G=Number of students in grade
 - C= Number of students sampled in grade
 - Student Weight Y=G/C
 - If Y<1, then replace Y=1
 - Weight
 - Weight W=Y*H
 - Extreme outliers are trimmed for W to reduce their impact
- Post Hoc Weight
 - Adjustment for grade & ethnicity distribution
 - S= Region ethnicity in grade population
 - T= Region ethnicity in grade population after applying weight W
 - Final region weight $R# = W^*(S/T)$
 - Extreme outliers are trimmed for R# to reduce their impact

³ "(over/under-sampled)" refers to the increased probability attached to students in certain schools such as border schools and junior high campuses as discussed in the "Selection of Campuses" section of the report.