Texas Agricultural Extension Service



People Helping People.



Closeup of bermudagrass turf mowed with a dull mower (note frayed leaf blades).



Brownpatch, a fungus disease, St. Augustine turf.



St. Augustine grass tillers, healthy vs. brownpatch infected.

Lawn culture originally was considered an art rather than a science. Many lawn cultural practices evolved through experience and observation and were passed from generation to generation. Most of the scientific developments in turfgrass culture such as new grass varieties, specialty fertilizers, pesticides and equipment have been developed in the past decade. Grasses, chemicals and equipment are continually changing to meet the needs of the turf manager. Through experience and observation, trial and error, or research and demonstration, basic principles have been developed for lawn culture whether it be for ornamental, functional or recreational use.

Mowing Affects Growth

Density, texture, color, root growth and other measures of turf quality are influenced by mowing. Grass species and varieties differ in their mowing requirements. Bermudagrass should be mowed shorter than St. Augustine grass because rhizomes and leaf production in bermudagrass are stimulated by LAWN CARE

Richard L. Duble* *Extension turfgrass specialist, The Texas A&M University System.

closer mowing. St. Augustine turf becomes quite stemmy if mowed too close because it does not have rhizomes and the stems are much larger than those of bermudagrass.

The depth of the root system of a turfgrass is proportional to the mowing height. The shorter the mowing height, the shorter the root system. Thus, unless the use of the turf area dictates the mowing height, such as a putting or bowling green, the grass should be mowed as high as practical. For example, common bermudgrass should be mowed at 1 to $1\frac{1}{2}$ inches high and St. Augustine grass at 2 to $2\frac{1}{2}$ inches. Also, grasses growing in partial or dense shade should be mowed higher than those grown in full sunlight.

Mowing frequency is another factor that affects turf appearance. When a turf is mowed frequently, only a small percentage of the leaf area is removed each time. As a general rule, the shorter the mowing height, the more often the grass should be mowed. For instance, berumdagrass mowed at $\frac{1}{2}$ inch re-

A lawn infected with St. Augustine decline.



St. Augustine grass leaf blades from healthy, S.A.D. Infected (Center) and iron deficient turf (Right).

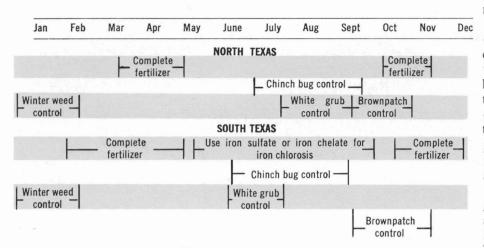
quires three or more mowings per week, while grass mowed at 1 inch requires mowing every 5 days. St. Augustine grass mowed at 2 inches requires mowing at 7 to 10 day intervals. Another general guideline is to remove no more than 30 to 40 percent of the growth at any single mowing.

Grass clippings contribute valuable plant nutrients and organic matter to the soil when left to decompose in the turf. Removing these clippings depletes the soil of nutrients and organic matter. However, if the mowing frequency is not adequate, large amounts of clippings will remain on the surface after mowing and should be removed for appearance and to prevent smothering the grass. Mowing height and frequency should be timed so that the grass clippings may be left to decompose.

Watering Needed in Most Areas

Watering is essential to maintain a green turf in most areas of Texas. Thorough and infrequent watering is the best practice. Lawns watered thoroughly and infrequently devel-





op a deeper root system and have a lower water use rate than lawns watered lightly and frequently.

Lawns with a thatch layer present a special watering problem. Dry thatch resists water and causes localized dry spots. Water tends to run off heavily thatched turf rather than move into the soil. Under these conditions light, frequent watering may be necessary to prevent excessive run-off.

Fertilize According to Soil Test Results

Nitrogen is the nutrient required in the largest amount by turfgrasses. Turfgrasses respond to nitrogen in a number of ways, including density, darker green color, greater drought resistance, faster recovery rate and greater traffic tolerance. However, too much nitrogen fertilization can lead to problems such as thatch accumulation, increased insect and disease susceptibility and excessive mowing requirements.

As a general guideline St. Augustine grass requires 3 to 4 pounds of nitrogen per 1,000 square feet per year to maintain desirable color and density. Most of the nitrogen should be applied in the spring and late fall. Fall fertilization should consist of a complete fertilizer or should conform to soil test recommendations. Bermudagrass requires 4 to 6 pounds of nitrogen per year to maintain color and density. Again, spring and fall applications should be the heaviest (2 pounds per 1,000 square feet per application) with applications of 1 pound per 1,000 at 60-day intervals if a darker color is desired. These guidelines assume that grass clippings are not removed following each mowing. If clippings are removed, higher fertilization rates will be required.

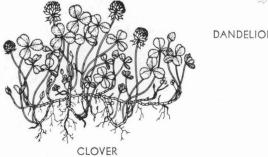
Healthy Turf Discourages Weeds

A vigorous turf is the best control for weeds. Broad-leaved weeds and weedy grasses usually are not a problem when a well-adapted turfgrass is properly established, fertilized, mowed and watered. Weeds will invade thin, weak stands of grass. Killing weeds with chemicals will not keep them out unless followed by management practices that encourage the grass to grow



CRABGRASS vigorously enough to compete favorably with the weeds. Regular, frequent mowing con-

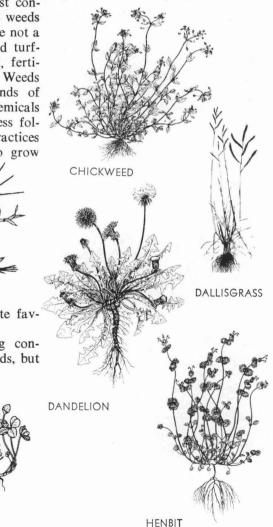
trols many common turf weeds, but



herbicides are suggested for use in many turf weed situations.

Effective and safe use of herbicides is dependent on a number of considerations: (1) identification of the weeds to be controlled; (2) selection of an approved herbicide that is effective on such weeds; (3) consideration of possible damage to the turfgrass, trees, shrubs and other plants; (4) application at the proper rate, time and method and (5) observing label precautions for use.

Herbicides to control weeds after growth has begun (postemergence) should be applied when weeds are immature and growing rapidly. Treatments usually are not effective when applied to weeds that are maturing or growing slowly because of drought or approaching maturity. Herbicides suggested for preemergence control of weeds must be applied before the annual weed seed germinate and begin growth.



(Reprinted from Texas Horticulturist, Vol. 1, No. 4, Winter 1975.)

Table 1. Chemical control of insects.*

Cultivation Takes Many Forms

To alleviate compaction and increase the movement of air and water into the soil, mechanical aeration may be necessary. Coring, spiking and grooving equipment is available for aeration of compacted lawns. Aeration in the spring and fall to correspond with fertilization dates would be ideal from the viewpoint of root development, thatch decomposition and water infiltration. However, if traffic is limited, annual or less frequent, aeration may be satisfactory.

Chemical aerators such as wetting agents may be practical in special circumstances. For example, water infiltration in a turf with a heavy thatch layer may be increased by a wetting agent, since a dry thatch layer is difficult to wet. Also gypsum may improve aeration in a soil that has developed a high sodium content as a result of poorquality irrigation water. However, these materials are effective only when these conditions exist.

Mechanical dethatching of a turf with vertical mowing units or by scalping the turf each spring is also an effective cultivating practice. The material brought to the surface by the vertical mower should be removed from the turf. Scalping the turf by lowering the mowing unit by $\frac{1}{2}$ to 1 inch at the first mowing in the spring and removing the residue also is an effective method of dethatching.

Topdressing with a soil or a soil mixture is another effective method of cultivation. A sandy loam soil or a soil-organic mixture should be used for topdressing a turf. Generally $\frac{3}{4}$ to 1 cubic yard of topdressing per 1,000 square feet is recommended.

Pests Must Be Controlled

Preventive maintenance to include recommended cultural practices will minimize pest problems. Likewise, the use of recommended fungicides, insecticides and preemerge herbicides before development of diseases, insects and weeds can prevent many pest problems. However, even with the best management, pests can become a problem because of certain environmen-

Insect	Insecticide	Remarks		
Armyworms, cutworms and sod webworms	Carbaryl (Sevin), diazinon, trichlorfon (Dylox, Proxol)	Evening applications are pre- ferred. Do not water or mow lawn for 48 hours after application.		
Chinch bugs	Aspon, diazinon, chlorpyrifos (Dursban), Isofenphos (Oftanol)	Apply when damage appears. Water before and after treatment with gratular materials.		
White grubs	Diazinon, Oftanol, Dursban	Drench with water after treatment.		
Bermudagrass mites	Diazinon	Use spray formulations and wet grass thoroughly using 3 to 5 gallons water per 1,000 square feet.		
Ants	Diazinon, Oftanol, Dursban	Spot treat mounds or nesting areas.		
Chiggers (redbugs)	Sulfur dust	Repellants are more effective.		

*For additional information see Extension publications L-1131, L-1223, L-1244, L-1330 and L-1540.

Table	2.	Chemical	control	of	turf	grass	diseases.*	

Disease	Fungicide	Remarks Begin treatment in early fall on St. Augustine grass.		
Brownpatch	Benomyl (Tersan 1991), chlorothalonil (Daconil), cycloheximide + Thiram (Actidione-Thiram), maneb + zinc ion (Fore), PCNB (Terraclor), iprodione (Chipco 26019), triadimefon (Bayleton)			
Leaf spot	Captan, Daconil, Actidione-Thiram, Dyrene, Fore, Chipco 26019	Several applications at 7-day intervals required for control.		
Dollar spot	Tersan 1991, Daconil, Chipco 26019, Bayleton	Same as above		
Pythium blight	Terrazole (Koban), metalaxyl (Subdue), propamocarb (Banol)	Same as above		
Fusarium blight	Tersan 1991, Bayleton	Same as above		

Table 3. Chemical weed control in turfgrasses.*

Weed	Herbicide	Remarks Apply only in spring or fall.		
Broad-leaved weeds: clover, chickweed, dandelion, dichondra, dock, henbit, wild onion and others	2,4-D + Mecoprop (MCPP) + dicamba (Wipe-out and others), 2, 4-D + dicamba (Banvel), MCPP + chlorflurenol (Weed-B-Gon for Southern Grasses)			
Annual grasses:	glyphosate (Roundup)	Use only on dormant bermudagrass.		
Winter annuals:				
annual bluegrass	Benefin (Balan), DCPA (Dacthal), diphenamid (Enide), Simazine	Apply in early fall before weed germination.		
Summer annuals: crabgrass	Balan, Betasan, Dacthal, Enide, Simazine	Apply in early spring before weed germination.		
	DSMA, MSMA	Apply after weeds germinate. Do not use in St. Augustine or centipede grass lawns		
Perennial grasses: dallisgrass	DSMA, MSMA	Do not use on St. Augustine grass. Spot treat dallisgrass in St. Augustine grass. Repeat applications in 10-14 days.		



Chinch bug damage in a St. Augustine lawn. Chinch bugs from immature stages to adult. (Right to Left)

> tal conditions. For example, prolonged summer drouths favor leafspot diseases, chinch bugs and white grub, while cool and wet conditions in early fall favor occurrences of brownpatch and armyworms.


> When preventive measures do not check the development of pests, a control pesticide is recommended.

Insects Pose Problems

Insecticides should be used when insect populations reach levels that damage the turf. Since most insects have a weak link during their life cycle, timing of application of the insecticide is as important as the choice of chemical. Effective con-

trol also is dependent upon insuring contact between the insect and the insecticide. Thus, soil-inhabiting insects such as white grub require drenching the insecticide into the soil; foliage-feeding insects such as sod-webworms and armyworms require foliar applications with no irrigation for at least 24 hours. Chinch bugs are intermediate in that they inhabit the thatch layer. Effective control of chinch bugs requires drenching of the turf before applying the insecticide, followed by a light irrigation to wash the insecticide into the thatch layer.

No single insecticide controls all insect pests found in turf. Identify



White Grub Damage. White grub found feeding two inches below a St. Augustine grass turf.

the specific insect before attempting control. Learn to recognize early signs of injury from insects to avoid excessive turf damage.

When using insecticides, keep in mind:

- Most insecticides are toxic to pests as well as beneficial insects.
- Residue hazards may result from drift or run-off to adjoining areas.
- Overdosages and frequent use of insecticides may result in pest resistance.
- Use only approved and recommended insecticides.
- Read and follow label instructions carefully.

Acknowledgment

The author acknowledges the assistance of the following specialists with the insect, disease and weed control recommendations: Dr. Philip Hamman, Extension entomologist; Dr. Walter Walla, former Extension plant pathologist; Dr. Rupert Palmer, Extension weed specialist.

The information given herein is for educational purposes only. Reference to commercial products or trade names is made with the understanding that no discrimination is intended and no endorsement by the Cooperative Extension Service is implied.

Educational programs conducted by the Texas Agricultural Extension Service serve people of all ages regardless of socioeconomic level, race, color, sex, religion, handicap or national origin.

Issued in furtherance of Cooperative Extension Work in Agriculture and Home Economics, Acts of Congress of May 8, 1914, as amended, and June 30, 1914, in cooperation with the United States Department of Agriculture. Zerle L. Carpenter, Director, Texas Agricultural Extension Service, The Texas A&M University System. TURF 4 30M-5-86, Revision