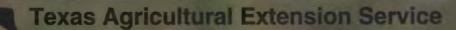
TXD Z TA245.7 B873 B-1501



Managing Soybean Insects

B-1501

was Agricultural Extension Service • The Texas A&M University System • Zerle L. Carpenter, Director • College Station, Texas

Table Of Contents

	5-
Rest Management Principles	5
Amicty Selection	•
inspecting Soybean Fields for Insects and Damage	•
Ground Cloth Method	
Vertical Beat Sheet Method	í
Sweep Net Miethod	E
Plant Damage	ł
codling and Early-Season Pests	;
Threecomered alfalfa hopper	5
Saltmarsh caterpillar	5
Mamyworms and beet armyworms	5
Lesser cornstalk borer	5
Mid-to Late-Season Pests	5
Threecomered alfalfa hopper	5
Roliage-Reeding Pests	5
Stink Bugs	5
Corn carworm	5
Soybean stem borer	5
Accasional Pests	5
Biological Control	5
Microbial Insecticides and Insect Growth Regulators	7
nsecticide Application Methods	7
rotecting Bees and Other Pollinators from Insecticides	7
oviscan Insect Control Suggestions (chart)	3
Conversion Table	\$
Cover Planto Saltmarsh Caterbiller	

Soybean Insect Control Suggestions

Bastiaan M. Drees and Michael O. Way*

Insects that feed on soybeans are numerous and they pose a threat to yield and quality. The frequency of pest damage and, thus, the need for chemical control, differs in the various production areas from season to season. In Texas, the greatest potential for economic pest loss exists in Gulf Coast and Lower Rio Grande Valley counties. The inconsistency in damaging pest populations clearly underlines the importance of regular field inspections and the use of established economic thresholds or action levels.

Pest Management Principles

The term "integrated pest management" applies to a philosophy used in the design of insect, mite, disease and weed pest control programs. It encourages the use of the most compatible and ecologically sound combination of effective available pest suppression techniques. The pest management concept rests on the assumption that pests will be present to some degree in a production system. The first line of defense against them is prevention through the use of good agronomic practices or cultural methods which discourage pest development. Furthermore, properly selected control measures are implemented only when pest populations reach levels at which crop damage suffered could result in losses greater than the cost of the treatment. This potentially injurious population or plant damage level, determined through regular field scouting activities, is called an economic threshold level or action level. Precise timing and execution of each production operation is essential. In short, pest management strives to optimize rather than maximize pest control efforts.

Economic thresholds or action levels presented in this publication are intended to be used only as rules of thumb. Several factors affect the level of damage soybean plants can tolerate before the cost of implementing a pest suppression tactic, such as the use of an insecticide, becomes profitable. These factors include the anticipated market value and yield of the crop, and the cost of the treatment. In general, when the market value of soybeans is high and/or the cost of control is low, economic threshold levels may actually decrease (fewer pests or pest damage can be tolerated). Threshold levels presented here may also change with the growing season, the presence of different pests, the type of damage, the plant growth stage and general plant vigor.

Variety Selection

Some soybean varieties, such as Centennial, are known to suffer more damage from certain pests (particularly caterpillar feeding damage) than others. A new variety called Crockett has been shown to be resistant or tolerant to several of the major pests in the Texas soybean arthropod complex. Data on the yield potential for soybean varieties adapted to various areas of the state are available from your local county Extension agent. Selection of varietal maturity group also influences the potential for arthropod pest damage and the need to treat. Group IV varieties mature early and may escape potentially heavy damage from many of the late-season soybean pests. Late-maturing soybean varieties (Group IX) are most vulnerable to caterpillar and stink bug damage and may require more insecticide applications than earliermaturing varieties.

Inspecting Soybean Fields for Insects and Damage

Insect populations in soybean fields can change rapidly. Growers should check fields at least once and preferably twice a week to determine the species present, pest density and amount of damage.

Populations of most insects can be estimated by the ground cloth method or with a sweep net. The ground cloth method is more accurate and works well for simpling stink bugs and caterpillars in row beans when the soil is dry. In broadcast beans, or when the soil is wet, the sweep net is more convenient. The sweep net method requires less time but is less accurate, especially when plants are small or wet, or when the canopy is dense. Plant damage estimates also are useful in making marragement decisions.

Ground Cloth Method: This technique is primarily used to survey for stink bug and caterpillar population levels, but is also useful for determining numbers of other species before and after pesticide applications. Equipment consists of an off-white cloth measuring 36 x 42 inches. Staple a thin strip of wood, approximately 1/2 x1 inch wide, to each short side of the cloth. Select a random site in the field and unroll the cloth from one row over to the next row. Vigorously shake the plants from both rows bordering the cloth using both hands and fore arms. In this way, two 3-row-foot sections (6 feet total) can be sampled simultaneously for insects. Count the number of insects that fall on the cloth. Repeat the process in at least five locations in the field (30 feet of row sampled) and sum the counts to get the number of each species per 30 row feet. If the resulting populations are close to threshold levels or if the field is very large, increase the number of samples to increase confidence

3


^{*} Extension Entomologist and Assistant Professor, Entomology, The Texas A&M University System.

in the results. This method is not useful in drill or broadcast planted soybean fields.



Ground cloth sampling method

Vertical Beat Sheet Method: The vertical beat sheet (VBS) is another method for sampling insect populations. This device is contructed of galvanized metal flashing or similarly stiff material, 36 inches wide and crimped to provide a beating surface 34 inches tall and a collecting trough 4 inches wide. For sampling, the trough is positioned at the base of row-planted soybean plants and arthropods are removed along 36 inches of row by shaking and beating the foliage against the vertically positioned surface. Dislodged arthropods slide into the trough where they can be counted in the field or poured into a container to be counted elsewhere. The entire sampling process can be accomplished without kneeling down between the rows, and can be used to sample weedy fields, fields with standing water in the rows and fields planted on narrow rows or drill-planted soybean fields (although threshold levels may need to be adiusted).



Vertical beat sheet sampling method

Sweep Net Method: A standard 15-ir in diam sweep net is commonly used for sampling insects on sovbeans. A sampling unit of 10 consecutive (180- degree) sweeps, made while walking through the field, has proved to be effective. The net is swung from side to side with each step. After 10 successive sweeps the insects are identified and counted as they are removed from the net. Repeat the sampling procedure at a minimum of 10 random sites and sum the counts of each species per 10 sweeps to determine the number of insects per 100 sweeps. Increasing the number of samples taken from a field increases the accuracy and reliability of the population estimates. If the population estimates are close to threshold levels, or if the field is large, increase the number of samples to increase the accuracy of the results obtained. Economic threshold levels developed for this sampling method are for row-planted soybeans only and should not be used if row spacings are less than 30 inches. Use of a sweep net, however, is one of the few methods capable of sampling arthopods in drill- or broadcastplanted soybean fields.



Sweep net sampling method


Plant Damage: Insects damage soybean plants in four ways. Underground, chewing insects can feed on germinating seedlings or roots, causing the plants to lose vigor, wilt or die. Above ground, stems can be damaged by tunneling larvae or girdled by the threecornered alfalfa hopper. Foliage can be damaged by chewing caterpillars and beetles, or by the feeding of mites, aphids and thrips. Finally, pods can be hollowed out by corn earworms and seed malformed and discolored by stink bug sucking damage. Estimating the level of insect related plant damage is essential in determining the need for control measures.

Insects that feed on seedling soybeans are important only if stands are damaged to the extent that yields are reduced. Four to 8 seedlings per row foot are sufficient to make optimum yields. Uniform removal of seedlings is not as detrimental as the removal of all seedlings in portions of a row. To determine stand loss from early-season pests, count the numbers of healthy and damaged seedlings in 3 row feet at randomly selected locations in the field. Threecomered alfalfa hoppers girdle the main stems sybean plants prior to bloom. These girdles first appear as slight indentations and later as swellings encircling the entire main stem. Randomly selected row-foot sections should be examined for fresh damage early in the season (3- to 10-inch plants) at several locations in the field.

Estimation of foliage loss from the feeding of caterpillars and beetles is made by visual observation. Examine randomly picked individual leaflets and estimate the percent leaf surface missing in each (see guide for estimating percent defoliation). Be sure to sample all levels of the canopy evenly. Add these estimates together and divide by the total number of leaves examined to determine the percent defoliation for the different areas of the sampled field. Research has shown that slight leaf-feeding injury may actually increase yield somewhat. However, for more severe damage (10 to 50 percent defoliation), every 10 percent loss of soybean leaf surface area results in a 2-bushel decrease in yield.

Pod damage is not sampled directly. Insect populations which cause pod damage are estimated using sweep net or ground cloth techniques.

If the damage estimates are close to threshold levels, increase the number of samples to determine the level of plant damage. Larger sample units generally increase the accuracy of the results obtained.



Guide for Estimating Percent Defoliation

Seedling and Early-Season Pests

Threecornered Alfalfa Hopper: The threecornered alfalfa hopper is present in soybean fields from the seedling stage through maturity. Feeding activity during the seedling stage results in girdled main stems; in later growth stages petioles are girdled. Plants damaged in early growth stages may not be noticed until they are much older and heavier. Because of damaged stems, plants may lodge when stressed by winds, rain or cultivation equipment. The restricted flow of nutrients in girdled plants can reduce the number of pods produced. However, this type of damage rarely reduces field yield because healthy plants adjacent to damaged lower-yielding plants compensate by producing higher yields. This is a phenomenon known as "plant stand compensation." Main stem girdling is difficult to prevent with insecticide applications. A better management strategy for this type of damage is to manipulate seeding rates in order to obtain at least 6 undamaged plants per foot of row.

Saltmarsh Caterpillars: These large, hairy, yellow caterpillars migrate into the field from weed hosts early in the production season. When they are numerous, damage may be sufficient to cause some loss in plant stand near field margins. This insect is one of the major defoliators of Group IV soybean varieties. Spot or perimeter treatment may be required if infestations threaten plant stands. Woolly bear caterpillars are hairy black and red caterpillars which cause damage similar to the saltmarsh caterpillar.

Armyworms and Beet Armyworms: Armyworms are conspicuously striped caterpillars that may occur locally in high numbers. Often they develop in pastures or roadside vegetation and march in masse into fields, eving as they go. They also can develop where moths lay eggs in the field. Young caterpillars feed close together, resulting in localized skeletonization and defoliation damage.

Beet armyworms are green to brown with pale stripes along their sides, and with a conspicuous black mark on each side of the second body (thoracic) segment. They prefer broad-leaved plants, including soybeans, and are generally more difficult to kill than armyworms because they are tolerant to carbaryl, methyl parathion and parathion.

Armyworm and beet armyworm populations in the Gulf Coast region of Texas rarely cause sufficient damage to warrant treatment. However, in the northwestern portions of the state beet armyworm outbreaks do occasionally occur.

Lesser Cornstalk Borers: Soybeans in the seedling stage may be damaged by the lesser cornstalk borer. Larvae tunnel into the stem at the soil line, restricting the flow of nutrients to the upper portion of the plant and causing it to wilt and eventually die. The very active, bluish green caterpillars have brown stripes and are found inside the stem or in a silken tube just below the soil surface adjacent to the stem. These pests usually are found only in soybeans growing in well drained, sandy soils; they thrive under dry conditions.

Mid- To Late-Season Pests

Threecornered Alfalfa Hopper: Petiole girdling by adult and nymphal threecornered alfalfa hoppers during the blooming and pod-filling stages of soybean development has been shown to reduce yields. In Louisiana, control of this pest is recommended from pod set to maturity when there are three nymphs per foot or one adult per sweep.

Foliage Feeding Pests: Various caterpillars, beetles and grasshoppers feed on soybean foliage. Since all cause defoliation, they are grouped together for damage estimation purposes. These pests can occur throughout the year, but are most significant from blooming to pod fill when defoliation can cause yield reductions (see "Plant damage," p. 4). Control of these pests is complicated when several species are involved. Insecticide applications made early in the season may cause resurgent populations, necessitating additional control. Infestations of one or a combination of these species usually become important from August through September along the Upper Gulf Coast. Infestations may develop very rapidly and completely defoliate soybean fields.

Soybean loopers, velvetbean caterpillars and green cloverworms are the most common and severe defoliators of Texas soybeans. Soybean loopers are green caterpillars with two pairs of abdominal prolegs in addition to a proleg at the end of the body; they may or may not be marked with black spots. This species is difficult to control with carbaryl, methyl parathion or parathion. This species occasionally becomes abundant earlier in the season than the others, and populations are often composed of caterpillars of all sizes. Velvetbean caterpillar moths migrate into Texas each year in large numbers. Caterpillar populations can build up rapidly as a result. The larvae are green to brown with stripes along their sides, and have four pairs of abdominal prolegs. Although they are relatively easy to control with insecticides, populations often go undetected until significant damage has occurred. Green cloverworms have three pairs of abdominal prolegs. This species usually is not numerous, and low level populations are considered beneficial since they provide hosts for beneficial arthropods which may control other defoliators. However, occasional outbreaks of green cloverworms do require control.

Stink Bugs: Several species of stink bugs feed on soybeans. The **southern green stink bug** and **brown stink bug** are the most common species along the Gulf Coast of Texas, although occasionally other species such as the **green stink bug** are found. Adult stink bugs commonly move into fields when pods are beginning to fill. Stink bugs feed by inserting their mouthparts into the beans inside the pods. This feeding may reduce yield and quality of the soybeans, and increase the incidence of yeast spot seedling disease. During the pod-filling period of soybean development, high populations of stink bug nymphs can develop in the field. Since adult females deposit eggs in clusters, nymphal populations are extremely aggregated. Accurate sampling methods are required to estimate average field populations.

Corn Earworm: This pest is also known as the bollworm and soybean podworm. Female moths lay eggs on the terminal leaves of soybean plants. The young larvae feed for a few days and then move down the plant to feed on developing soybeans. Occasionally, corn earworms are detected during vegetative growth stages, but this species is not considered to be a serious defoliator. However, large populations during pod-filling stages can produce yield losses by feeding on pods. Infestations are most common where alternate hosts such as corn, sorghum and cotton are grown.

Soybean Stem Borer: These long-horned beetles are occasional pests of soybeans in the Texas High Plains. Adults are 3/8 inch long, charcoal grey beetles with long antennae. The larvae are cream-colored, legless grubs. Larvae tunnel soybean stems in July and August, eventually cutting off plants at the base. These plants may lodge and become difficult to harvest. Peak girdling activity occurs during September and October. Soybeans should be harvested as soon as possible to minimize losses to the stem borer.

Occasional Pests

Occasional early-season defoliators include cutworms, garden webworms, southern corn rootworm and banded cucumber beetles. However, their feeding rarely becomes serious enough to warrant treatment. Several grasshopper species occasionally move into the margins of fields bordered by weedy areas, and at times they require spot treatments. Also, populations of thrips, whiteflies and spider mites can produce noticeable damage to the foliage, but they rarely require treatment (See footnote 1 in the "Soybean Insect Control Suggestions" table, page 8).

Biological Control

The term "biological control" refers to the use of natural enemies to suppress pests. Biological control tactics include the conservation, augmentation and importation of natural enemies. Biological control is an environmentally safe method and is the basis for some integrated pest management programs. Many pests are exotic and have no natural enemies in Texas. Reuniting pests with their natural enemies has often provided the most dramatic and sustainable method of suppressing them. The importation of such natural enemies is classical biological control. The search for exotic beneficial organisms which can control major plant pests in Texas is a major mission of the biological control scientists within the Department of Entomology at Texas A&M University.

Pesticides kill beneficial predators, parasites and pathogens as well as pests, and can cause outbreaks of secondary pests or rapid resurgence of pests that were initially suppressed. Using nonchemical control methods, or pesticides which kill only the target pest, protects natural enemies. Some easily seen predators are spiders, lacewings, lady beetles, ground beetles, rove beetles, syrphid flies, flower flies, hover flies, true bugs (including minute pirate bugs, big-eyed bugs and damsel bugs), predatory mites and even fire ants. However, many important natural enemies are rarely seen, such as parasitic wasps and flies (more than 8,500 species), nematodes and pathogenic bacteria and fungi.

Natural populations of beneficial insects and spiders often control pests such as loopers, corn earworms and velvetbean caterpillars. Key predators in soybeans include spiders, big-eyed bugs, assassin bugs, damsel bugs and lacewings. Certain wasp and fly parasites are also important in reducing pest populations. Because most insecticides are injurious to beneficial insects, insecticide applications should be avoided unless economically damaging levels of injurious pests have been detected.

Natural enemies can be released all at once or over time to suppress pests or keep their numbers low. Also, the environment can be enhanced to favor natural enemies. Although research has shown that releases of natural enemies can be very effective in greenhouses and interiorscapes, outdoor releases are affected by unpredictable environmental conditions. Furthermore, if a second pest is unaffected by the released organism, pesticides used to control the second pest often eliminate the natural enemy of the first pest. Specific recommendations for Texas are still being developed.

Microbial Insecticides and Insect Growth Regulators

Bacillus thuringiensis (Bactec Bernam BT I, Biobit[®] FC or WP, Condor[®], Dipel[®], Javelin[®] WG, Thuricide[®] and others) is presently labeled for use on soybeans. This biological insecticide will control foliage-feeding larvae before bloom, or moderate populations after bloom initiation and during pod formation. It is not recommended where heavy populations develop during the pod-filling period. This insecticide will not control defoliating beetles, grasshoppers or pod-feeding stink bugs.

Use of products containing *Bacillus thuringiensis* requires a different approach to insect pest management. It is rather slow acting, is much more effective on smaller worms, and performs much better when applied in greater volumes of water per acre (10 to 15 gallons by ground application and 5 to 8 gallons by air). Application rates are related to thorough coverage.

The real advantage of biological insecticides lies in their ability to suppress pest species without disrupting beneficial species that contribute to natural control. But to be used effectively, there must be regular, careful field monitoring and accurate analysis of the potential for plant damage. Precise application (timing, rate and coverage) is required. Application equipment must be clean so that there is no residue of conventional insecticide to harm beneficial insects.

Diflubenzuron (Dimilin[®]) is a compound that prevents certain caterpillars from forming a new exoskeleton (skin) after molting. It is referred to as a "chitin synthesis inhibitor." Because of its mode of action, this product has been recommended for use in Florida when velvetbean caterpillar population levels are lower than the thresholds mentioned in this publication (four rather than eight small larvae per foot of row). If populations are extremely high (two to three times higher than the threshold) and/or when other pests are present (stink bugs, other caterpillar species, etc.) diflubenzuron may need to be augmented with low rates of conventional insecticides or omitted altogether.

Insecticide Application Methods

Consult the pesticide label to determine the minimum amount of water or other diluent required to attain adequate coverage. One product containing malathion (Cythion[®] Malathion ULVTM Concentrate), registered for control of grasshoppers or green cloverworms, is applied undiluted. Several products, including permethrin (Ambush[®], Pounce[®]), fenvalerate (Pydrin[®]), es-fenvalerate (Asana[®]), methomyl (Lannate[®] LV) and tralomethrin (Scout[®]), are registered for application in refined, nonvolatile vegetable oils such as cottonseed or soybean oil, in water, or in water plus an emulsifiable oil (See "Restrictions" portion of "Soybean Insect Control Suggestions.") Using vegetable oil, which is approved for aerial application, may provide some advantages such as a longer period of residual activity, increased coverage, less drift and more acreage treated with each tankful. However, special modifications of application equipment are required and proper calibration is extremely important.

Spray applications are most effective and hazards minimized when wind velocity does not exceed 15 miles per hour. Nozzle size and number, ground speed and pump pressure influence the rate of output per acre; therefore, calibrate the sprayer carefully to insure application of the recommended rate. For ground applications, one nozzle per row usually is adequate for young plants, but two to three nozzles per row may be desirable on larger plants to obtain thorough coverage. For best results with aerial applications, flag swaths so they meet or overlap. Do not fly higher than 15 feet above the plant canopy to insure less drift and maximum coverage. When making any insecticide application, follow label directions. For calibration and safety information refer to MP-1289, "Using Pesticides-Private Applicator Manual."

Protecting Bees and Other Pollinators From Insecticides

Pollenation is extremely important in producing many seed crops such as alfalfa, clover and vetch. Honey bee pollination also is critical in the production of cucurbits throughout the state, and supplements native pollinators. Where pollinating insects are required for flower fertilization, the crop producer, insecticide applicator and beekeeper should cooperate closely to mimimize bee losses. Using the following guidelines:

- 1. Apply insecticides, if practical, before bees are moved into fields or adjacent crops for pollination. When bees are in the vicinity, evening applications after bees have left the field are less hazardous than early morning applications.
- 2. Where insecticides are needed, consider their toxicity. "Highly toxic" insecticides should be applied only in late evening or early morning when bees are not foraging. Insecticides categorized as "moderately toxic" or "relatively nontoxic" should be applied in late evening or early morning when bees are not foraging.
- 3. To prevent heavy losses of bees, don't spray any insecticide directly on colonies and avoid insecticide drifting. Bees often cluster on the fronts of their hives on hot evenings. Pesticide drift or direct spray at this time generally results in high levels of mortality.

			B			
Pests ¹	Economic threshold	insecticide	Rate ² (active ingredient/acre	harvest	livestock grazing or feeding ³	Remarks
Cutworms	When stands are threat- ened. Six healthy seedlings	Bacillus thuringiensis (Biobit [®] , Javelin [®] WG		0	0	Direct spray to base of plants and to soil several inches or
673	per foot of row are sufficient to make optimum yields.	and others) (see remarks in text)	see labels for rates			each side of rows. See restric tions.
		carbaryl (Sevin®)	1.0 to 1.5 lbs.	0	0	
Contract of		chlorpyrifos (Lorsban [®] 4E	0.5 to 1.0 lb.	28	X	
		es-fenvalerate (Asana®)	0.025 to 0.05 lb. 0.1 to 0.2 lbs.	21	X X	
		fenvalerate (Pydrin [®]) methyl parathion	0.1 10 0.2 105.	21 20	20	
		(climbing cutworms only) (Methyl Parathion 4E)	0.38 to 1.0 lb.	20	20	
		(MP-4EC)	0.38 to 0.5 lb. 0.25 lb.			
		(Methyl Parathion 7.5) permethrin (Pounce [®])	0.25 lb.	60	Y	
		thiodicarb (Larvin [®])	0.5 to 0.75 lb.	28	××	
		tralomethrin (Scout X-tra™)	0.016 to 0.024 lb.	21	×	
Lesser cornstalk borer	When stands are threat- ened.	chlorpyrifos (Lorsban [®] 4E)	0.5 to 1.0 lb.	28	x	Mix in a minimum of 10 gallons water and apply to soil surface using suitable equipment. Equivalent rates of spray re- quired per 100 feet of row for pre-plant or postemergence 4- to 12-inch band applications, are provided on the product label.
Armyworm	When stands are threat-	acephate (Orthene®)	0.75 to 1.0 lb.	14	X	See restrictions.
Fall armyworm	ened. Six healthy seed- lings per foot of row are sufficient to make optimum	Bacillus thuringiensis (Biobit [®] , Condor [®] , Javenin [®] WG and others)	see labels for rates	0	0	
An and a second and a	yields.	(see remarks in text) chlorpyrifos (Lorsban [®] 4E) carbaryl (Sevin [®])	0.5 to 1.0 lb.	28	×	
		(armyworm, fall armyworm) (yellowstriped armyworm) methomyl (Lannate [®] and	(0.5) 1.0 to 1.5 lbs. 1.5 to 2.0 lbs.	14	3 forage, 7 hay	
		Nudrin [®]) (light to moderate populations)	0.27 to 0.43 lb.			
		(light ot severe				
		populations) methyl parathion (Methyl Parathion 4E -	0.42 to 0.56 lb. 1.0 lb.	20	20	
		fall armyworm only) (MP-4EC - armyworm and fall armyworm to third instar) (Methyl Parathion 7.5 - armyworm and fall army-				
		worm) parathion (ethyl) (fall armyworm only)	0.5 to 0.8 lb.	15	15	
		thiodicarb (Larvin [®]) (fall, southern, yellow striped, etc.)	0.25 to 0.4 lb.	28	x	
6		Sulpou, etc.)				-

O

Soybean Insect Control Suggestions

00

. .

)		tralomethrin (Scout [®] X-tra™) (fall armyworm)_	0.016 to 0.024 lb.	21	×)
		trichlorfon (Dylox® 80SP)	1.0 to 1.5 lbs.	7	x	
Beet Armyworm	When stands are threat- ened. Six healthy seedlings	Bacillus thuringiensis (Condor® and others)	see labels for rates	0	0	See restrictions.
President and	per foot of row are sufficient	(see remarks in text)				
and agains	to make optimum yields.	es-fenvalerate (Asana®)	0.025 to 0.05 lb.	21	X	
		fenvalerate (Pydrin®)	0.1 to 0.2 lb.	21	x	
		methomyl (Nudrin [®]) permethrin (Ambush [®] ,	0.25 to 0.45 lb.	14	3 forage, 7 hay	
		Pounce [®])	0.1 to 0.2 lb.	60	Х	
		sulprofos (Bolstar® 6)	0.75 to 1.0 lb.	60	35	
		thiodicarb (Larvin [®])	0.25 to 0.4 lb.	28	X	
and the second sec		tralomethrin (Scout [®] X-tra™)	0.016 to 0.024 lb.	21	x	x
Saltmarsh caterpillar	Spot treat for eight worms per foot of row.	<i>Bacillus thuringiensis</i> (Javelin [®] WG, Biobit [®]	see labels for rates	0	0	See restrictions.
		and others)				
A set of the		(see remarks in text)				
the state of the second		carbaryl (Sevin®)	1.5 to 2.0 lbs.	0	0	See restrictions.
LAL AN PLEAS		chlorpyrifos (Lorsban® 4E)	0.5 to 1.0 lb.	28	X	
		es-fenvalerate (Asana®)	0.015 to 0.03 lb.	21	×	
		fenvalerate (Pydrin®)	0.05 to 0.1 lb.	21	X	
		permethrin (Ambush®)	0.05 to 0.1 lb.	60	×	
		methomyl (Lannate®		14	3 forage, 7 hay	
		or Nudrin [®])				
		(light to moderate				
		infestations)	0.27 to 0.42 lb.			
		(moderate to severe				
•			0.42 to 0.56 lb.			
Threecornered	Before bloom, when the in-	acephate (Orthene®)	(0.5) 0.75 to 1.0 lb.	14	X	Thorough coverage of plants
alfalfa hopper	festation has reduced the	carbaryl (Sevin®)	1.0 lb.	0	0	and stems is needed for early-
anana nopper	number of girdled plants to	es-fenvalerate (Asana®)	0.025 to 0.05 lb.	21	x	season control. See restric
ARRAN.	six or fewer per foot of row	fenvalerate (Pydrin [®])	(0.075) 0.1 to 0.2 lb.	21	x	tions.
L. IIIm	and nymphs are still pre-	methyl parathion	(0.070) 0.1 10 0.2 10.	20	20	10115.
a summer of the second s	sent. For mid- to late-sea-	(Methyl Parathion 4E)	0.38 to 1.0 lb.	20	20	
	son, see discussion in text	(MP-4EC)	0.38 to 0.5 lb.			
	(p. 5).	(Methyl Parathion 7.5)	0.25 to 0.5 lb.			
((p. o).	(Penncap-M)	0.5 to 0.75			
Age		sulprofos (Bolstar® 6)	0.75 to 1.0 lb.	60	35	
		thiodicarb (Larvin [®])	0.45 to 0.75 lb.	28	35 X	
		(supression, only)	0.40 10 0.70 10.	20	~	
Velvetbean	When defoliation exceeds	acephate (Orthene®)	0.5 to 1.0 lb.	14	X	Check infestations at weekly
caterpillar	40 percent prebloom, 20	Bacillus thuringiensis		0	0	intervals to determine damage
Company and the second	percent during blooming	Biobit [®] , Condor [®] , Dipel [®] ,				level. Applications may need to
	and pod fill, and 35 percent	Javelin [®] , Thuricide [®] and	see labels for rates			be repeated at 5-day intervals
Green cloverworm	from pod fill to harvest, or	others)				to achieve control. See restric-
~ -	when 1/2-inch or larger	(see remarks in text)				tions.
A MARTIN D	worms number eight or	carbaryl (Sevin®)	(0.25) 0.5 to 1 lb.	0	0	
in toward a	more per foot of row or 300	chlorpyrifos (Lorsban® 4E)	0.25 to 0.5 lb.	28	X	
		diflubenzuron (Dimilin [®])	0.03 to 0.06 lb.	21		
	per sweep (see "Microbial			21	×	
Y	Insecticides," p. 7, for thres-	es-fenvalerate (Asana®)	0.0125 to 0.025 lb.	21		
** ***	Insecticides," p. 7, for thres- hold level for difluben-	es-fenvalerate (Asana [®]) fenvalerate (Pydrin [®])	0.0125 to 0.025 lb. 0.05 to 0.1 lb.	21	×	
~~ <u>.</u>	Insecticides," p. 7, for thres-	es-fenvalerate (Asana [®]) fenvalerate (Pydrin [®]) methomyl (Lannate [®] or		21 21 14	×	
** ***	Insecticides," p. 7, for thres- hold level for difluben-	es-fenvalerate (Asana [®]) fenvalerate (Pydrin [®]) methomyl (Lannate [®] or Nudrin [®])		21	×	
~~ <u>1</u> 1 1	Insecticides," p. 7, for thres- hold level for difluben-	es-fenvalerate (Asana [®]) fenvalerate (Pydrin [®]) methomyl (Lannate [®] or Nudrin [®]) (light to moderate	0.05 to 0.1 lb.	21 14	×	
	Insecticides," p. 7, for thres- hold level for difluben-	es-fenvalerate (Asana [®]) fenvalerate (Pydrin [®]) methomyl (Lannate [®] or Nudrin [®]) (light to moderate populations)		21	X X 3 forage, 7 hay	
	Insecticides," p. 7, for thres- hold level for difluben-	es-fenvalerate (Asana [®]) fenvalerate (Pydrin [®]) methomyl (Lannate [®] or Nudrin [®]) (light to moderate	0.05 to 0.1 lb.	21 14	×	

			- 2	Days from last application to:		
Pests ¹	Economic threshold	insecticide	Rate ² (active ingredient/acre	harvest	livestock grazing or feeding ³	Remarks
		methyl parathion				
		(Methyl Parathion 4E)				
		(velvetbean caterpillar)	0.38 to 1.0 lb.			
		(green cloverworm)	1.0 lb.			
		(MP-4EC)	0.38 to 0.5 lb.			
		(Methyl Parathion 7.5)				
		(velvetbean caterpillar)	0.38 lb.	15		
		(green cloverworm)	0.5 to 1.0 lb.	60	15	
		(Penncap-M)	0.5 to 0.75 lb.		х	
		parathion (ethyl)	0.5 lb.	60		
		permethrin (Ambush®			35	
		or Pounce®)	0.05 to 0.1 lb.			
		sulprofos (Bolstar [®] 6)		28		
		(velvetbean caterpillar)	0.25 to 0.75 lb.	21	××	
		(green doverworm)	0.50 to 1.0 lb.		X	
		thiodicarb (Larvin [®])	0.25 to 0.4 lb.			
		tralomethrin (Scout [®] X-tra™)	0.012 to 0.016 lb.			
Soybean looper	When defoliation exceeds	acephate (Orthene®)	0.5 to 1.0 lb.	14	Х	See remarks.
abbage looper	40 percent prebloom, 20	Bacillus thuringiensis	0.0 10 1.0 10.	0	ô	oco romarka.
annage ioopei	percent during blooming	(Biobit [®] , Condor [®] , Dipel [®] ,		Ŭ	0	
	and pod fill, and 35 percent	Javelin [®] WG, Thuricide [®]				
and it	from pod fill to harvest, or	and others)	see labels for rates			
Link & my	when 1/2-inch or larger	(see remarks in text)				
to the second	worms number eight or	es-fenvalerate (Asana®)	0.025 to 0.05 lb.	21	X	
	more per foot of row or 150	(cabbage looper only)		-	××	
	per 100 sweeps.	fenvalerate (Pydrin®)	0.1 to 0.2 lb.	21		
	Rower in a second second frame	(cabbage looper only)			10 forage, 12 hay	
		methomyl (Lannate® or		24		
		Nudrin [®])				
		(worms up to 1/2-inch				
		long, higher rate for				
		severe infestations)	0.56 to 1.1 lbs.			
		permethrin (Ambush [®]		60	х	
		or Pounce [®])	0.05 to 0.1 lb.			
		thiodicarb (Larvin®)	0.45 to 0.75 lb.	28	X	
		tralomethrin (Scout [®] X-tra™)	0.012 to 0.016 lb.	21	X	
ean leaf beetle	When defoliation exceeds	acephate (Orthene®)		14	×	
lister beetles	40 percent prebloom, 20	(grasshoppers and				
arasshoppers	percent during blooming	bean leaf beetle)	0.25 to 1.0 lb.			
	and pod fill, and 35 percent	carbaryl (Sevin [®])	0.5 to 1.0 lb.	0	0	
	from pod fill to harvest.	chlorpyrifos (Lorsban [®] 4E)		28	X	
VI	Banded cucumber beetle	(grasshoppers)	0.25 to 0.5 lb.s			
75	(illustrated) is often present	(bean leaf beetles)	0.5 to 1.0 lb.			
J. Stewall	but rarely causes economic	es-fenvalerate (Asana [®])		21	×	
(Lowest)	damage.	(bean leaf beetle and	0.0051-0.051			
		grasshoppers)	0.025 to 0.05 lb.		×	
4 ° 1		fenvalerate (Pydrin®)		21	Х	
		(bean leaf beetle and				
		grasshoppers)	0.1 to 0.2 lb.	4.4	2 foroza 7 hav	
		methomyl (Lannate [®] and Nadrin [®])		14	3 forage, 7 hay	
		(light to moderate infestations of bean				
		leaf beetle)	0.28 to 0.42 lb.			
		ieal Deelle)	0.20 10 0.42 10.			

(

Soybean Insect Control Suggestions (continued)

10

(

)		(moderate to severe infestations of bean leaf beetle) methyl parathion	0.42 to 0.56 lb.	20	20	;
		(Methyl Parathion 4E) (blister beetles) (MP-4EC)	0.38 to 1.0 lb.			
		(blister beetles) (bean leaf beetles and	0.5 lb.			
		grasshoppers) (Methyl Parathion 7.5)	1.0 lb.			
		(blister beetles)	0.5 lb.			
		(bean leaf beetles)	1.0 lb.			
		(Penncajp-M)		60	X	
		(grasshoppers)	0.25 to 0.75 lb.			
		(bean leaf beetles)	0.5 to 1.0 lb.			
		permethrin (Ambush [®] or Pounce [®])	see labels for rates	28	Х	
		(bean leaf beetles)	0.05 to 0.1 lb.			
		thiodicarb (Larvin [®])		21	X	
		(bean leaf beetles)	0.45 to 0.75 lb.			
		tralomethrin (Scout [®] X-tra™)				
		(grasshoppers)	0.016 to 0.024			
Stink bugs	Pod formation to bean	acephate (Orthene®)	0.75 to 1.0 lb.	14	X	Check infestations weekly and
Stillk bugs	maturity – when one bug	carbaryl (Sevin [®])	0.75 to 1.5 lbs.	0	ô	repeat applications as neces-
-th 1-1	per foot of row or 36 or more	chlorpyrifos (Lorsban [®] 4E)	0.75 10 1.5 105.	28	X	sary to maintain populations
tor rod	per 100 sweeps occur.	(southern green stink bug)	1.0 lb.	20	^	below economic levels. See re-
	Stink bugs should be 1/4-	es-fenvalerate (Asana [®])	1.010.	21	х	strictions.
	inch or larger.	(southern green stink bug)	0.025 to 0.05 lb.	21	~	suicions.
	inch of larger.	fenvalerate (Pydrin [®])	0.025 to 0.05 lb.	21	х	
. , , .		methyl parathion	0.1 10 0.2 10.	20	20	
		(Methyl Parathion 4E)	0.38 to 0.75 lb.	20	20	
		(Penncap-M)	0.5 to 0175	15	15	
		parathion (ethyl)	0.5 lb.	15 28	15 X	
		thiodicarb (Larvin®)	0.45 to 0.75 lb.	28	*	
		(supression only)	0.010 to 0.010 lb	01	×	
		tralomethrin (Scout [®] X-tra™)	0.012 to 0.016 lb.	21	X	
		trichlorfon (Dylox [®] 80SP)	0.1 to 1.5 lbs.	7	X	
Corn earworm	After blooms appear when	acephate (Orthene®)	0.75 to 1.0 lb.	14	x	It is often difficult to control
(bollworm,	three or more worms per	Bacillus thuringiensis		0	0	large worms. When treatment
podworm, green	foot of row or 38 or more in	(Condor [®] , Javelin [®] WG)	see label for rates			becomes necessary, repeat
fruitworm,	100 sweeps are found. Sel-	(see remarks in text)				applications at less than 5-day
Heilothis spp.)	dom causes economic in-	carbaryl (Sevin®)	0.5 to 1.5 lbs.	0	0	intervals until the infestation is
	jury after solid canopy has	chlorpyrifos (Lorsban® 4E)	0.5 to 1.0 lb.	28	x	reduced below economic lev-
	formed.	es-fenvalerate (Asana®)	0.025 to 0.05 lb.	21	×	els. If worms are large and
		fenvalerate (Pydrin®)	(0.075) 0.1 to 0.2 lb.	21	X	emergency or salvage treat-
		methomyl (Lannate [®] or		14	3 forage, 7 hay	ments are necessary, apply at
		Nudrin [®])			e lotage, i hay	3-day intervals until the out-
		(worms up to 1/4-inch long,				break is under control, or use
		light to moderate infestations)	0.14 to 0.28 lb.			methomyl at 5-day intervals.
		(worms up to 1/2-inch long,				See restrictions.
		moderate to severe				
		infestations)	0.28 to 0.56 lb.			

Soybean Insect Control Suggestions (continued)

			2	Days from last application to:		
Pests ¹	¹ Economic threshold	Insecticide	Rate ² (active ingredient/acre	harvest	livestock grazing or feeding ³	Remarks
		methyl parathion		20	20	
		(Methyl Parathion 7.5)	1.0 lb.			
		(Methyl Parathion 4E)	1.0 lb.			
		(Penncap-M)	0.75 to 1.0 lb.			
		parathion (ethyl)	0.5 to 0.8 lb .	15	15	
		permethrin (Ambush [®] or				
		Pounce [®])	0.1 to 0.2 lb.			
		sulprofos (Bolstar [®] 6)	0.5 to 1.0 lb.	60	35	
		thiodicarb (Larvin [®])	0.25 to 0.4 lb.	28	х	
		tralomethrin (Scout [®] X-tra™)	0.016 to 0.024 lb.	21	х	

^{1/}Mexican bean beetle, Japanese beetle, thrips, lygus bug, seedcorn maggot, white grub, wireworm, aphid, leafhopper, cucumber beetle, alfalfa caterpillar, woolly bear caterpillar, painted lady (thistle caterpillar), (garden) webworm, silver-spotted skipper and two-spotted spider mite are not included in this guide as they have not been found to be pests of Texas soybeans. The Mexican bean beetle and Japanese beetle have not been found in the state.

²/Rates in parentheses are below those found on product labels, but have been shown to be effective under certain conditions by research entomologists. When using rates that differ from those listed on a product's label, the user assumes the responsibility for the effectiveness of the treatment.

^{3/}An "X" in this column indicates that livestock grazing or feeding IS NOT permitted on soybeans treated with that insecticide.

Restrictions

Refer to product labels for endangered species restrictions.

acephate - Apply in 10 to 50 gallons of water with ground equipment or in 2 to 10 gallons of water with aerial equipment.

- carbaryl Do not apply a combination of carbaryl and 2,4 DB herbicides to soybeans. Use lower rates for light to moderate populations and smaller instars and to provide maximum survival of beneficial insectsand spiders. Use higher rates for heavy populations and larger instars. For grasshopper control, use the lower rate for nymphs on small plants or sparse vegetation in wasteland, rangeland, ditchbanks, rights-of-way, pastures, hedgerows and roadsides. Use the higher (1.5 pounds AI/acre) rate for adult grasshoppers or applications to dense vegetation. Also labeled for cucumber beetles, alfalfa caterpillar, leafhoppers, thrips, webworms and painted ladies (thistle caterpillars)
- chlorpyrifos Apply as broadcast spray using either aerial or ground equipment. Retreat as necessary to maintain control. On determinate soybeans, do not make more than one application after pod set. Also labeledfor spider mite control (0.25 to 0.5 pound Al/acre). When mites and eggs are in large numbers, apply a second spray 3 to 5 days after initial treatment to control newly-hatched nymphs. Lorsban may also be applied through sprinkler irrigation systems. Do not apply more than 3 pounds AI chlorpyrifos per acre per season nor apply the last two treatments closer than 14 days apart.
- diflubenzuron See discussion in "Biological insecticides," p. 6. For aerial application, apply when larvae are small (less than 1/2 inch). Apply in sufficient water (1 to 3 gallons per acre) to achieve uniform coverageof foliage. For ground application, apply recommended rate in 9 to 35 gallons of water per acre to achieve uniform coverage. Do not make more than two applications per season. From 3 to 5 days may be required before populations are reduced. Do not rotate crops other than soybeans or cotton until 6 months following last application. Do not apply to lakes, streams, ponds or other bodies of water.
- es-fenvalerate Do not feed or graze livestock on treated plants. Do not exceed 0.2 pound AI per acre per season. When applying in nonvolatile vegetable oils, use a total spray volume of 1 or more quarts.
- fenvalerate Do not exceed 0.8 pound AI per acre per season. When applying in nonvolatile vegetable oils, use a total spray volume of 1 or more quarts.
- methomyl Also labeled for thrips. For aerial application of Lannate[®] LV as a low-volume spray, ensure that equipment is capable of delivering small spray droplets for thorough coverage, and that equipments adjusted to distribute spray uniformly over the spray swath. Apply when wind, temperature and humidity will allow spray to be delivered to the target area. Make sure local regulations do not prohibit low-volume aerial sprays. Apply in a minimum total spray volume of 0.53 gallon per acre. Water or once-refined vegetable oil may be used as the spray carrier. Continue to apply at 5- to 7-day intervals or as needed to maintain control.
- methyl parathion Do not apply more than twice per growing season. Products containing methyl parathion are also registered for use on thrips, (garden) webworms, (two-spotted) spider mites, leafhoppers and silver-spotted skippers.
- parathion Do not apply more than twice per season. Also labeled for webworms, two-spotted spider mites, white grubs and wireworms.
- permethrin Apply by air or ground. Do not apply more than 0.4 pounds AI per acre per season. Apply Pounce[®] 25 WP in a minimum of 1 gallon finished spray per acre by air or 5 gallons with ground equipment. When appling Pounce[®] 3.2EC in nonvolatile vegetable oil, apply in a minimum of 1 quart total volume per acre using equipment calibrated to give adequate coverage. When approving in water by aircraft, 1 quart of oil may be substituted for 1 quart water per gallon of finished spray.

- sulprofos ly in sufficient diluent for complete coverage on a 10- to 14-day interval. Apply high rates for heaviest infestations. For sprinkler irrigation systems, apply specified ge per acre. Follow all directions given under the chemigation section of the label. In areas of heavy rainfall the higher rates and closer spray intervals (10-day minimum interval required) may be needed for adequate control. Do not spray more than 4 pints per acre within one season. Also labeled for bean thrips, potato leafhopper, plant bugs and lygus bugs.
- thiodicarb Apply in a minimum finished spray volume of 2 gallons per acre by air or 5 gallons per acre by ground. Use lower rates for low to moderate populations and maximum protection of beneficials. Refer o product label for special instructions for cutworm applications.
- tralomethrin For aerial applications, use a minimum of 1 gallon of water per acre or one quart of at least once-refined crop oil per acre. For ground applications, use a minimum of 5 gallons of water per acre for thoroughcoverage of the foliage. trichlorfon–Use sufficient water for complete coverage, but not less than 1 gallon per acre. Also labeled for dipterous leafminers, lygus bugs and variegated cutworm.

Additional Insecticide Products Registered For Use On Soybeans (Note: The information below is presented only for completeness of available product information. This listing does not constitute a recommendation for use of these products in Texas soybean production.)

- aldicarb (Temik[®] 15G) Labeled for thrips control and for threecornered alfalfa hopper suppression as an at-plant application by drilling granules 2 to 3 inches below seed line OR 2 to 3 inches to the side of theseed row, 2 to 3 inches deep, at a rate of 5.5 to 11 ounces per 1000 feet of row or 5 to 10 pounds per acre (based on 36-inch row spacing). Granules can be applied in seed furrow if rate does not exceed 5 pounds per acre.
- carbofuran (Furadan[®] 4F) Labeled for grasshopper control as a foliar application using 1/4 to 1/2 pint in 20 or more gallons of water per acre. Do not apply within 21 days of harvest and do not graze or feedfoliar-treated forage to livestock or cut for silage or hay.

chlorpyrifos (Lorsban[®] 15G) - Labeled for the control of cutworms and lesser cornstalk borers as an at-plant or postemergence band application at a rate of 4 to 8 ounces per 1000 linear row feet.

- diazinon D.Z.N[®] Diazinon 50W is labeled for cutworm (surface and subterranean) control as a broadcast application of 4 to 8 pounds. per acre or 1.5 to 3 ounces per 1000 square feet just prior to planting. D.Z.N Diazinon14G is labeled for cutworm control as a broadcast application of 14 to 28 pounds per acre just prior to planting, and for lesser cornstalk borers when applied at a rate of 7 to 14 pounds per acre in a 10-inch band over the row at planting time or as crop emerges. D.Z.N Diazinon AG500 is labeled for cutworms as a broadcast application of 2 to 4 quart. per acre just prior to planting. Applications must be incorporated into the soil following application.
- malathion (Cythion[®] Malathion ULV Concentrate) Labeled for grasshopper and green cloverworm control at a rate of 8 fluid ounces per acre, undiluted. Do not harvest or graze for 7 days following application.
- methoxychlor (Methoxychlor 4L) Labeled for velvetbean caterpillar, blister beetles, garden webworm, leafhopper and fall armyworm at a rate of 1 to 3 quarts per acre, with a pre harvest interval of 7 days.
- permethrin plus methyl parathion (Pounce[®] plus Methyl Parathion 2-5EC) Labeled for control of cabbage looper, corn earworm, soybean looper, velvetbean caterpillar, bean leaf beetle, alfalfa looper and gardenwebworm at 6.4 to 12.8 fluid ounces per acre and for stink bug and threecornered alfalfa hopper at a rate of 12.8 fluid ounces per acre. This product is convenient when a complex of pests occurs that does not respond to the ingredients in this product applied separately. Application may be made with air or ground equipment. Use a minimum of 1 gallon of water per acre with aircraft or 5 gallons of water per acre with ground equipment. Do not make more than two applications per season. Do not apply within 40 days of harvest. Do not feed or graze soybean forage. Do not plant rotational crops within 60 days of last application.
- phorate (Thimet[®] 15G and 20G) Labeled for the early season control of thrips, mites and other insects as an at-plant application at a rate of 12 ounces. (Thimet 15G) and 9.0 ounces (Thimet 20G) per 1000 feet of row.

Conversion table: Pounds	of active ingredients (Ai) per acre to amount formulation per acre. For additional conversions use these formulas: Ib. Al per acre/lb. formulation per gal. = gal. formulation per acre Ib. Al formulation per acre/% Al formulation per acre/100 = lb. formulation per acre Note: 1 gal. = 4 qts. = 8 pts. = 128 fl. oz.
Insecticide and formulation	Pounds of active ingredients (Ai) per acre converted to amount actual product per acre
acephate Orthene [®] 75S	0.25 lb. AI = 0.33 lb./acre; 0.5 lb. AI = 0.67 lb./acre; 0.75 to 1.0 lbs. AI = 1.0 to 1.33 lbs./acre
carbaryl Sevin [®] 80S Sevin [®] 50WP Sevin [®] XLR Plus	0.5 lb. Al. = 0.63 lb./acre; 1.0 lb. Al = 1.25 lbs./acre; 1.5 lbs. Al = 1.87 lbs./acre; 2.0 lbs. Al = 2.5 lbs./acre 0.5 lb. Al. = 1.0 lb./acre; 1.0 lb. Al = 2.0 lbs./acre; 1.5 lbs. Al = 3.0 lbs./acre; 2.0 lbs. Al = 4.0 lbs./acre 0.5 lb. Al. = 0.5 qt./acre; 1.0 lb. Al = 1.0 qt./acre; 1.5 lbs. Al = 1.5 qts./acre; 2.0 lbs. Al = 2.0 qts./acre
chlorpyrifos Lorsban [®] 4E Lorsban [®] 15G	0.25 lb. AI = 0.5 pt./acre; 0.5 lb. AI = 1.0 pt./acre; 0.75 lb. AI = 1.5 pts./acre; 1.0 lb. AI = 2.0 pts./acre 5.7 lbs. AI = 38.0 lbs./acre
diazinon D.Z.N Diazinon [®] 50W D.Z.N Diazinon [®] 14G	2.0 lbs. AI = 4.0 lbs./acre; 4.0 lbs. AI = 8.0 lbs./acre 2.0 lbs. AI = 14.3 lbs./acre; 4.0 lbs. AI = 28.6 lbs./acre
diflubenzuron Dimilin [®] 25W	0.03125 lb. Al = 2.0 oz./acre; 0.0625 lb. Al = 4.0 oz./acre
es-fenvalerate Asana [®] 1.9EC	0.0125-0.025 lb. AI = 0.85-1.7 fl. oz./acre; 0.025-0.05 lb. AI = 1.7-3.4 fl. oz./acre
fenvalerate Pydrin [®] 2.4EC	0.05 lb. AI = 2.67 fl. oz./acre; 0.1 lb. AI = 5.33 fl. oz./acre; 0.2 lb. AI = 10.7 fl. oz./acre
methomyl Lannate [®] L and Nudrin [®] 1.8 Lannate [®] WSP and Nudrin [®] 90 Lannate [®] LV	0.13 to 0.25 lb. AI = 0.58 to 1.2 pt./acre; 0.38 lb. AI = 1.7 pts./acre; 0.5 lb. AI = 2.2 pts./acre; 1.0 lb./acre = 4.4 pts./acre 0.13 to 0.25 lb. AI = 0.14 to 0.28 lb./acre; 0.38 lb. AI = 0.42 lbs./acre; 0.50 lb. AI = 0.56 lb./acre; 1.0 lb. AI = 1.1 lb./acre 0.13 to 0.25 lb. AI = 0.43 to 0.83 pts./acre; 0.38 lb. AI = 1.27 pt./acre; 0.5 lb. AI = 1.67 pts./acre; 1.0 lb. AI = 3.3 pts./acre
methyl parathion Methyl Parathion 4E and MP 4 EC Methyl Parathion 7.5 Penncap-M	0.25 lb. Al = 0.5 pt./acre; 0.38 lb. Al = 0.76 pt./acre; 0.5 lb. Al = 1.0 pt./acre; 1.0 lb. Al = 2.0 pts./acre 0.25 lb. Al = 0.27 pt./acre; 0.38 lb. Al = 0.41 pt./acre; 0.5 lb. Al = 0.53 pt./acre; 1.0 lb. Al = 1.1 pt./acre 0.25 lb. Al = 1.0 pt./acre; 0.5 lb. Al = 2.0 pts./acre; 0.75 lb. Al = 3.0 pts./acre; 1.0 lb. Al = 4.0 pts./acre
parathion Clean Crop Parathion 4-EC Riverside Parathion 8, Clean Crop Parathion 8-F and	0.5 lb. AI = 1.0 pt./acre; 0.8 lb. AI = 1.6 pts./acre
Parathion 8-E	0.5 lb. Al = 8.0 fl. oz./acre; 0.8 lb. Al = 12.8 fl. oz./acre
permethrin Ambush [®] 25W and Pounce [®] 25WP Ambush [®] 25W and Pounce [®] 3.2EC	0.05 lb. Al = 3.2 oz./acre; 0.1 lb. Al = 6.4 oz./acre; 0.2 lb Al = 12.8 oz./acre 0.05 lb. Al = 2.0 fl. oz./acre; 0.1 lb. Al = 4.0 fl. oz./acre; 0.2 lb. Al = 8.0 fl. oz./acre
sulprofos Bolstar [®] 6	0.25 lb. AI = 0.33 pts./acre; 0.5 lb. AI = 0.67 pt./acre; 0.75 lb. AI = 1.0 pt./acre; 1.0 lb. AI = 1.33 pt./acre
thiodicarb Larvin [®] 3.2	0.25-0.4 lb. Al = 10.0-16.0 fl. oz./acre; 0.45-0.75 lb. Al = 18.0-30.0 fl. oz./acre; 0.5-0.75 lb. Al = 20.0-30.0 fl. oz./acre
tralomethrin Scout [®] X-tra™	0.012-0.016 lb. Al = 1.73-2.33 fl. oz./acre; 0.016-0.024 lb. Al = 2.33-3.33 fl. oz./acre
trichlorfon Dylox [®] 80SP	1.0-1.5 lb. AI = 20 to 30 oz./acre

POLICY STATEMENT FOR MAKING CHEMICAL CONTROL SUGGESTIONS

The information and suggestions included in this publication reflect the opinions of Extension and research entomologists based on field tests and use experience. Our management suggestions are a product of research and are believed to be reliable. However, it is impossible to eliminate all risk. Conditions or circumstances which are unforeseen or unexpected may result in less than satisfactory results even when these suggestions are used. The Texas Agricultural Extension Service will not assume responsibility for stills. Fuch risks shall be assumed by the user of this publication.

Suggested pesticides must be registered and labeled for use by the Environmental Protection Agency and the Terms Department of Agriculture. The status of pesticide label clearances is subject to change and may have changed since this publication was printed. County Extension agents and appropriate specialists are advised of changes as they occur.

The USER is always responsible for the effects of pesticide residues on his livestock and ongos, as well as for problems that could arise from drift or movement of the pesticides from his property to that of others. Always read and follow carefully the instructions on the product label.

The information given herein is for educational purposes only. Reference to commercial products or trade names is made with the understanding that no discrimination is intended and no endorsement by the Cooperative Extension Service is implied.







Soybean looper Beet armyworm Banded cucumber beetle







Top to bottom:

Green cloverworm Threecornered alfalfa hopper-nymph Southern green stink bug-nymph







Velvetbean caterpillar Soybean stem borer Southern green stink bug-adult

Educational programs conducted by the Texas Agricultural Extension Service serve people of all ages regardless of socioeconomic level, race, color, sex, religion, handicap, or national origin.

Issued in furtherance of Cooperative Extension Work in Agriculture and Home Economics, Acts of Congress of May 8, 1914, as amended, and June 30, 1914, in cooperation with the United States Department of Agriculture. Zerle L. Carpenter, Director, Texas Agricultural Extension Service, The Texas A&M University System. 3M-8-92, Revised ENT