CAPACITY-PROPORTIONAL UNSTRUCTURED PEER-TO-PEER NETWORKS

A Thesis

by

CHANDAN RAMA REDDY

Submitted to the Office of Graduate Studies of Texas A&M University in partial fulfillment of the requirements for the degree of

MASTER OF SCIENCE

August 2009

Major Subject: Computer Engineering

CAPACITY-PROPORTIONAL UNSTRUCTURED PEER-TO-PEER NETWORKS

A Thesis

by

CHANDAN RAMA REDDY

Submitted to the Office of Graduate Studies of Texas A&M University in partial fulfillment of the requirements for the degree of

MASTER OF SCIENCE

Approved by:

Chair of Committee,	Dmitri Loguinov
Committee Members,	Riccardo Bettati
	A. L. Narasimha Reddy
Head of Department,	Valerie Taylor

August 2009

Major Subject: Computer Engieering

ABSTRACT

Capacity Proportional Unstructured Peer-to-Peer Networks. (August 2009)

Chandan Rama Reddy, B.E., National Institute of Technology Karnataka Chair of Advisory Committee: Dr. Dmitri Loguinov

Existing methods to utilize capacity-heterogeneity in a P2P system either rely on constructing special overlays with capacity-proportional node degree or use topology adaptation to match a node's capacity with that of its neighbors. In existing P2P networks, which are often characterized by diverse node capacities and high churn, these methods may require large node degree or continuous topology adaptation, potentially making them infeasible due to their high overhead. In this thesis, we propose an unstructured P2P system that attempts to address these issues. We first prove that the overall throughput of search queries in a heterogeneous network is maximized if and only if traffic load through each node is proportional to its capacity. Our proposed system achieves this traffic distribution by biasing search walks using the Metropolis-Hastings algorithm, without requiring any special underlying topology. We then define two saturation metrics for measuring the performance of overlay networks: one for quantifying their ability to support random walks and the second for measuring their potential to handle the overhead caused by churn. Using simulations, we finally compare our proposed method with Gia, an existing system which uses topology adaptation, and find that the former performs better under all studied conditions, both saturation metrics, and such end-to-end parameters as query success rate, latency, and query-hits for various file replication schemes.

To my parents

ACKNOWLEDGMENTS

I would like to express my sincere gratitude to Dr. Dmitri Loguinov for being my advisor and guiding me through this thesis. Interacting with him during this research work was a great learning experience and I thank him for making me part of the Internet Research Lab. I am thankful for his regular feedback and constant motivation which helped me complete this thesis. I also thank Dr. A. L. Narasimha Reddy and Dr. Ricardo Bettati for being part of my thesis committee.

I would like to acknowledge the company of all members of the Internet Research Lab and in particular thank Xiaoming Wang and Derek Leonard for their help during my research. I also thank my colleagues in CSG and friends in College Station for keeping me in good spirits.

Last, but not least, I am indebted to my parents for their love and constant support.

TABLE OF CONTENTS

CHAPTER

Ι	INTRODUCTION	1
	1.1 Basics1.2 Overlay Topology1.3 Search Methodology1.4 Replication Strategy1.5 Our Contributions	1 3 3 4 4
II	RELATED WORK	8
	2.1 Complete System	8 9 10
III	OPTIMAL NETWORK	11
	3.1 Basics and Assumptions	11 14 15
IV	DESIGNING CAPACITY-PROPORTIONAL SYSTEM	19
		-0
	 4.1 CPMH Framework	19 20 20 21 23 23
V	 4.1.1 Self Transitions	19 20 20 21 23
V	 4.1.1 Self Transitions	19 20 20 21 23 23
V	4.1.1 Self Transitions	19 20 20 21 23 23 23 25 25 26 28

	6.2 Replication Schemes	32
	6.3 Static Network	34
	6.3.1 Query Success Rate	34
	6.3.2 Query Latency	36
	6.3.3 Query Hits	36
	6.3.4 Message Backlog	39
	6.4 Dynamic Network	39
	6.4.1 Churn Model	41
	6.4.2 Build Saturation Point	42
	6.4.3 End-to-end Metrics	43
	6.5 Incremental Deployment	43
VII	CONCLUSION	47
REFEREN	NCES	48
VITA		52

Page

LIST OF TABLES

TABLE		Page
Ι	Capacity Distribution of Nodes	17
II	Convergence TTL for CPMH Walks	23
III	Search Saturation Point	32
IV	Build Saturation Point	43

LIST OF FIGURES

FIGURE

1	Capacity-proportionality in OPT	18
2	CPMH walks on CSOD topology.	22
3	Architecture of POSIM.	26
4	Event handling mechanism in POSIM	27
5	POSIM's multi-level event scheduler	28
6	Bootstrap mechanism in POSIM	29
7	SSP of OPT-unbiased system	32
8	Effect of file replication on query success rate	33
9	Query success rate	35
10	Query latency.	37
11	Query hits.	38
12	Message backlog	40
13	Evolution of CSOD-CPMH network under churn	41
14	BSP of Gia and CSOD.	42
15	Effect of churn	44
16	CPMH walks on Gnutella.	45

Page

CHAPTER I

INTRODUCTION

Recent measurement study [20] shows that P2P overlay hosts are of varying capacities, where capacity is defined as the number of requests that can be processed in unit time. If a P2P system is not capacity-aware, the low-capacity nodes may be overwhelmed by messages, even when many higher capacity peers in the network are still under-loaded. Therefore node heterogeneity plays an important role while designing an unstructured P2P system. In this thesis, we propose a system for maximizing throughput of a heterogeneous unstructured P2P network by distributing the overlay traffic among the peers proportional to their capacity.

1.1 Basics

There are three key components of an unstructured P2P system – overlay topology, search methodology, and replication strategy. In this thesis, we assume an unstructured P2P network that utilizes random walks (as opposed to flooding [5], [27] or some hybrid methods [16], [28]) for building these constituents of the system. Accordingly, based on their purpose, there are three types of random walks: *build*, *search*, and *replication* respectively. Build walks are used for selecting neighbors in the network. A P2P node, seeking a new neighbor, starts a build walk with $TTL = k_b$ and selects the peer at the end of the walk as its neighbor. The transition probability of these random walks influences the topology of the resulting overlay. Once the graph

The journal model is *IEEE/ACM* Transactions on Networking.

is built, search walks are subsequently used for discovering the desired content. A P2P node, looking for a file, starts a random walk with $TTL = k_s$ and forwards its query to other peers in the network. This query will be successful if the search walk *passes* through a node that shares the required file. To increase query success rate and achieve redundancy, nodes replicate their shared files to other peers. During replication, a node *i* starts a replication walk with $TTL = k_r$ and selects one or more nodes along the walk to hold pointers to all of *i*'s content. After replication, any query for node *i*'s content can also be answered by one of its replicas thereby improving the query success rate of the P2P system.

Node churn, which consists of peer join and leave events, is common in P2P networks. During churn, nodes start build walks to restore their lost neighbors, resulting in extra network traffic. P2P systems should handle churn dynamics without getting backlogged and thereby inhibiting their ability to perform application-specific tasks such as searching and replication. To quantify this overlay characteristic, we define a metric called *Build Saturation Point* (BSP) as the maximum node departure rate r_c for which the average queue length at nodes $E[Q] \leq c$, after a certain fixed time t, for some constant queuing delay c. Networks with higher BSP experience less overhead due to churn.

Nodes in a P2P network provide service to other peers by processing their build, search, and replication requests. The capacity of a node quantifies its willingness to accept requests from other nodes. Thus, we assume that node capacity C_i limits the rate of processing of incoming messages and the number of replicas stored at a node. As random walks generate significant traffic in the network, the maximum rate at which walks can be completed in the overlay can be used to quantify the overlay's capacity. We call this maximum completion rate achieved as the *Search Saturation Point* (SSP) of an overlay network. Networks having higher SSP can support higher query rates.

A well-designed P2P system should possess build, search, and replication components that guarantee close to optimal saturation points and end-to-end parameters such as query success rates. Next, we discuss the challenges involved in designing these three components and then outline our proposed system to address those issues.

1.2 Overlay Topology

Some P2P algorithms for heterogeneous networks rely on creating an overlay topology where the node degree d_i is linearly proportional to its capacity C_i . But in real networks, with diverse node capacities [20], this linear dependence often results in nodes with very large degree. Such high degree may not be feasible in practice due to the high overhead involved in maintaining a large number of neighbor connections.

Another method [3] to support heterogeneous networks is to match a node's capacity with that of its neighbors using *dynamic topology adaptation*, which involves nodes constantly replacing their existing neighbors with better ones. Furthermore, in a P2P network with heavy-tailed lifetimes [26], most of the nodes depart the system quickly, causing an almost constant capacity-mismatch among neighbors. This may trigger continuous adaptation resulting in a low BSP for the overlay.

1.3 Search Methodology

Search walks usually constitute a major portion of random walk traffic in the network. To utilize the heterogeneity of overlay nodes, search load has to be distributed in the network based on node capacity. To achieve this traffic distribution, existing search methodologies rely on special overlay properties. For example, building an overlay with property $d_i = C_i$ and then running unbiased search walks on this topology will result in capacity-proportional search traffic through nodes. But due to churn in P2P networks, it may be difficult to maintain such special overlays, and the resulting deviations from the desired topology will reduce the SSP of these systems.

1.4 Replication Strategy

Replication involves maintaining pointers to files shared by other nodes in the network and responding to queries for any of these replicated files. Therefore, replication service provided by a node can be treated as an additional load on it. Also in a heterogeneous network, higher capacity nodes receive more query walks than the ones with lower capacity. Therefore the replication responsibility should also be shared according to node capacities. Existing schemes like 1-hop replication [3], in which replicas are stored on immediate neighbors, rely on the overlay topology to place higher replication responsibility on high-capacity nodes. As discussed above, the dependence on a special overlay makes it vulnerable to topology changes due to churn.

As there is no well-known correlation between file-popularity and the capacity of nodes sharing the file, 1-hop replication scheme is biased against files shared by low-capacity peers.

1.5 Our Contributions

In this thesis, we first show the conditions for throughput-optimality in a P2P network and also provide a framework for achieving it. This framework is then used for designing our proposed system.

Given the number of nodes n, set of node capacities $\{C_1, C_2, \ldots, C_n\}$, average

degree d and random walk length k > 1, we define a network \mathcal{N} and search algorithm \mathcal{S} to be *throughput-optimal*, if $(\mathcal{N}, \mathcal{S})$ achieves the maximum $SSP = \sum_{i=1}^{n} C_i/k$. We prove that in a heterogeneous network, this optimality can be realized if the stationary probability of random walks visiting a node i is

$$\pi_i = \frac{C_i}{\sum_{j=1}^n C_j}.$$
(1)

Such walks result in capacity-proportional traffic through nodes in the network. One of the observations we make here is that, when all nodes in the network are congested, further increase in the input rate of random walks will decrease the rate of completion of walks, even though the rate at which individual messages being processed remains constant.

We then provide a framework called Capacity-Proportional Metropolis-Hastings (CPMH) for achieving this optimal stationary distribution π . CPMH applies the Metropolis-Hastings algorithm [4], [13], a Markov chain based sampling method, to calculate the transition probability of random walks. CPMH does not impose additional restrictions on the overlay topology to achieve capacity-proportionality. To illustrate this, we apply CPMH on various topologies (such as BA [2] and Gnutella [10]) and show the convergence of random walks to the target stationary distribution given by (1).

Next, we build a heterogeneous P2P system by designing its three components – topology, search and replication. We propose an overlay topology called Capacity Scalable Out Degree (CSOD), in which the out-degree $d_{out}(i)$ of node i is given by

$$d_{out}(i) = 4 + \lfloor 15 \log_{10} C_i \rfloor.$$
⁽²⁾

Observe that in CSOD the out-degree is not linearly-proportional to its capacity and hence it is more scalable, when compared to the overlay topologies presented in [25]. Among the topologies evaluated with CPMH walks, CSOD achieves the fastest convergence to the target π . On this topology, we use CPMH search walks for achieving capacity-proportional query load among nodes in the network. We call our resulting system CSOD-CPMH.

To address the drawbacks of existing replication schemes such as 1-hop replication, we propose a method called CPMH-replication. This scheme uses CPMH walks for replication and places greater replication responsibility on higher capacity nodes, without requiring a special overlay topology.

For evaluating our proposed system we have designed a discrete-event simulator called POSIM. It can be used for analyzing various topology construction methods and file replication techniques. In POSIM, the simulation scenario can be customized using various models for node capacities, node lifetimes, query generation and file popularity. POSIM has a modular architecture which separates the simulation scenario from the P2P system specific components such as neighbor selection and query propagation. This enables easy extensions to POSIM for simulating new overlay networks. POSIM has a multi-level event scheduler which can be optimized for faster simulations, based on the event generation pattern of the simulated system.

Using POSIM, we perform simulation-based evaluation of the proposed CSOD-CPMH system and compare its performance with Gia. Simulations show that CSOD-CPMH has higher SSP = 27.75 walks/s when compared to Gia with SSP = 6.60walks/s. Higher SSP shows the ability of the proposed system to support higher rate of random walk traffic than Gia. CSOD-CPMH also has a higher BSP = 40 nodes/s, which is 100 times that of Gia, quantifying its ability to handle more churn events. CPMH-replication is evaluated by comparing it with 1-hop replication. The proposed replication scheme is found to result in up to 20% higher query success rate.

We finally perform end-to-end evaluation of CPMH-CSOD using query metrics

such as success rate, latency, query-hits and message backlog. CSOD-CPMH system beats Gia in all these measures for various replication schemes. In a static network with CPMH-replication, CSOD-CPMH achieves 15% higher query success rate, with a tenth of query latency, and twice the number of query-hits when compared to Gia. We also evaluate these networks under churn by simulating Poisson node arrivals with Pareto lifetimes and find that CSOD-CPMH gets 20% higher query success rate at half the latency when compared to Gia.

CPMH is shown to achieve the optimal capacity-proportional traffic through nodes, without requiring any special overlay topology. This property enables an incremental deployment of the proposed P2P components on existing networks such as Gnutella.

The rest of the thesis is organized as follows. In Chapter II, we discuss related work. In Chapter III, we establish optimality of capacity-proportional networks and in Chapter IV, we describe the CPMH framework and build a capacity-proportional system using it. In Chapter V, we describe the design of the P2P simulator used in this research. In Chapter VI, we provide simulation results, and in Chapter VII we conclude the thesis.

CHAPTER II

RELATED WORK

Many random walk techniques [1], [7], [8], [17], [23] have been proposed to reduce the overhead of flooding in unstructured P2P systems like Gnutella [10]. These methods have been adapted [3], [25] for utilizing heterogeneity commonly observed [20] in P2P networks. The existing methods rely on special topologies to provide greater responsibility to high-capacity nodes, in an attempt to increase the throughput of the system.

2.1 Complete System

Chawathe *et al.* [3] propose Gia, an unstructured P2P network in which nodes seek suitable neighbors to match their capacity by a process called *dynamic topology adaptation*, which involves replacing existing neighbors with more suitable options based on their capacity and degree. In Gia, the rate of adaptation of nodes is controlled by their *satisfaction level*, which indicates whether their neighbors have enough capacity to handle the arriving traffic. In addition to this, Gia uses a flow-control mechanism to prevent overwhelming of nodes. Routing is performed by deterministically forward-ing queries to the highest-capacity neighbor with enough flow tokens, thus reducing the randomness of query walks. To minimize the effect of churn, Gia also defines complicated neighbor selection rules which make it hard to fine tune and adapt to networks with different capacity distributions.

2.2 Individual Components

Prior work in [15], [25] proposes random walk techniques for designing individual components such as topology and search for a heterogeneous P2P system. However they do not attempt to optimize the system as a whole, which is our focus in this thesis.

Vishnumurthy *et al.* [25] discuss several build and search walk strategies for heterogeneous networks. In these methods, nodes maintain their out-degree $d_{out}(i)$ linearly proportional to their capacity C_i and then bias the build walks to achieve an in-degree $d_{in}(i) = d_{out}(i)$. To achieve this degree distribution, their proposed system Swaplinks uses two kinds of build walks whose transition probabilities, for walking from node *i* to *j*, are given by

$$p(i,j) = \begin{cases} 1/d_{in}(i) & j \in N_{in}(i), \\ 0 & j \notin N_{in}(i), \end{cases}$$
(3)
$$p(i,j) = \begin{cases} 1/d_{out}(i) & j \in N_{out}(i), \\ 0 & j \notin N_{out}(i), \end{cases}$$
(4)

where $N_{in}(i)$ and $N_{out}(i)$ represent set of in- and out-neighbors of the node *i* respectively. Build walks biased by (3) are used when a new node joins the network. And when an existing node replaces one of its lost out- or in-neighbors, the walks are biased by (3) or (4) respectively.

Kwong *et al.* [15] propose a protocol for building heterogeneous P2P networks, where a node joining the network starts random walks to preferably connect to nodes with high capacity per neighbor. In this system, the stationary probability of build walks is given by

$$\pi_i = \frac{C_i/d_i}{\sum_{j=1}^n C_j/d_j},$$

where n is the number of nodes in the network. The transition probability of these walks is calculated using the Metropolis-Hastings algorithm [13].

2.3 Other

Ferreira *et al.* [7] propose a protocol which gives probabilistic guarantees for finding objects in a P2P network. They perform random walks for query and replication of objects and use the Metropolis-Hastings algorithm for uniform sampling of nodes in the network. This method does not specifically address the issue of heterogeneity of nodes in the system.

Additional prior work [6], [22] on P2P networks has also employed the Metropolis-Hastings algorithm for biasing random walks, but they address entirely different problems related to unbiased node and data sampling.

Among all these P2P networks, proposed for heterogeneous nodes, Gia [3] is the only complete system which provides topology construction, search methodology, and replication strategy. Therefore, during evaluation, we compare our proposed CSOD-CPMH with Gia.

CHAPTER III

OPTIMAL NETWORK

In this section, we define an optimal network and provide the stationary distribution of random walks required to realize this optimality.

3.1 Basics and Assumptions

The P2P systems considered in this thesis use random walks for key overlay operations such as topology construction, search, and content replication. As a result, a major part of the overlay traffic is due to random walks, and hence the rate of walks that can be handled by a P2P system can determine its throughput. Therefore we define a network to be *throughput-optimal* if it achieves the maximum rate of completion of random walks.

As shown in [20], P2P networks are capacity-heterogeneous. Here, the capacity C_i of a node *i* is the maximum rate at which it can handle incoming messages. The traffic distribution among nodes in the network, due to random walks, can be controlled by the stationary probability π of these walks. If *T* is the total traffic rate in the network then the average rate of incoming messages at node *i*

$$T_i = \pi_i T, \tag{5}$$

where π_i is the stationary probability for the walks to visit node *i*. Intuitively, to achieve maximum completion of random walks in the network, the traffic distribution among nodes should be proportional to their capacity. In this section, we provide a simple proof for this. Consider a connected, undirected graph G with n nodes. In this network, random walks are started, which jump according to a Markov chain with transition probability matrix P. Walks are started from a node i at rate λ_i and continue for k hops. Let $\Lambda = \sum_{i=1}^{n} \lambda_i$ be the total rate at which walks are started in the network and let Mbe the completion rate of walks. At a node i, if $T_i > C_i$ then messages are added to its input queue which is processed by the node at rate C_i . By its definition, a *throughput-optimal* network achieves maximum $M = \sum_{i=1}^{n} C_i/k$, for a given n and capacity distribution $\{C_i\}$. Theorem 1 finds the optimal π_i to maximize M.

Lemma 1. Assume that random walks are started at each node with rate λ_i and proceed according to a positive irreducible Markov chain with transition matrix P. If k is larger than the mixing time of P, the following holds

$$T_i = \pi_i \sum_{j=1}^n \lambda_j k,\tag{6}$$

where π_i is the unique solution to $\pi = \pi P$.

Theorem 1. Assuming k is sufficiently large, the optimal stationary distribution of random walks is

$$\pi_i = \frac{C_i}{\sum_{j=1}^n C_j}.$$
(7)

Proof. Let T(h) be the arrival traffic rate of hop-h walks in the network, then the rate at which this traffic reaches node i is

$$T_i(h) = \pi_i T(h), \tag{8}$$

where $1 \le h \le k$. The rate at which these walks are handled by node *i* is

$$\mu_i(h) = \begin{cases} T_i(h) & T_i \le C_i, \\ \frac{T_i(h)}{T_i} C_i & T_i \ge C_i. \end{cases}$$

$$\tag{9}$$

Completion rate of walks in the network is the rate at which the last hop messages of walks are handled. Therefore, for random walks with TTL = k, the completion rate

$$M = \sum_{i=1}^{n} \mu_i(k).$$
 (10)

This completion rate is bounded by the rate at which random walks are started in the network (i.e., $M \leq \Lambda$) and by the total capacity of the nodes in the system

$$M \le \frac{\sum_{i=1}^{n} C_i}{k}.$$
(11)

We next show that there exists π_i such that $M = \Lambda = \sum_{i=1}^n C_i/k$. The minimum Λ for achieving maximum M is

$$\Lambda = \frac{\sum_{i=1}^{n} C_i}{k}.$$
(12)

But when Λ is more than the total capacity of the network, nodes get backlogged, and M is reduced when compared to the no-backlog case. Therefore for maximizing M,

$$\Lambda \le \frac{\sum_{i=1}^{n} C_i}{k}.$$
(13)

Consider the stationary distribution $\pi^{\mathbf{o}}$ defined as

$$\pi_i^o = \frac{C_i}{\sum_{j=1}^n C_j}.$$
(14)

For Λ given by (12), the traffic rate at any node *i*

$$T_i = \pi_i^o \Lambda k = \frac{C_i}{\sum_{j=1}^n C_j} \frac{\sum_{i=1}^n C_i}{k} k = C_i.$$

Therefore, none of the nodes in the network is backlogged and the completion

rate of the random walks

$$M = \sum_{i=1}^{n} \mu_i(k) = \sum_{i=1}^{n} \pi_i \Lambda = \frac{\sum_{i=1}^{n} C_i}{k}.$$

Since the maximum M is achieved, the stationary distribution $\pi^{\mathbf{o}}$ is optimal. We next show its uniqueness.

For any other stationary distribution $\pi' \neq \pi^{\mathbf{o}}$, there exist nodes j and m such that $\pi'_j > \pi^o_j$ and $\pi'_m < \pi^o_m$. In this case, j is backlogged and therefore the completion rate at j

$$\mu_j(k) = \frac{T'_i(k)\pi_j}{T'\pi_j}C_j \le \frac{C_j}{k},\tag{15}$$

since $T'(k)/T' \leq 1/k$.

Similarly, for fixed Λ , the completion rate at m

$$\mu_m(k) = \pi'_m T'(k) < \pi^o_m T(k) \le \frac{C_m}{k},$$
(16)

where $T'(k) \leq T(k)$ due to backlog.

Therefore the maximum M is not achieved with π' , making it suboptimal. Hence, M is maximized if and only if (7) holds.

Based on the stationary distribution π achieved by its random walks, a P2P system supports certain maximum walk completion rate M. We next use this property to quantify the capacity of P2P systems in supporting their search walks.

3.2 Search Saturation Point

End-to-end metrics like query success rate depend on various components of a P2P system such as peer topology and replication strategy. Therefore to evaluate an overlay network we need a metric which is independent of the file-replication strategy. For this purpose, we define a new metric, we call *Search Saturation Point* (SSP), to

express the capacity of an overlay topology in supporting its search walks.

Consider an overlay graph G with n nodes having capacity distribution $\{C_i\}$ and an average node degree d. In this network, random walks of length k are started from randomly selected nodes. Let Λ be the rate at which these walks are started and M be the completion rate of the walks. In such a network, as Λ increases, Malso increases till a certain point where the network is saturated. Beyond this point, increase in Λ increases the message backlog at nodes and decreases M. We define the unique maximum rate of completion of random walks M achieved in a given overlay G as its SSP.

$$SSP = \max_{\Lambda} [M]. \tag{17}$$

In a P2P system using search walks, SSP quantifies the overlay's ability to support search traffic. Unlike graph properties such as expansion (λ_2), which characterize its topological properties, SSP is a more direct measure of the overlay's effect on queries which are run over it. During evaluation, we perform simulations to obtain SSP of various P2P networks.

3.3 Centralized Construction

While comparing different overlays using SSP we need a standardized bound to get the measure of the results. For this purpose, we create an optimal network (OPT) which has the maximum SSP for a given capacity distribution $\{C_i\}$. In this section, we outline a centralized construction of OPT using Algorithm 1.

To obtain optimal stationary distribution $\pi^{\mathbf{o}}$, we first construct a network in which $d_i = C_i$. Then running unbiased random walks on this network will result in

$$\pi_i = \frac{d_i}{\sum_{j=1}^n d_j} = \frac{C_i}{\sum_{j=1}^n C_j} = \pi_i^o.$$

Algorithm 1 Create Optimal topology	
1: $\mathbf{C} \leftarrow \text{capacities of } n \text{ nodes.}$	
2: for each node i do	
$3: d_i \leftarrow C[i]$	\triangleright Required degree.
4: $AS \leftarrow C$	\triangleright Available neighbor slots.
5: for each neighbor j of node i do	
$6: \qquad AS[j] \leftarrow 0$	\triangleright Avoid duplicate edges.
7: end for	
8: $AS[i] \leftarrow 0$	\triangleright Avoid self loops.
9: $tas = \sum_{j=1}^{n} AS[j]$	\triangleright Total available slots.
10: while $(d_i > 0 \&\& tas > 0)$ do	
11: $r \leftarrow getRandomNode(\mathbf{AS})$	\triangleright Biased by AS .
12: $addEdge(i,r)$	
13: $AS[r] \leftarrow 0$	\triangleright Update available slots.
14: $tas \leftarrow tas - C[r]$	
15: $C[r] \leftarrow C[r] - 1$	\triangleright Update unsatisfied degree.
16: $C[i] \leftarrow C[i] - 1$	
17: $d_i \leftarrow d_i - 1$	
18: end while	
19: end for	

Algorithm 1, first populates node capacities \mathbf{C} generated from the given distribution $\{C_i\}$. Here, for each node *i*, the goal is to select $d_i = C_i$ neighbors from the

Capacity	Fraction
1	0.65
10	0.3
100	0.049
1000	0.001

 Table I. Capacity Distribution of Nodes

available neighbor slots **AS**. While choosing neighbors of i, self-loops and duplicate edges are prevented by not considering the available slots of i (Line 8) and its existing neighbors (Lines 6, 13). Using this **AS** vector, a random neighbor r is selected in Line 11 with probability

$$p(r) = \frac{AS[r]}{\sum_{j=1}^{n} AS[j]},$$

which ensures that the generated graph is random, and nodes requiring high-degree get sufficient neighbors. This step is continued till no more available slots are left or the required degree d_i is met.

The graphs constructed using Algorithm 1 have $d_i \approx C_i$. For generating graphs with exact degree distributions one can use randomized variations of Havel-Hakimi algorithm [9], [24]. But unlike these methods, which are designed to guarantee connectivity and degree distribution, Algorithm 1 is faster and simpler due to its relaxed constraints. This algorithm can also produce graphs with a degree distribution close to the required distribution, even when the exact target degree-set is infeasible.

Algorithm 1 is applied to construct networks with 10,000 nodes having capacity distribution as shown in Table I, which is obtained by prior measurements [20] of the Gnutella network. The target degree of nodes is twice their capacity, i.e., $d_i = 2C_i$. In these simulations, Algorithm 1 generated connected graphs with the desired set of

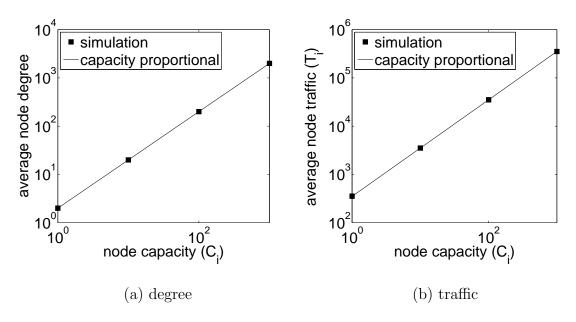


Fig. 1. Capacity-proportionality in OPT.

node degrees $d_i = 2C_i$. In Figure 1(a), observe that $E[d_i] = 2C_i$. Figure 1(b) shows the capacity-proportional traffic achieved by performing unbiased random walks on this OPT network.

CHAPTER IV

DESIGNING CAPACITY-PROPORTIONAL SYSTEM

The previous section shows that in a throughput-optimal network, random walks have capacity-proportional stationary probability given by (7). This section provides a framework for designing these optimal random walks. This framework is then used to build the components of our proposed P2P system.

4.1 CPMH Framework

The stationary distribution π of random walks depends on their transition probability P, and the overlay topology Γ on which they are started. Therefore to achieve a particular π , one can construct overlays with special properties, such as $d_i = C_i$, and run random walks with certain P on these networks. But in a P2P network under churn, maintaining such special overlays is challenging. Therefore it is desirable to design a P which achieves the desired π , without requiring a certain topology. In this direction, we use the Metropolis-Hastings algorithm, a Markov chain based sampling method [4], [13], to find P, which achieves the optimal capacity-proportional π^o . We call this technique *Capacity-Proportional Metropolis-Hastings* (CPMH).

In CPMH, the next transition of a random walk, currently at node i, is found in two steps. First, one of the neighbors j of node i is selected as a candidate-transition based on probability

$$q(i,j) = \begin{cases} C_j / \sum_{x \in N(i)} C_x & j \in N(i), \\ 0 & j \notin N(i), \end{cases}$$
(18)

where N(i) is the set of neighbors of node *i*.

Next, the random walk transitions to the above selected node j with probability $\alpha(i, j)$ or stays at node i with probability $1 - \alpha(i, j)$, where the acceptance probability α is given by

$$\alpha(i,j) = \begin{cases} \min\left(1, \frac{\sum_{x \in N(i)} C_x}{\sum_{x \in N(j)} C_x}\right) & j \in N(i), \\ 0 & j \notin N(i). \end{cases}$$
(19)

4.1.1 Self Transitions

In CPMH, self transition of a walk at node *i* occurs, when a selected candidate transition $(i \rightarrow j)$ is rejected, with probability $1 - \alpha(i, j)$. From (19), observe that the acceptance probability $\alpha(i, j)$ is low for transitions from a high-capacity node *i* to a low-capacity node *j*. Therefore, when a random walk hits a high-capacity node in its path, it is likely to undergo self-transitions and stay there. But in a real network, these self-transitions are just virtual hops and do not count toward network traffic. Hence, the actual length of random walks passing through high-capacity nodes is shorter. If the replication scheme ensures that high-capacity nodes in the network share more resources, then walks passing through these high-capacity nodes may need to visit fewer peers to get the required number of query hits. Therefore the *TTL* of CPMH walks is implicitly adapted based on the capacity of nodes visited.

4.2 Topology Construction

In this section, we describe the overlay topology of our proposed system. In this network, a new node *i* joining the system will start $d_{out}(i)$ build walks for selecting its out-neighbors among existing peers. The desired out-degree $d_{out}(i)$ of node *i* is given

$$d_{out}(i) = a + \lfloor b \log_{10} C_i \rfloor, \tag{20}$$

where a and b are constants. During simulations, we use a = 4 and b = 15 to achieve an average degree equal to that of other networks evaluated in this thesis.

In (20), observe that the out-degree of a node is not linearly proportional to its capacity and therefore it scales well in networks with wide-range of node capacities. Hence we call this topology Capacity Scalable Out-Degree (CSOD).

The build walks used here are unbiased random walks, as in BA [2], which is a network model for constructing graphs with heavy-tailed degree distribution. Instead, if CPMH walks are used for construction, it results in nodes with in-degree linearly proportional to their capacity. Such high degree may not be feasible in practice, due to the overhead involved in maintaining a large set of neighbors. We assume that, in a P2P network, the build traffic is insignificant compared to the volume of search. Therefore the use of unbiased build walks has little effect on the capacityproportionality of traffic through nodes in the network.

Figure 2(a) shows the average node degree in a 10,000 node CSOD network having capacity distribution given by Table I. Figure 2(b) shows the average traffic through nodes in this network, due to CPMH walks of TTL = 1024. Observe that the node degree in the network is scalable with capacity but the traffic through nodes is still capacity-proportional.

4.2.1 CPMH Walk Convergence

CPMH does not require a special topology such as CSOD for achieving capacityproportionality. To illustrate this, we show the convergence of CPMH walks to the optimal stationary distribution $\pi^{\mathbf{o}}$, in topologies such as BA [2] and Gnutella [10],

21

by

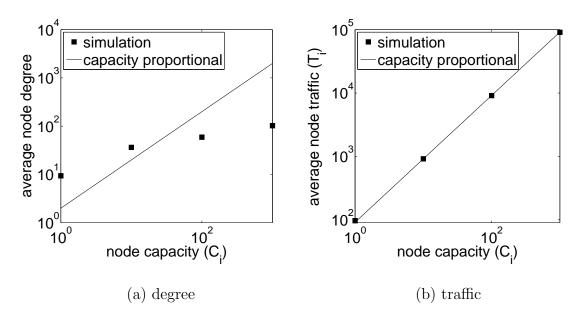


Fig. 2. CPMH walks on CSOD topology.

which do not consider node capacity during construction.

To measure the convergence of random walks, a difference metric, defined in [30], is used. If $\{x_1, x_2, \ldots, x_m\}$ be the set of unique capacities of nodes in the network, then the convergence error of CPMH walks is given by

$$c = \frac{1}{2} \sum_{j=1}^{m} \left| \frac{\sum_{i|C_i = x_j} T_i}{\sum_{i=1}^{n} T_i} - \frac{\sum_{i|C_i = x_j} C_i}{\sum_{i=1}^{n} C_i} \right|.$$
 (21)

On the evaluated topologies, CPMH walks are started at 50 walks/s. The TTL of these walks is varied and the convergence c is calculated after 1000 s of simulation. Using the above metric, we consider walks to be converged when $c \leq 0.01$. Table II shows the minimum TTL required to achieve convergence of CPMH walks on various topologies. Observe that the capacity-aware CSOD topology achieves faster convergence to π° than Gnutella and BA networks.

Topology	\mathbf{TTL}
CSOD	50
Gnutella	620
BA	640

Table II. Convergence TTL for CPMH Walks

4.3 Search Methodology

In our proposed system, CPMH walks are used for propagating search requests. In this network, a node *i*, looking for a file, will start a search walk of $TTL = t_s$. When this walk passes through a node containing the required file, a query-hit message is sent back to *i*. The search walk would continue in the network till its TTL reduces to 0 or the maximum number of query-hits, specified by the query-initiator *i*, are reached. For a query to succeed, it should result in at least one query-hit message. As CPMH walks are used for query propagation, the search load in the proposed system is capacity-proportional.

To indicate the topology, and the type of search walks used, we call the proposed system CSOD-CPMH.

4.4 Replication Strategy

In a P2P network, file replication involves storing replicas of shared files in other nodes. Replication is used to improve the query success rate and reduce the query latency by making the shared files available in the path of search walks. The replication scheme determines the replica node selection criteria followed by a P2P node. Onehop [3], and random-walk replication [7], [21] are the two most common replication schemes used in unstructured P2P networks. To ensure a capacity-proportional distribution of replication load in the network, we propose to use the random-walk replication scheme with CPMH walks and call this strategy CPMH replication (CPMH-rep). In this scheme, to achieve a replication factor r, every node starts a CPMH walk with $TTL = k_r$. This walk first transitions for h_f hops and then starts replicating at every unique node visited, till the required replication factor r is achieved or its TTL reduces to 0. The value of h_f depends on the mixing time of random walks on the network.

Unlike 1-hop replication which requires capacity-proportional degree distribution, CPMH-rep does not depend on any special topology for achieving capacityproportional replication load. Therefore, CPMH-rep ensures the desired replica distribution even in dynamic networks under churn.

Since there is no well-known correlation between file popularity and capacity of nodes sharing a file, 1-hop replication scheme is biased against files shared by lowcapacity nodes. Random-walk replication schemes, such as CPMH-rep, overcome this problem by ensuring equal replication of files shared by all nodes in the network, irrespective of their capacity.

CHAPTER V

SIMULATOR

For evaluating the proposed P2P system and to compare it with existing networks, we have built a simulator called POSIM (P2P Overlay SIMulator). One of the possible problems faced while evaluating an existing system is the difficulty in reproducing its results due to unavailability of the simulator used, or lack of a good description of the simulator and the simulation scenario [18]. We intend to avoid this problem by making POSIM freely available along with necessary documentation [19]. In this section, we briefly describe the features of POSIM and evaluate it using the criteria proposed by Naicken *et al.* in [18].

5.1 Architecture

POSIM can be used to construct and evaluate different overlay topologies. Figure 3 shows the modular architecture of POSIM. It clearly separates the simulation scenario from the neighbor selection and query criteria. The simulation scenario can be defined using the capacity and lifetime distribution of nodes, popularity distribution of shared files and query distribution among peers. There are different modules for customizing these simulation parameters. In our simulations, we use Pareto distribution for node lifetimes and shared file popularity [29], and start queries as a Poisson process. The neighbor selection and query forwarding rules depend on the P2P system that is simulated and can be customized by defining a suitable *Node* module. We have implemented nodes for OPT, CPMH and Gia systems, which can be extended for other networks by selectively overriding event-handlers for *AddNeighbor*,

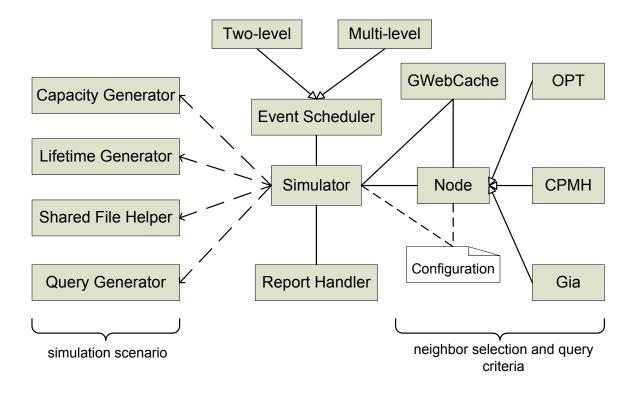


Fig. 3. Architecture of POSIM.

AcceptNeighbor, Query and QueryHit events. This makes it easy to simulate new P2P systems using POSIM.

5.2 Event Handling

POSIM is a discrete-event simulator in which all operations are performed in the event-handlers of various modules. Figure 4 shows a typical event handling cycle. First, *Simulator* gets the current event to be handled from *Event Scheduler* and passes it to the corresponding *Node* for processing. Then *Node* compares its load with its capacity and either handles the event or reschedules it for future processing. New events generated by *Node* during event handling are passed back to *Simulator*. Also, every event handled is passed through *Report Handler* module which is responsible for maintaining simulation statistics and updating the log files. In the end, all new

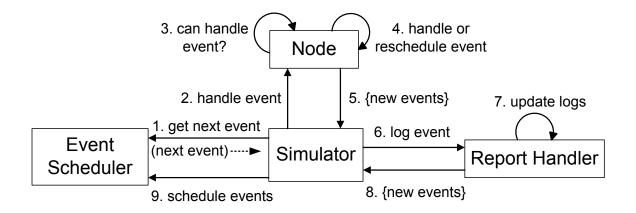


Fig. 4. Event handling mechanism in POSIM.

events generated in this cycle are scheduled by Event Scheduler.

Unlike most of the existing P2P simulators [18], which are written in Java, POSIM is implemented in C++. The core of POSIM is an event scheduler responsible for scheduling millions of events generated by various modules of the simulator. A simple event scheduler can be realized by a min-heap implementation of a priority queue. But while building POSIM, we observed that the scheduler's performance can be improved by separating coarse and fine-grained events using 2-level or multi-level event schedulers. Our 2-level scheduler has 2 min-heaps to store scheduled events. In this scheduler, if the event to be scheduled is within δ time from the previous event, it is inserted into the first heap. If the event is more distant, then it is stored in the second heap. For processing a scheduled event, the earliest event from the two heaps is selected.

Figure 5 shows the data structure of the multi-level scheduler. It consists of n min-heaps, which store scheduled events in successive time intervals of length Δ . If an event to be scheduled does not fall into one of these n time slots, then it is inserted into an unsorted list of future events. When all these heaps become empty, the future events in the next $n\Delta$ time slot are inserted into the n heaps. Use of multiple heaps

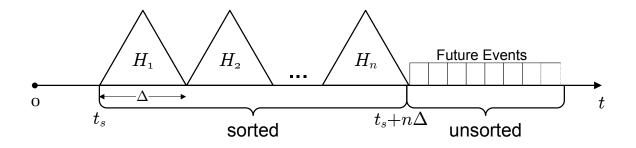


Fig. 5. POSIM's multi-level event scheduler.

reduces the number of elements m in a heap and therefore the insertion time of an element $O(\log m)$ and extraction time of the minimum element $O(\log m)$ are also reduced.

5.3 Bootstrapping

Bootstrapping is a mechanism through which a newly joined node learns about existing peers in the P2P network. GWebCache [12], [14] is a centralized bootstrapping mechanism used by various Gnutella clients. POSIM also simulates the GWebCache system as shown in Figure 6. When a *Node* is initialized, it contacts GWebCache to get the bootstrap nodes for populating its local host-cache. Nodes also frequently update their host-cache by exchanging *ping* and *pong* messages with their neighbors as described in [3]. Entries in GWebCache are refreshed by nodes making the bootstrap requests. In our simulations, we limit the cache size to 1000 entries and perform random cache eviction when it is full.

5.4 Output

Most of the simulation parameters in POSIM can be configured through property files and so it requires little code change to simulate different scenarios. During simulations, one can collect query statistics like success percentage, latency (first

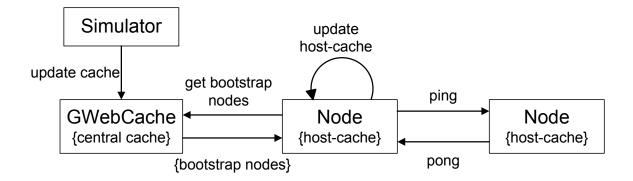


Fig. 6. Bootstrap mechanism in POSIM.

query hit time), and the average number of query hits. In addition to these endto-end metrics, POSIM also supports evaluation of overlay topology using evolution and distribution of node degree, traffic and congestion (message backlog) at nodes, saturation points, and spectral properties (λ_2 of the overlay graph). POSIM also supports visualization of overlay graphs using Graphviz [11] by generating the *.dot* representation.

With these features and its extensible design, POSIM can be used to simulate new P2P systems enabling their direct comparison and critical evaluation of the CSOD-CPMH network proposed in this thesis.

CHAPTER VI

EVALUATION

In P2P systems using random walks for searching content in the network, userperceived metrics like query success rate can be maximized in two stages -1) building an overlay topology that supports high random walk completion rates, and 2) designing a suitable replication scheme that ensures that shared files are present in paths of these random walks, with high probability. On these lines, we follow a two-step evaluation process, where we first compare the topology of various P2P networks in supporting their search walks using SSP and then use end-to-end metrics to measure the performance of these networks for different file replication schemes.

In this section, we perform a simulation-based evaluation of the proposed CSOD-CPMH network and compare it with Gia-biased, OPT-unbiased, and CSOD-biased systems. The naming convention followed here is: {topology}-{search walk}. For example, the Gia-biased system uses the Gia topology, which is evolved by dynamic topology adaptation [3], and capacity-biased search walks whose transition probability is given by

$$p(i,j) = \begin{cases} C_j / \sum_{x \in N(i)} C_x & j \in N(i), \\ 0 & j \notin N(i). \end{cases}$$
(22)

The OPT-unbiased system has the optimal topology constructed using Algorithm 1, and it uses unbiased walks for searching. As this system achieves optimal stationary distribution π° , it is used as an upper bound while comparing various P2P systems. The performance of CSOD-biased is also measured to evaluate the need for CPMH search walks in the proposed CSOD-CPMH system.

Flow-control in P2P systems is an additional mechanism to prevent message backlog at nodes, but its benefits may be independent of the overlay topology and the search strategy used. In this thesis, we focus on evaluating the effect of topology, search and replication mechanisms on the throughput of P2P networks and so we have not implemented flow-control mechanism in any of these systems.

6.1 Topology Evaluation

In this section, we perform simulations to calculate Search Saturation Point (SSP), as defined in Section 3.2, of various overlay topologies.

In these simulations, we use search walks with $k_s = 1024$ on networks with 10,000 nodes having capacity distribution shown in Table I. In our experiments, to find SSP of a network, we perform a binary search by varying the query rate Λ and measuring the corresponding completion rate M. In every simulation, for a given Λ , the network is allowed to stabilize before noting the corresponding M. Here, a network is said to be stabilized if for 3 successive intervals, each of length 100 seconds, the rate of completion of walks is within 5% of the previous completion rate. Figure 7(a) shows this stabilization of M observed in the OPT-unbiased system, and Figure 7(b) plots the SSP. Observe in the figure that the globally unique maximum M is 33.05 walks/s, hence for the OPT-unbiased network SSP = 33.05.

Table III compares SSP of evaluated overlays. Observe that OPT-unbiased has the highest SSP because, as discussed in Section 3.3, it achieves capacity-proportional traffic through its nodes. The proposed CSOD-CPMH has higher SSP than Gia-biased and CSOD-biased. Gia's topology adaptation ensures that high-capacity nodes have higher degree, but it does not achieve perfect capacity-proportionality, resulting in a low SSP. CSOD-biased also has lower SSP when compared to CSOD-CPMH because

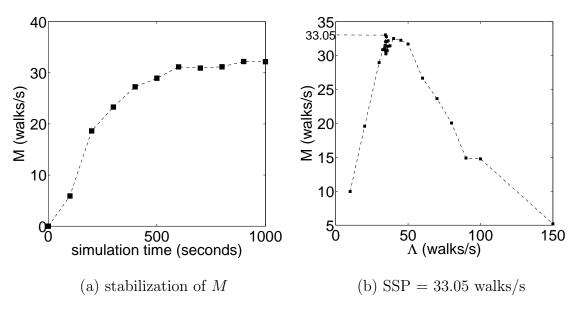


Fig. 7. SSP of OPT-unbiased system.

CSOD-biased uses capacity-biased search walks, which do not result in capacityproportional traffic, unlike the CPMH walks of CSOD-CPMH.

6.2 Replication Schemes

To evaluate the proposed CPMH replication, it is compared with 1-hop and no replication schemes. The replication factor for 1-hop replication scheme $r = E[d_i] = 20$. For achieving this replication factor, during CPMH-rep, a node starts a replication

Name	\mathbf{SSP}
OPT-unbiased	33.05
CSOD-CPMH	27.75
Gia-biased	6.60
CSOD-biased	5.94

Table III. Search Saturation Point

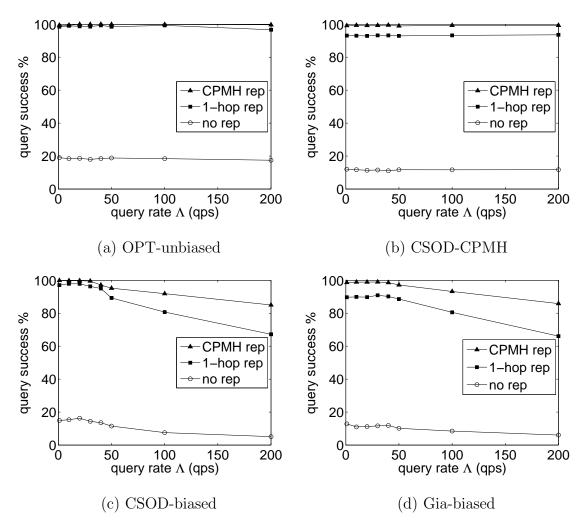


Fig. 8. Effect of file replication on query success rate.

walk with initial forwarding length $h_f = 50$ and TTL $k_r = 200$. The replication load of a node is captured by limiting the number of replicated files at a node by its capacity.

Figure 8 shows the effect of replication on query success rate in various P2P networks. Here, queries are random walks with TTL = 200 and are said to be successful if they result in at least one query-hit before termination. In these simulations, shared files are distributed and queried based on their popularity, which is drawn from a Pareto distribution with shape parameter $\alpha = 3$ and expected popularity E[P] = 0.001. In Figure 8, observe that query success rate improves with replication and also that CPMH-rep is more effective than 1-hop. In the OPT-unbiased network $d_i = 2C_i$, making 1-hop replication capacity-proportional. Therefore in OPTunbiased, 1-hop replication matches the performance of CPMH-rep. However in other topologies such as Gia, CPMH-rep achieves up to 20% increase in query success rate when compared to the 1-hop scheme.

6.3 Static Network

We now use these replication strategies in various networks and compare the resulting systems using end-to-end metrics such as query success rate, latency, query hits, and message backlog.

6.3.1 Query Success Rate

A query is said to be successful if it results in at least one query-hit. Figure 9 compares P2P systems using the query success metric. Observe that OPT-unbiased, which has a centralized construction, achieves the highest query success rate in all three replication scenarios and acts as an upper bound for comparison. The proposed

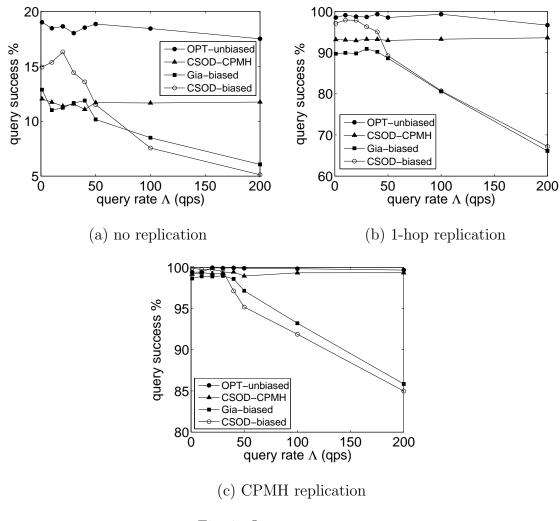


Fig. 9. Query success rate.

CSOD-CPMH achieves close to optimal query success rate under CPMH-replication. Due to the capacity-proportionality realized in CSOD-CPMH, it balances the load in the network and maintains a steady success percentage even at higher query rates. This can be noticed by comparing it with CSOD-biased, which does not employ capacity-proportional CPMH walks. When compared to Gia, CSOD-CPMH is up to 15% and 25% more successful with CPMH-rep and 1-hop replication respectively.

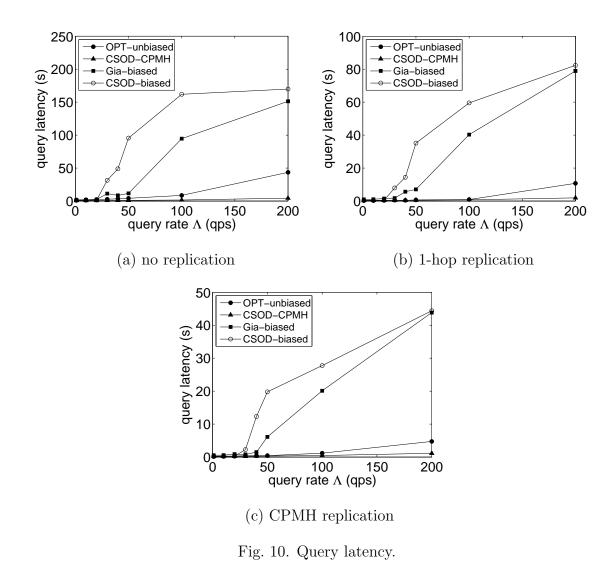
6.3.2 Query Latency

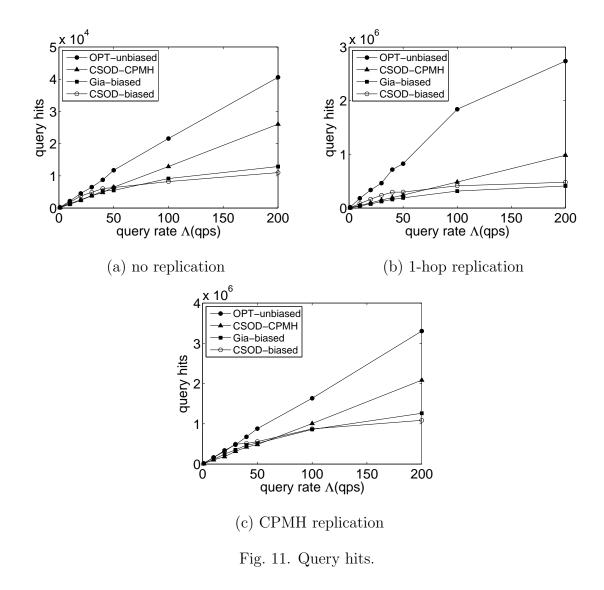
Query latency is the time to get the first result for a query. It shows the responsiveness of the P2P system to the user, with lower latency indicating better responsiveness. In these simulations, we measure the average query latency of all the successful queries at a given Λ . Figure 10 compares different networks using query latency measured in seconds. Observe that CSOD-CPMH has lower query latency than Gia and CSOD-biased networks. With CPMH replication, one can get up to 10 times faster query responses in the CSOD-CPMH network when compared to Gia.

The OPT-unbiased network has higher latency than CSOD-CPMH. This is because OPT-unbiased uses unbiased query walks which may visit low-capacity nodes earlier in their path when compared to CPMH walks. Also, OPT is designed for maximizing query completion rate and is not guaranteed to have minimum query latency.

6.3.3 Query Hits

Total number of query-hits returned for all the queries started in a network can also be used as an end-to-end metric to compare different P2P systems. In these simulations, there is no limit set on the number of query-hits per query. Figure 11 shows the comparison using this metric. In all three schemes, the OPT-unbiased





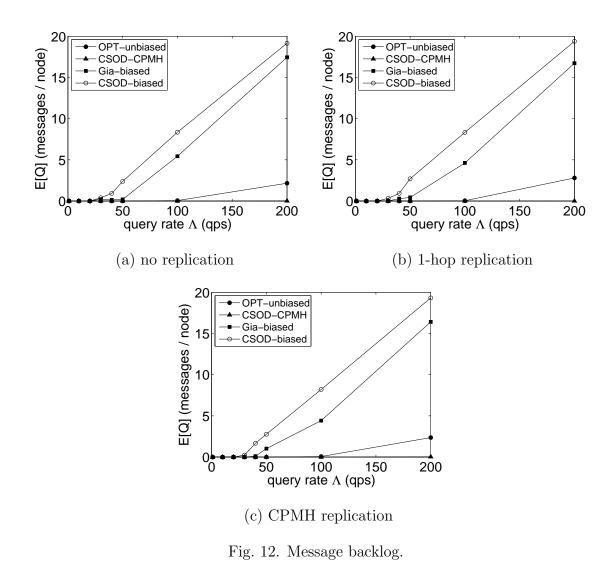
system achieves the highest number of query-hits followed by CSOD-CPMH, which gets up to twice the number of hits compared to Gia-biased. This shows that more files can be discovered in a P2P system if the distribution of files and the query traffic is capacity-proportional.

6.3.4 Message Backlog

In these simulations, we also measure the average number of messages backlogged, i.e., waiting to be processed, at the nodes in the network. A node's capacity limits the number of messages it can process in a second. When a node is overloaded, the incoming messages are added to an input queue of infinite length. For equal query rates, the network topology achieving better capacity-proportional traffic distribution would have less backlog at its nodes. Figure 12 compares the average message backlog for the four networks. Observe that CSOD-CPMH and OPT-unbiased networks, which achieve capacity-proportional traffic distribution, have lower backlog when compared to Gia-biased and CSOD-biased. CSOD-CPMH has a slightly lower backlog than the OPT-unbiased network due to lower total traffic in CSOD-CPMH as a result of self-adjusting search walks, as discussed in Section 4.1.1 of Chapter IV.

6.4 Dynamic Network

Node churn is a common characteristic of existing P2P networks. This involves peers leaving the network and rejoining at a later time. In this section, we first describe the churn model used and then define a metric called Build Saturation Point (BSP) to quantify the overhead incurred by P2P networks due to churn. We finally evaluate the P2P systems under churn, using the end-to-end metrics defined in the previous section.



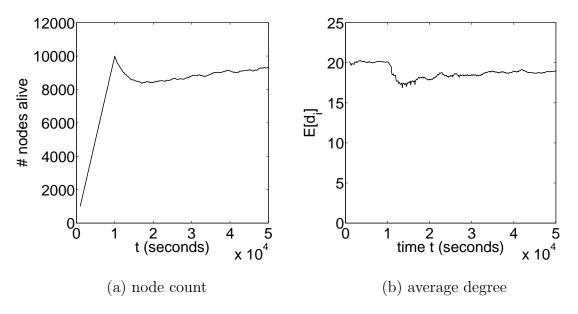


Fig. 13. Evolution of CSOD-CPMH network under churn.

6.4.1 Churn Model

Measurement studies [26] have found that P2P nodes have heavy-tailed lifetimes. To measure the effect of churn on P2P networks, we have simulated nodes with Pareto lifetimes. In our simulations, we initially construct an overlay of 10,000 nodes and then start churn events in this network. During the churn stage, new nodes with Pareto lifetimes arrive as a Poisson process. To keep the expected node count in the network constant, we match the node arrival and departure rates. If E[L] is the mean node lifetime, then the departure rate of a node = 1/E[L] and that of a system with n nodes is $r_c = n/E[L]$.

In these simulations expected node lifetime E[L] = 10,000 seconds with Pareto shape parameter $\alpha = 3$. Therefore in the network with 10,000 nodes, the departure rate of the system (or churn rate) $r_c = 1$ node/s. To match this rate, the node arrival events have an exponential inter-arrival delay X with $E[X] = 1/r_c$. Figure 13 shows the evolution of node degree and system size of a CSOD-CPMH network under this

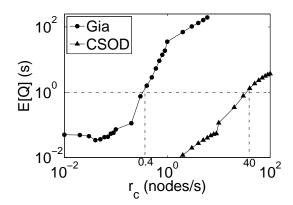


Fig. 14. BSP of Gia and CSOD.

churn model. In the first 10,000 seconds, the initial topology of 10,000 nodes is created and then churn is started as described in the model above.

6.4.2 Build Saturation Point

In a P2P network under churn, the incoming nodes seek new neighbors, and the existing peers in the network may try to replace their departed neighbors. Therefore increase in the churn rate r_c , achieved by decreasing E[L], increases network traffic. And at higher r_c , nodes in the network get backlogged. Let E[Q] be the average queue length at nodes in the network after certain time t. To quantify the capacity of a P2P topology in handling churn, we define a metric called Build Saturation Point (BSP) as the maximum r_c for which $E[Q] \leq c$, after a certain fixed time t, for some constant c. Clearly, higher BSP indicates better ability of a network to handle churn.

In the simulations for calculating BSP, t = 1000 seconds and backlog threshold c = 1 second are used. In Figure 14, observe that BSP of the proposed CSOD topology is 100 times that of Gia. Table IV compares BSP of Gia and CSOD topologies. Higher BSP of CSOD indicates lower build traffic observed in it. Gia nodes are selective while accepting neighbor requests, which may result in nodes with unsatisfied degree. Such

Topology	$\mathbf{BSP} \; (\mathrm{nodes/s})$
Gia	0.4
CSOD	40

Table IV. Build Saturation Point

nodes start more build walks to get sufficient neighbors to maintain their connectivity. This snow-balls into a large build traffic under churn, resulting in a low BSP for Gia.

6.4.3 End-to-end Metrics

In these simulations, we construct 10,000 node networks and then start churn. After 1,000 seconds of churn, we start queries at a rate Λ and run the simulation for 500 seconds. Figure 15 compares these P2P networks under churn, using our end-toend query metrics. Observe that CSOD-CPMH beats Gia-biased in all three metrics achieving 20% higher query success rate at half the latency. CSOD-CPMH has also resulted in significantly higher query hits than Gia-biased. This shows the ability of the proposed CSOD network in handling churn without performing topology adaptation as in Gia. Also Figure 15(d) shows the very high overhead incurred by Gia, even at low query rates, due to its dynamic topology adaptation.

6.5 Incremental Deployment

In this section, we evaluate the effect of deploying CPMH query walks on existing Gnutella network. Figure 16 compares the performance of Gnutella-CPMH with Gia-biased. Observe that, at higher query rates, CPMH walks on Gnutella network would result in higher performance than Gia-biased. Gnutella-CPMH has slightly higher query success rate and query hits, but it has 50% lower latency and a third of

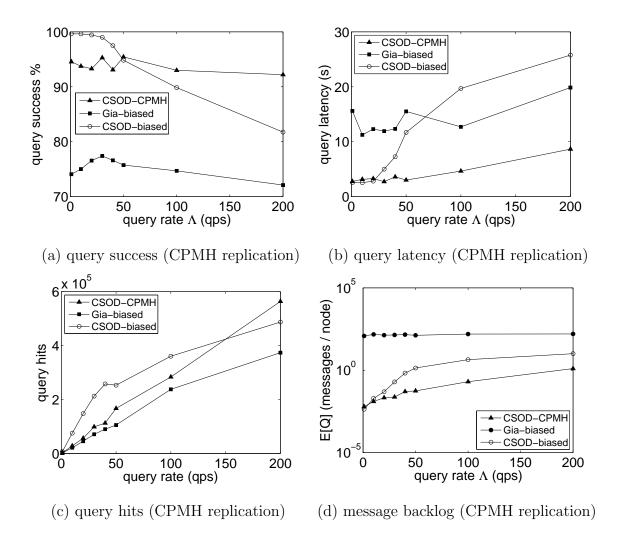


Fig. 15. Effect of churn.

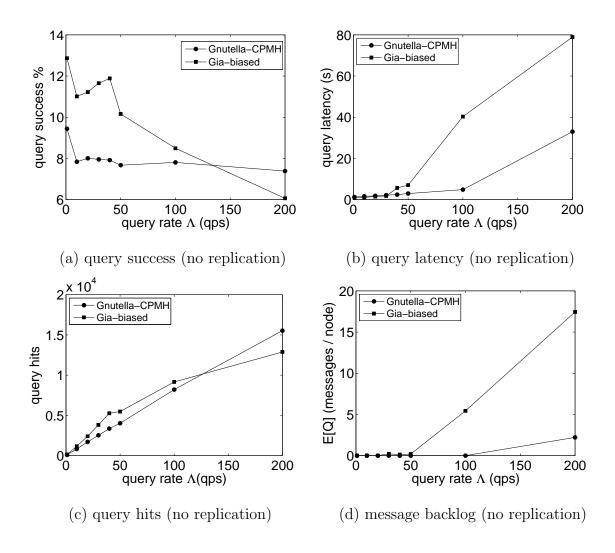


Fig. 16. CPMH walks on Gnutella.

46

message backlog when compared to Gia-biased. These results show the advantage in incremental deployment of CPMH query walks on the existing Gnutella network.

CHAPTER VII

CONCLUSION

This thesis has proved the optimality of capacity-proportional networks in supporting heterogeneity in P2P systems. We provide a framework called CPMH, for achieving the desired capacity-proportionality without requiring construction of a special overlay topology. Using this framework we propose CSOD-CPMH, an unstructured P2P system for heterogeneous nodes. We have built POSIM, a discrete-event simulator for overlay networks and have used it for evaluating our proposed system. We define two saturation metrics for quantifying the topological characteristics of a P2P system in supporting random walks and to measure its ability to handle the overhead due to churn. The simulations have shown that CSOD-CPMH has higher saturation points and performs better than Gia in terms of end-to-end metrics such as query success rate for different replication schemes.

As a future work, we consider implementing a CPMH client and study the issues involved in random walk techniques in real networks.

REFERENCES

- L. A. Adamic, R. M. Lukose, A. R. Puniyani, and B. A. Huberman, "Search in power-law networks," *Physical Review E*, vol. 64, pp. 46135–46143, Sep. 2001.
- [2] A.-L. Barabasi and R. Albert, "Emergence of scaling in random networks," Science, vol. 286, no. 5439, pp. 509–512, Oct. 1999.
- [3] Y. Chawathe, S. Ratnasamy, L. Breslau, N. Lanham, and S. Shenker, "Making Gnutella-like P2P systems scalable," in *Proc. ACM SIGCOMM*, Aug. 2003, pp. 407–418.
- [4] S. Chib and E. Greenberg, "Understanding the Metropolis-Hastings algorithm," *The American Statistician*, vol. 49, no. 4, pp. 327–335, Nov. 1995.
- [5] V. Cholvi, P. Felber, and E. Biersack, "Efficient search in unstructured peer-topeer networks," *Euro. Trans. on Telecommun.*, vol. 15, no. 6, pp. 535–548, Nov. 2004.
- [6] S. Datta and H. Kargupta, "Uniform data sampling from a peer-to-peer network," in *Proc. IEEE ICDCS*, Jun. 2007, p. 50.
- [7] R. A. Ferreira, M. K. Ramanathan, A. Awan, A. Grama, and S. Jagannathan, "Search with probabilistic guarantees in unstructured peer-to-peer networks," in *Proc. IEEE P2P*, Aug. 2005, pp. 165–172.
- [8] C. Gkantsidis, M. Mihail, and A. Saberi, "Random walks in peer-to-peer networks," in *Proc. IEEE INFOCOM*, Mar. 2004, pp. 120–130.

- [9] C. Gkantsidis, M. Mihail, and E. Zegura, "The Markov chain simulation method for generating connected power law random graphs," in *Proc. ALENEX*, Jan. 2003.
- [10] Gnutella. [Online]. Available: http://www.gnutella.com, May 2009.
- [11] Graphviz. [Online]. Available: http://www.graphviz.org, May 2009.
- [12] GWebCache. [Online]. Available: http://www.gnucleus.com/gwebcache, May 2009.
- [13] W. K. Hastings, "Monte Carlo sampling methods using Markov chains and their applications," *Biometrika*, vol. 57, no. 1, pp. 97–109, Apr. 1970.
- [14] P. Karbhari, M. H. Ammar, A. Dhamdhere, H. Raj, G. F. Riley, and E. W. Zegura, "Bootstrapping in Gnutella: A measurement study," in *Proc. PAM*, Apr. 2004, pp. 22–32.
- [15] K.-W. Kwong and H. K. Tsang, "Building heterogeneous peer-to-peer networks: Protocol and analysis," *IEEE/ACM Trans. Networking*, vol. 16, no. 2, pp. 281–292, Apr. 2008.
- [16] B. T. Loo, R. Huebsch, and J. M. Hellerstein, "The case for a hybrid P2P search infrastructure," in *Proc. IPTPS*, Feb. 2004.
- [17] Q. Lv, P. Cao, E. Cohen, K. Li, and S. Shenker, "Search and replication in unstructured peer-to-peer networks," in *Proc. International Conference on Supercomputing*, Jun. 2002, pp. 84–95.
- [18] S. Naicken, B. Livingston, A. Basu, S. Rodhetbhai, I. Wakeman, and D. Chalmers, "The state of peer-to-peer simulators and simulations," ACM SIG-COMM Comp. Comm. Rev., vol. 37, no. 2, pp. 95–98, Apr. 2007.

- [19] POSIM. [Online]. Available: http://posim.sourceforge.net, May 2009.
- [20] S. Saroiu, P. K. Gummadi, and S. D. Gribble, "Analyzing the characteristics of Napster and Gnutella hosts," *Multimedia Systems*, vol. 9, pp. 170–184, Aug. 2003.
- [21] N. Sarshar, P. O. Boykin, and V. P. Roychowdhury, "Percolation search in power law networks: Making unstructured peer-to-peer networks scalable," in *Proc. IEEE P2P*, Aug. 2004, pp. 2–9.
- [22] D. Stutzbach, R. Rejaie, N. Duffield, S. Sen, and W. Willinger, "On unbiased sampling for unstructured peer-to-peer networks," in *Proc. ACM IMC*, Apr. 2006, pp. 27–40.
- [23] W. W. Terpstra, J. Kangasharju, C. Leng, and A. P. Buchmann, "Bubblestorm: Resilient, probabilistic, and exhaustive peer-to-peer search," in *Proc. ACM SIG-COMM*, Aug. 2007, pp. 49–60.
- [24] F. Viger and M. Latapy, "Efficient and simple generation of random simple connected graphs with prescribed degree sequence," in *Proc. COCOON*, Aug. 2005, pp. 440–449.
- [25] V. Vishnumurthy and P. Francis, "On heterogeneous overlay construction and random node selection in unstructured P2P networks," in *Proc. IEEE INFO-COM*, Apr. 2006, pp. 1–12.
- [26] X. Wang, Z. Yao, and D. Loguinov, "Residual-based measurement of peer and link lifetimes in Gnutella networks," in *Proc. IEEE INFOCOM*, May 2007, pp. 391–399.

- [27] B. Yang and H. Garcia-Molina, "Improving search in peer-to-peer networks," in Proc. IEEE ICDCS, Nov. 2002, pp. 5–14.
- [28] M. Zaharia and S. Keshav, "Gossip-based search selection in hybrid peer-to-peer networks," in *Proc. IPTPS*, Feb. 2006.
- [29] S. Zhao, D. Stutzbach, and R. Rejaie, "Characterizing files in the modern Gnutella network: A measurement study," in *Proc. MMCN*, Jan. 2006.
- [30] M. Zhong, K. Shen, and J. Seiferas, "The convergence-guaranteed random walk and its applications in peer-to-peer networks," *IEEE Transactions on Computers*, vol. 57, no. 5, pp. 619–633, May 2008.

VITA

Chandan Rama Reddy received his Bachelor of Engineering (B.E.) in computer engineering from the National Institute of Technology Karnataka in Surathkal, India, in May 2005. He then worked for two years at Trilogy India in Bangalore, India. He began pursuing his Master of Science (M.S.) in computer engineering at Texas A&M University in August 2007 and graduated in August 2009.

His research interests include creating tools for building large-scale systems and the study of evolution of networks. He may be contacted at:

Chandan Rama Reddy 14/39, 47th 'A' Cross 8th Block Jayanagar Bangalore - 560082 Karnataka, India.

The typist for this thesis was Chandan Rama Reddy.