

## - PUMP PIPING SYSTEM CASE STUDY -

## **INSUFFICIENT DAMPENERS**

Eugene "Buddy" Broerman Senior Research Engineer Southwest Research Institute

Sarah Simons Scientist Southwest Research Institute


## Agenda

Introduce System and Problem

#### Steps Used to Solve Problem

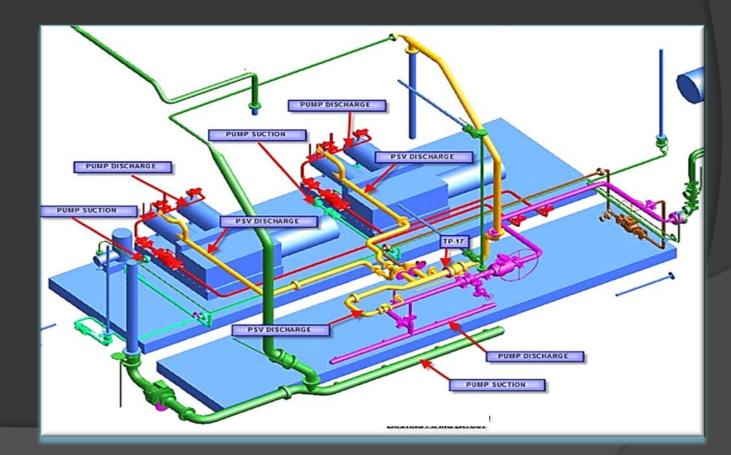
## Summary and Lesson Learned

## Two-Plunger Existing Methanol Units A & B




## Problem: Piping Failures and High Vibrations

- Duplex methanol pump discharge piping system
- Small piping connections experiencing <u>failures</u>
- <u>High vibrations</u> even with dampeners installed

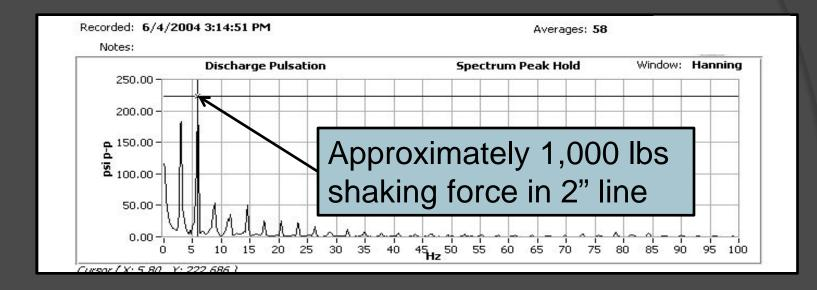


## Methanol Piping Recycle Line Failures



Failure on different methanol pump operating in parallel
Location and type typical of failures of subject duplex pump

## Field Data: Unit B Discharge Pulsation



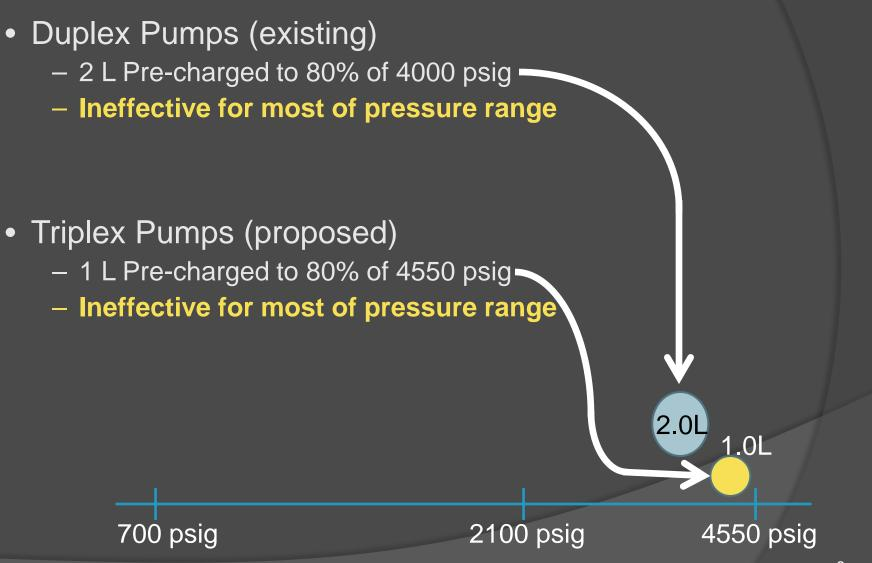
- Unclear if dampener is correctly pre-charged
- High 1x = possible valve leakage
- Unclear operating conditions

#### Pump System Description

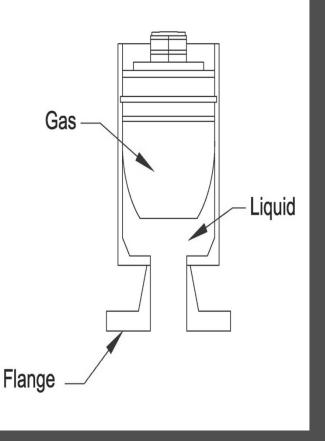
Existing Duplex Pumps	Future Triplex Pumps
1.65" bore (4.19 cm)	1.75" bore (4.45 cm)
4.72" stroke (12.0 cm)	2.95" stroke (7.50 cm)
170 rpm	140 rpm
10.27 gpm (2.33 m³/hr)	11 gpm (3.0 m³/hr)

36 psia (2.48 bara) suction pressure 700-4550 psig (48-314 barg) discharge pressure

### **Existing & Proposed Dampeners**



## General Comments: Gas-Liquid Dampeners



- Pre charge gas filled bladder to fixed percentage of line pressure
- Pre-charged gas creates relatively large effective liquid volume to absorb pulsations
- Gas volume acts as spring compressing and expanding with line pressure changes

## Dampener Pre-Charge vs. Line Pressure

#### • If pre-charge pressure $\geq$ line pressure

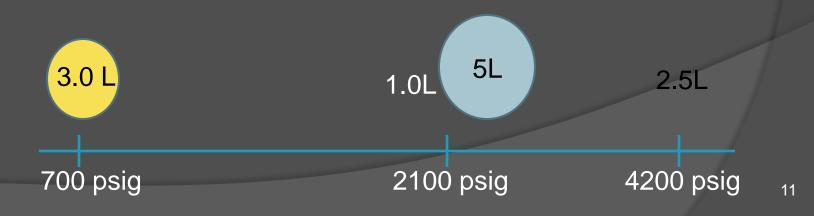
- Gas volume of a dampener is largest
- However, not effective because not opened/active

• When pre-charge pressure < line pressure

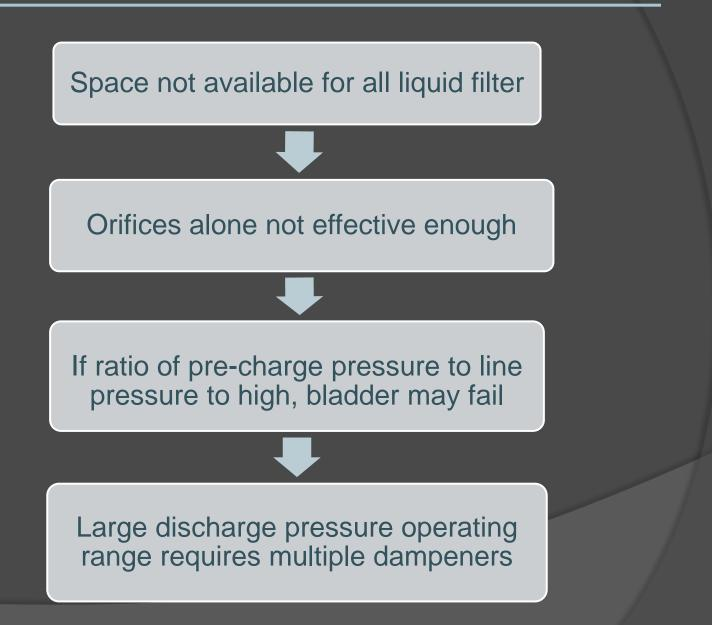
- Pressure compresses bladder in dampener
- Gas volume, and therefore effective volume, is decreased
- Decrease of volume is directly proportion to increase in line pressure --- per ideal gas law

### Dampener Size as Line Pressure Increases

- Operating dampener over large pressure range
  - Larger volume needed for low pressure because
  - Decreased gas volume at high pressure
- Examples:
  - 3.0 L gas volume at 700 psig becomes 1.0 L gas when line pressure reaches 2100 psig
  - 5.0 L gas volume at 2100 psig becomes 2.5 L gas when line doubles (4200 psig)

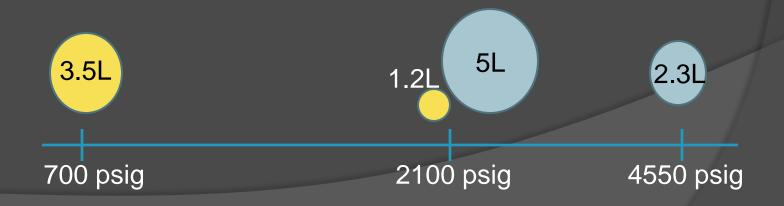


## **Reasoning Leading to Solution**

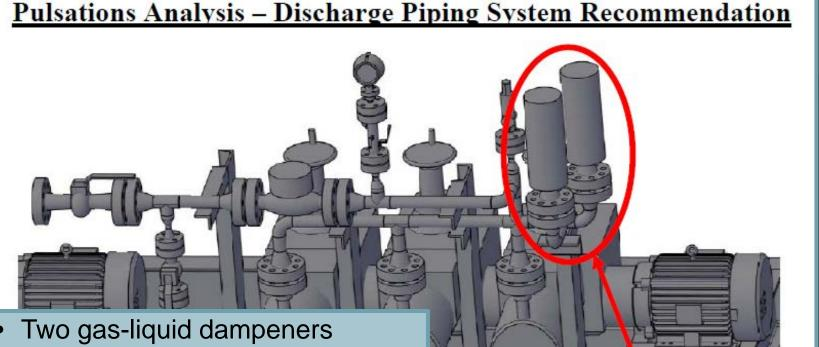


## Solution

- Due to wide pressure range for this application, <u>two</u> dampeners recommended
  - One pre-charged to 80% of low operating pressure (then it closes off, or is protected to prevent bladder failure)
  - Other pre-charged to 80% of medium line pressure so it operates over higher pressure range



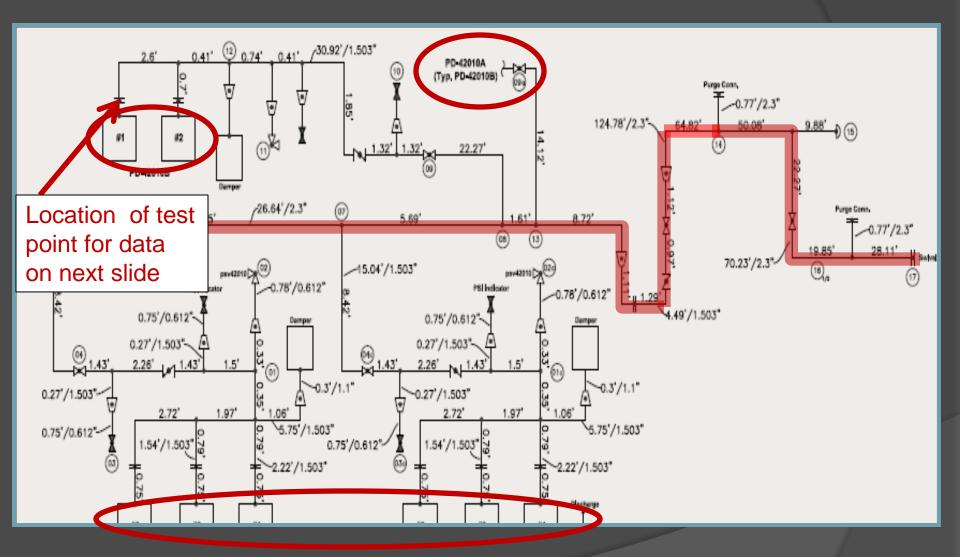
## **Two Dampener Installation**



- Two gas-liquid dampeners recommended for discharge system
- Dampeners recommended for <u>each</u> pump

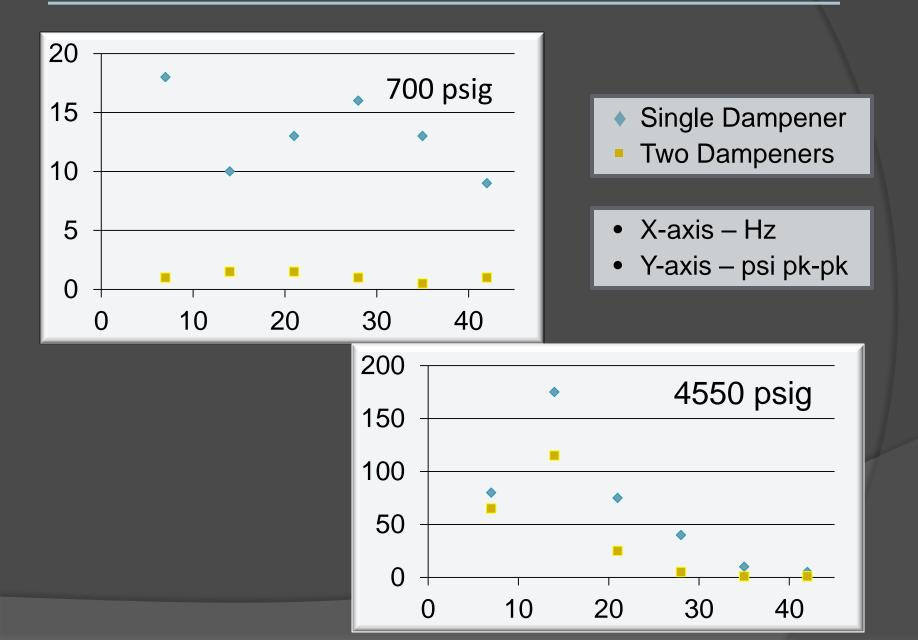
Recommended dampeners located near pump plunger manifold

## Pump Discharge Piping System



1-D Pulsation Model Schematic Developed

#### Pulsation Reduction Data: New Triplex



- Only 1 dampener not sufficient for existing or new pumps
- Install 2 or more dampeners for system with large pressure range
  - 1 for lower end of pressure range
  - 1 for upper end of pressure range

# **QUESTIONS OR COMMENTS?**